

TOPICS

Wildfire Deployments


2024 Response Snapshot

Emergency Medical Services

2024 Local Option Levy

Recruitment

Bond & Capital Projects



Wildfire Deployments





Wilsonville

3,177 Incidents Year to Date Incident Snapshot through 4Q | 01/01/2024 - 12/31/2024

City of Wilsonville

Number of Incidents

Incident counts within city boundary

263

Total Incidents 3,177

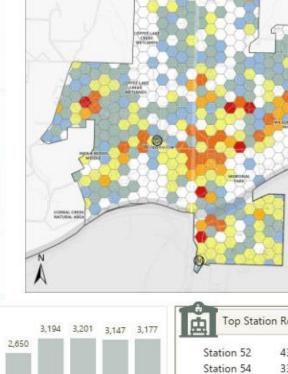
Tualatin Valley Fire & Rescue

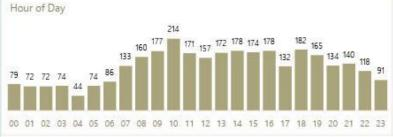
EMS	FIRE	HAZARD	SERVICE	GOOD INTENT	FALSE ALARM	NATURAL CONDITION	OTHER
*	A	₩	M		0	Y	000
			Dispato	hed As	- A	,	
2,558	272	23	321	0	0	0	3
80.5%	8.6%	0.7%	10.1%	0.0%	0.0%	0.0%	0.1%
			Situatio	n Found	**		
2,382	50	44	150	323	228	0	0
75.0%	1.6%	1.4%	4.7%	10.2%	7.2%	0.0%	0.0%
		177.000	- 1000-000	o-Categories			
AI				N.		24	

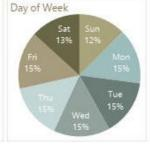
	1		A	4	*	A*A	
Structure Fires	Cooking Fires	Vehicle Fires	Vegetation Fires	Other Fires	Critical Patients*	MVC with Injury	MVC Unknown Injury
7	2	11	18	12	619	79	73
Structure	Fire Types				Critical Patients:	cardiac arrest, che	est pain, stroke,

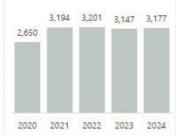
Residential Commercial seizure, breathing problem, drowning, respiratory distress, respiratory arrest, or trauma system entry.

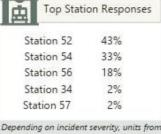
*MVC"=motor vehicle crash.












multiple stations may respond to a single incident.

Data Filters: no test, information, interfacility transports, or mobile health care incidents.

Incident data gathered geospatially based on city boundary.


Emergency Medical Services



Advanced Practice
Community Paramedic



Advanced Resource Medic & Dispatch Health



Nurse Navigation

Local
Option
Levy
Update



Recruitment






Bond & Capital Projects



STATION 35



STATION 20 & 22



TRAINING CENTER







2024 YEAR IN REVIEW VIDEO