Watertown Fire Department

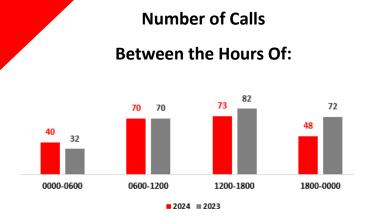
May 2024

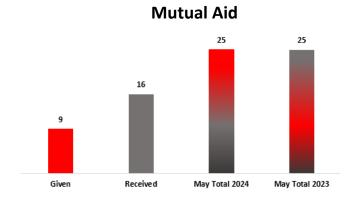


Duty, Pride, Service

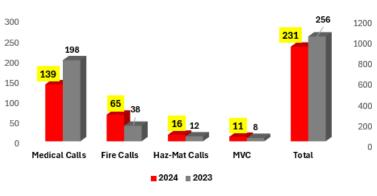
Operational Statistics



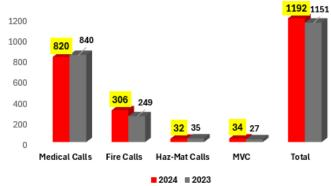




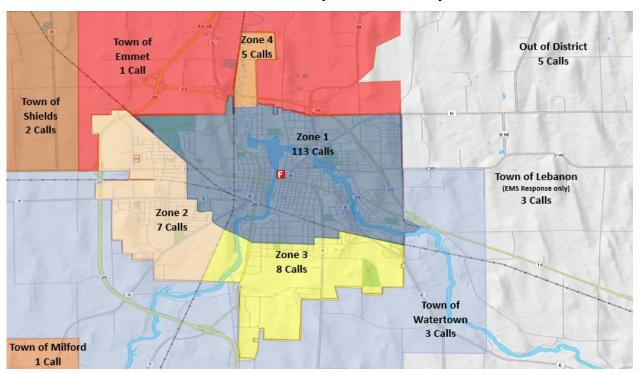
May Calls



Year to Date Calls



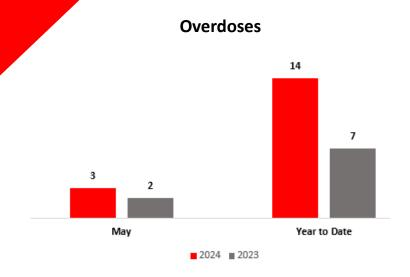
of calls per zone in May



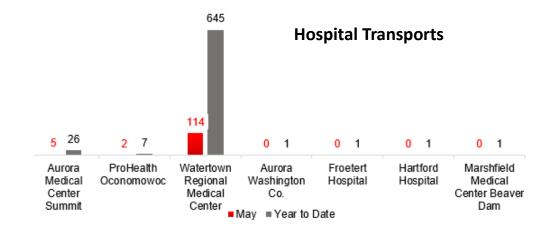


Operational Statistics





Simultaneous Calls						
2024		2023				
2nd out calls	39	2nd out calls	41			
3rd out calls	7	3rd out calls	4			
4th+ out calls	1	4th+ out calls	0			
TOTAL	47	TOTAL	45			
20% Multiple Calls		18% Multiple Calls				



May Fire Saved vs. Loss							
	2023			2024			
Saved	Loss	Total Value	Saved	Loss	Total Value		
\$1,117,750	\$1,750	\$1,119,500	\$0	\$20,000	\$20,000		
YTD Fire Saved vs. Loss							
	2023			2024			
Saved	Loss	Total Value	Saved	Loss	Total Value		
\$1,662,900	\$19,400	\$1,682,300	\$815,750	\$130,250	\$945,000		



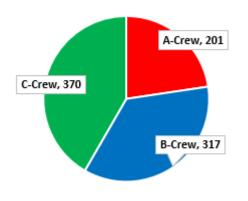
Department Training



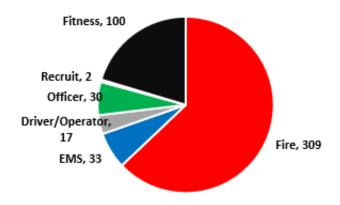
For the month of May department members trained on the following:

Engine Company	Truck Company	Rescue Company	EMS Training
Reverse & 2 1/2 Speedlay Deployments	Elevated Streams	FAST Board	Ventilation
	Ground Ladders	Ladder Victim	Capnography
ProActive MPO		Removals	

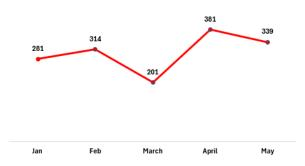
Crew Training Hours



Total Training Hours by Topic



Station/Work Maintenance



This is any type of work done to keep up the station and apparatus.

The crews doing ladder training





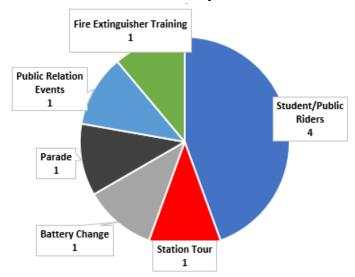
Incidents & Public Relations



Code Enforcement

Pre-plans, 7 Violations, 2 Reinspections, 0

Community Outreach



May Incidents

- ⇒ 5/12-Apple Rd, Watertown-Structure Fire
- ⇒ 5/22-American Way, Lake Mills -Structure Fire
- ⇒ 8 animal rescues
- ⇒ 28 Lift Assists



The Fire Department hosted a Brown Bag Lunch learning session for other city departments. It included an informational session and tour of the FD.

WMRC treated the crews to lunch for EMS week.



Fire Station Progress





