



Walton County, GA
The Grove, a Walton County Parks &
Recreation Facility

Attn: John Ward, County Manager
Jeff Prine, Capital Project Manager –
Ascension Program Management

## Change Proposal #29 – Sewer MH-M1 PVC to DIP Material Change

The change proposal below is for material change of roughly 200 LF of 6" PVC pipe to 200 LF of 6" Ductile Iron pipe at Building J's sewer line. In the original Civil drawing bid set "Addendum #3" dated 04.21.23, Sheet C5.27 shows the sewer profile for Building J originally included 200 LF of 6" PVC pipe at MH-M1. This was later revised to 6" Ductile Iron pipe in the "Corrected Conformed Civil Set" dated 08.08.24. While these revisions were incorporated into the latest drawing updates, they were not clouded or explicitly noted. Supporting documentation is provided below. Additionally, included in the change proposal is the credit of the 200 LF of 6" PVC pipe.

Description	Qty	Unit	Unit Price	Total
Building J Sewer MH-M1 – Material	1	LS	\$13,928.19	\$13,928.19
6" PVC Material Credit	1	LS	(\$1,583.38)	(\$1,583.38)
Total Material Cost	1	LS		\$12,344.81
Payment & Performance Bond	0.597	%	\$73.70	\$73.70
General Liability Insurance	0.811%	%	\$100.12	\$100.12
Builders Risk Insurance	0.174%	%	\$21.48	\$21.48
RY Overhead and Profit	10	%	\$1,234.48	\$1,234.48
TOTAL				\$13,774.59

If you have any questions or require any additional information, please do not hesitate to contact us at (470) 725-0022 or via email at <a href="mailto:iarnold@reevesyoung.com">iarnold@reevesyoung.com</a>

Sincerely, Reeves Young, LLC

Isaiah Arnold

Project Manager

doubt and

45 Peachtree Industrial Blvd, Suite 200 Sugar Hill, GA 30518 770.271.1159 reevesyoung.com

**Approval** 

Lose Design (Architect of Record)

Signature: Date: 2/20/2025

Ascension PM (Capital Project Manager) Signature: Thomas J. Prine Date: 02.20.2025

Walton County Signature: \_\_\_\_\_ Date: \_\_\_\_\_

Reeves Young Signature: Obolly Com Date: 02/19/25



Bid Due Date	Bid ID	Job Name
2/19/2025	BID22301	The Grove Walnut Grove

Quoting Branch	Customer	Job Information
STAline Waterworks - ATN-GA	REEVES YOUNG, LLC	The Grove Walnut Grove
330 Horace Head Rd	45 Peachtree Ind Blvd	1085 HWY 81
Jefferson GA 30549	Buford GA 30518	LOGANVILLE GA 30052

	Line	Quantity	иом	Item	Unit Price	Total Price
Г	1	196	FT	6" SDR26 HW SEWER PVC PIPE	-7.55	-1,479.80

**Subtotal** -\$1,479.80

**Tax** -\$103.58

**Total** -\$1,583.38



**CSR: Alan Hibbard** 

Bid Printed: Feb 19, 2025 1:49:18 PM

SLS: Alan Hibbard



Bid Due Date	Bid ID	Job Name
2/11/2025	BID21282	The Grove Walnut Grove

Quoting Branch	Customer	Job Information
STAline Waterworks - ATN-GA	REEVES YOUNG, LLC	The Grove Walnut Grove
330 Horace Head Rd	45 Peachtree Ind Blvd	1085 HWY 81
Jefferson GA 30549	Buford GA 30518	LOGANVILLE GA 30052

Line	Quantity	UOM	Item	Unit Price	Total Price
1			SANITARY SEWER CHANGE ORDER		
2	200	/ FT	6" TJ DUCTILE IRON PIPE CL350 P401	55.25	11,050.00
3	2	EA	GALLON PIPE LUBE	25.00	50.00
4	1	EA	6" MJ WYE C153 P401	792.00	792.00
5	1	EA	6" MJ 90 C153 P401	495.00	495.00
6	14	EA	6" MJ REGULAR ACCESSORY SET	45.00	630.00

 Subtotal
 \$13,017.00

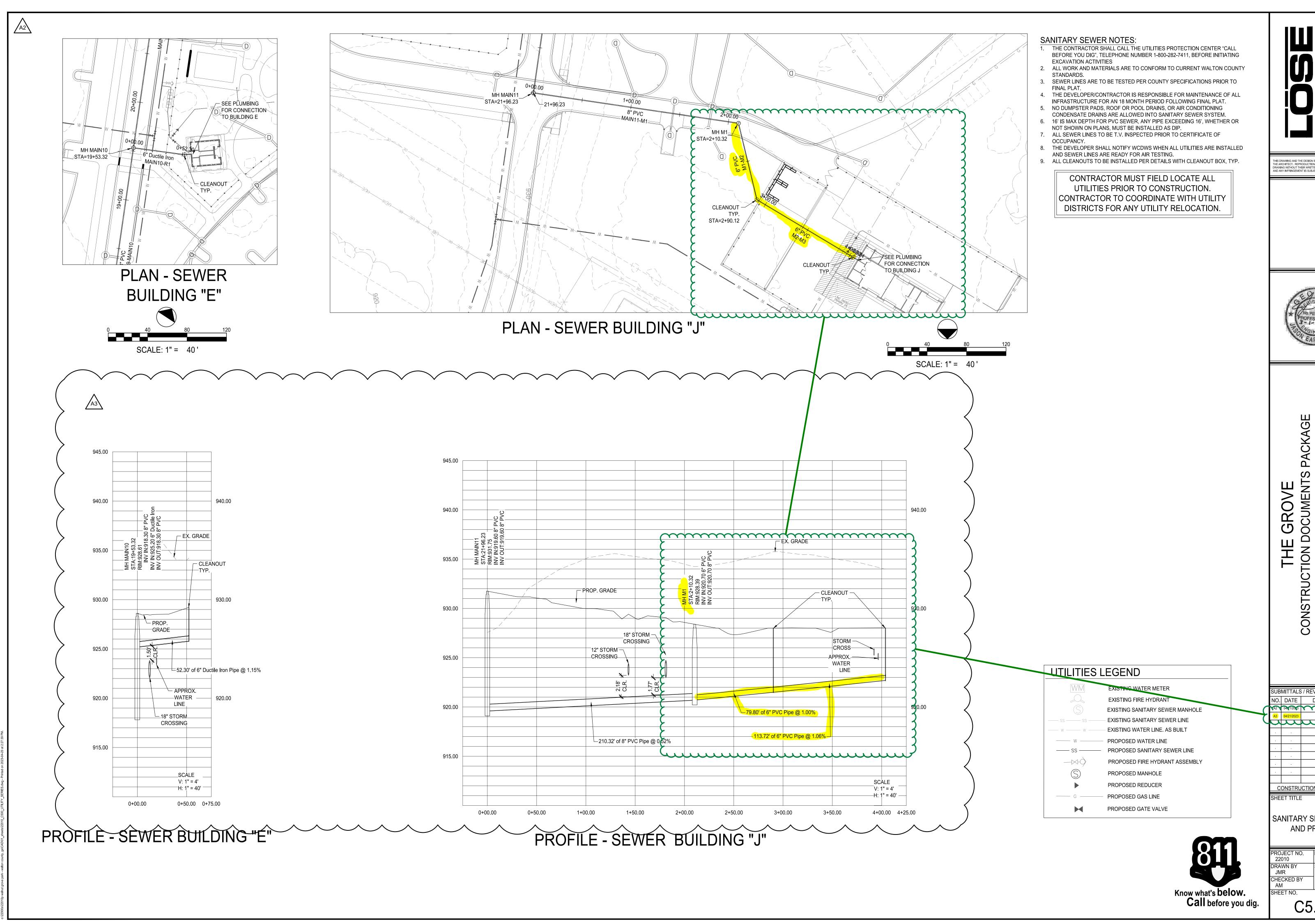
 Tax
 \$911.19

**Total** \$13,928.19

CSR: Alan Hibbard

Bid Printed: Feb 11, 2025 10:56:28 AM

SLS: Alan Hibbard



THE ARCHITECT. REPRODUCTION, COPYING, OR USE OF THIS DRAWING WITHOUT THEIR WRITTEN CONSENT IS PROHIBITED, AND ANY INFRINGEMENT IS SUBJECT TO LEGAL ACTION.



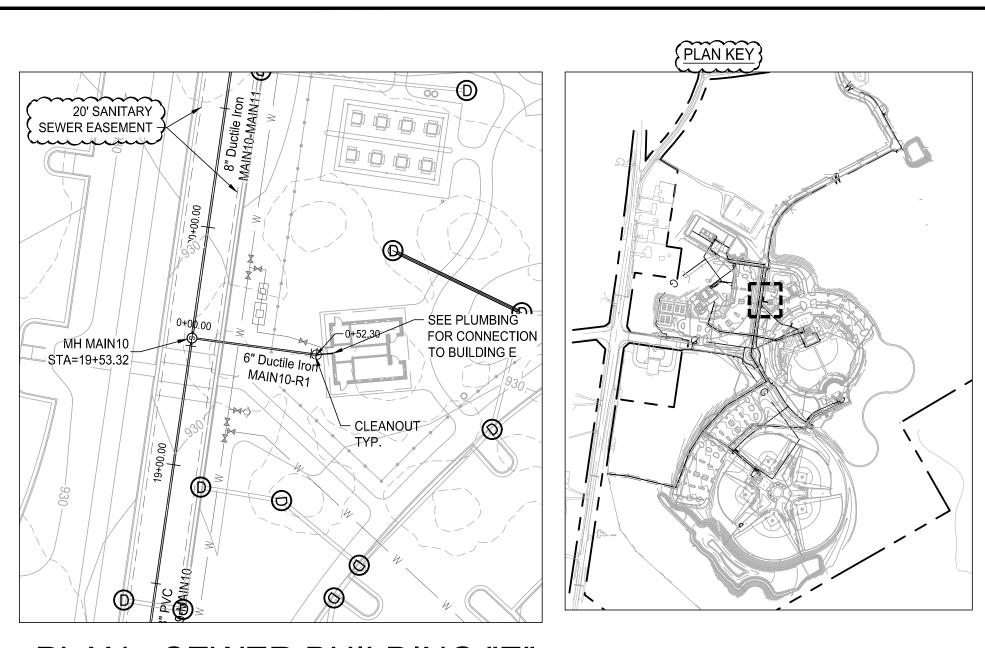
UBMITTALS / REVISIONS NO. DATE DESCRIPTION
A2 04/1/20/3 ADDIVIDUO 2 

CONSTRUCTION DOCUMENTS

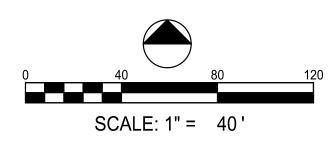
SANITARY SEWER PLAN AND PROFILE

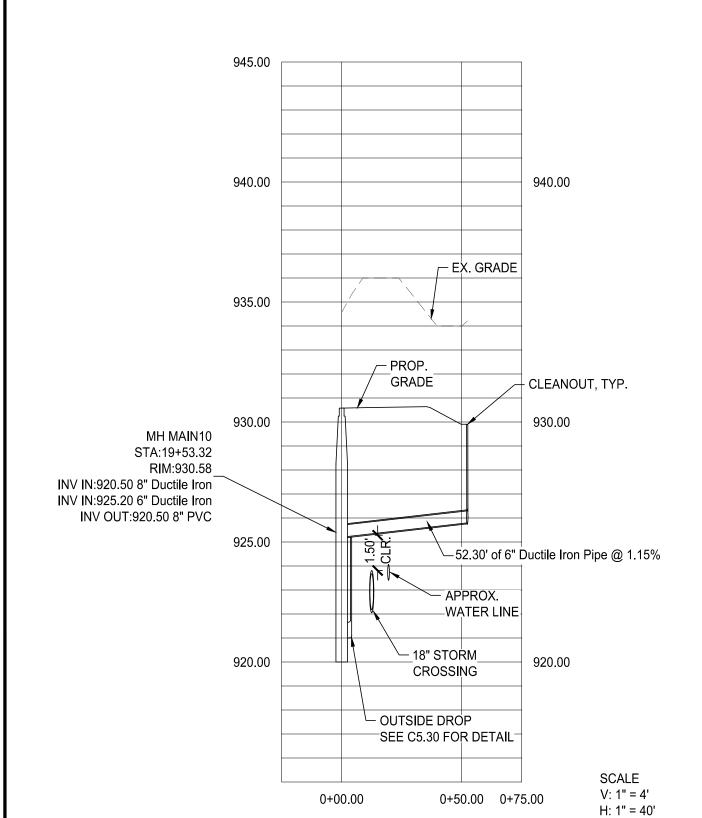
PROJECT NO. 22010 03/22/2023 AS SHOWN

C5.27

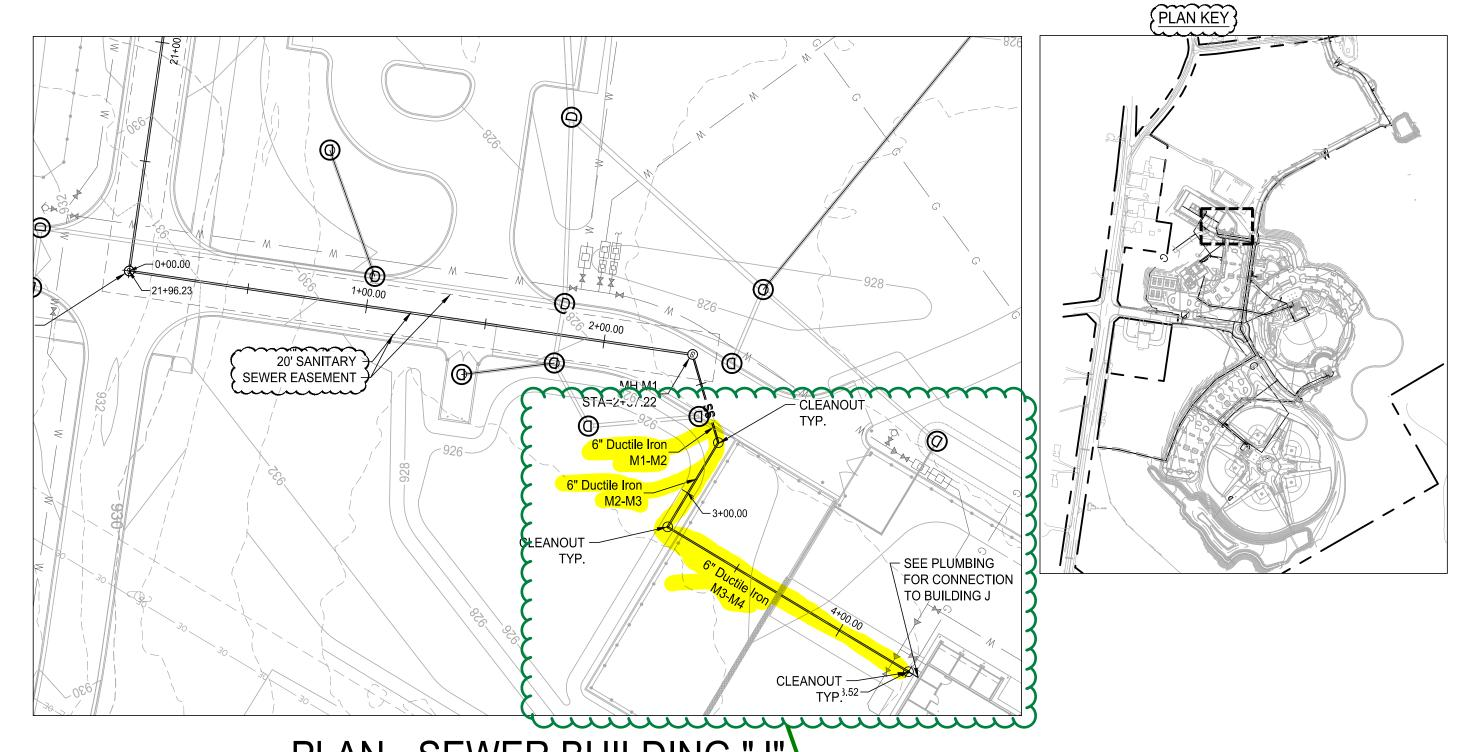


## PLAN - SEWER BUILDING "E"



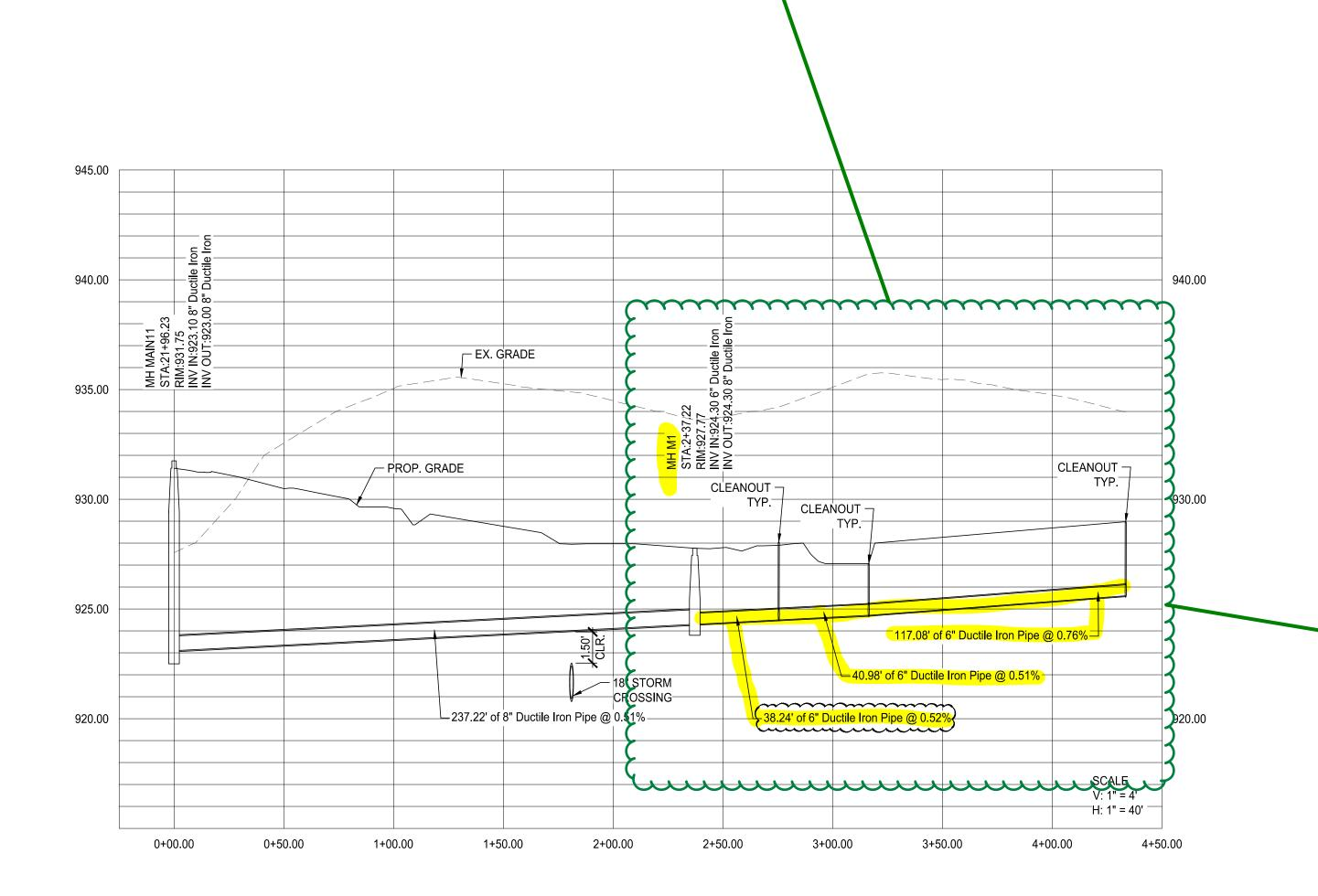


PROFILE - SEWER BUILDING "E"



PLAN - SEWER BUILDING "J"

SCALE: 1" = 40'



PROFILE - SEWER FUTURE BUILDING "J"

SANITARY SEWER NO
-------------------

- 1. THE CONTRACTOR SHALL CALL THE UTILITIES PROTECTION CENTER "CALL BEFORE YOU DIG", TELEPHONE NUMBER 1-800-282-7411, BEFORE INITIATING EXCAVATION ACTIVITIES
- 2. ALL WORK AND MATERIALS ARE TO CONFORM TO CURRENT CITY OF WALNUT GROVE STANDARDS.
- GROVE STANDARDS.

  3. SEWER LINES ARE TO BE TESTED PER CITY OF WALNUT GROVE
- SPECIFICATIONS PRIOR TO FINAL PLAT.

  THE DEVELOPER/CONTRACTOR IS RESPONSIBLE FOR MAINTENANCE OF ALL
- INFRASTRUCTURE FOR AN 18 MONTH PERIOD FOLLOWING FINAL PLAT.

  NO DUMPSTER PADS, ROOF OR POOL DRAINS, OR AIR CONDITIONING
- CONDENSATE DRAINS ARE ALLOWED INTO SANITARY SEWER SYSTEM.
- NOT SHOWN ON PLANS, MUST BE INSTALLED AS DIP.

  7. ALL SEWER LINES TO BE T.V. INSPECTED PRIOR TO CERTIFICATE OF
- OCCUPANCY.
- 8. THE DEVELOPER SHALL NOTIFY THE CITY OF WALNUT GROVE WHEN ALL
- UTILITIES ARE INSTALLED AND SEWER LINES ARE READY FOR AIR TESTING.

  9. ALL CLEANOUTS TO BE INSTALLED PER DETAILS WITH CLEANOUT BOX, TYP.

CONTRACTOR MUST FIELD LOCATE ALL
UTILITIES PRIOR TO CONSTRUCTION.
CONTRACTOR TO COORDINATE WITH UTILITY
DISTRICTS FOR ANY UTILITY RELOCATION.

SANITARY SEWER INDEX				
SHEET	CONTENT			
C5.20	MAIN SECTION 1			
C5.21	MAIN SECTION 2			
C5.22	MAIN SECTION 3			
C5.23	OMITTED			
C5.24	BUILDING C			
C5.25	BUILDING F			
C5.26	BUILDING G			
C5.27	BUILDING E & J			
C5.28	BUILDING L			

## UTILITIES LEGEND

EXISTING WATER METER
EXISTING FIRE HYDRANT
EXISTING SANITARY SEWER MANHOLE
EXISTING SANITARY SEWER LINE
EXISTING WATER LINE. AS BUILT
PROPOSED WATER LINE
PROPOSED SANITARY SEWER LINE
PROPOSED FIRE HYDRANT ASSEMBLY
PROPOSED MANHOLE
PROPOSED REDUCER
PROPOSED GAS LINE
PROPOSED GATE VALVE

811

Know what's below.
Call before you dig.

DESIGN SPACES FOR LIFE.

THIS DRAWING AND THE DESIGN SHOWN IS THE PROPERTY OF THE ARCHITECT. REPRODUCTION, COPYING, OR USE OF THIS DRAWING WITHOUT THEIR WRITTEN CONSENT IS PROHIBITED, AND ANY INFRINGEMENT IS SUBJECT TO LEGAL ACTION.





7 / 15 / 2024

1

THE GROVE
CONSTRUCTION DOCUMENTS PACKAGE

OGANVILLE

 SUBMITTALS / REVISIONS

 NO.
 DATE
 DESCRIPTION

 A2
 04/11/2023
 ADDENDUM 2

 A3
 04/21/2023
 ADDENDUM 3

 C1
 3/15/2024
 CONFORMED SET

 C3
 5 / /2024
 EVI. W C. MML NTS. TELL COURD.

 C4
 06/13/2024
 COUNTY / PPI COMMENTS

CONSTRUCTION DOCUMENTS

HEET TITLE

SANITARY SEWER PLAN AND PROFILE

PROJECT NO. DATE
22010 03/22/2023

DRAWN BY SCALE
JMR AS SHOWN

CHECKED BY
AM
SHEET NO.

C5.27