# City of Tualatin

## 2023 Annual Report

Republic Services of Clackamas and Washington Counties



Material Hauled	3
Material Destinations	6
Financials	7
Customer Counts	9
Customer Service Summary	10
Safety First	11
Recycling Depot	12
Community Outreach	13
Recycling Simplified	18
Celebrating Diversity	20



## **Residential Material Hauled**

January through December 2023

Material	Destination	Q1	Q2	Q3	Q4	2023
Commingle	Willamette Resources Inc.	326.5	326.7	314.3	346.5	1,314.0
Glass	Willamette Resources Inc.	65.5	61.1	59.4	64.5	250.5
Garbage	Willamette Resources Inc.	1,062.6	1,131.3	1,111.6	1,111.3	4,416.8
Organics	Willamette Resources Inc.	454.9	892.7	551.2	926.0	2,824.7
	Totals:	1,909.5	2,411.8	2,036.5	2,448.3	8,806.1

Page Note: All material is reported out in tons.

## Residential Container Placement Reminder



Proper placement improves operational efficiencies and decreases service hazards.

### **Commercial Material Hauled**

January through December 2023

Material	Destination	Q1	Q2	Q3	Q4	2023
Cardboard	Willamette Resources Inc.	760.3	726.8	659.0	743.7	2,889.7
Commingle	Willamette Resources Inc.	51.1	47.0	42.5	46.7	187.30
Glass	Willamette Resources Inc.	32.1	31.5	30.4	29.4	123.4
Garbage	Willamette Resources Inc.	2,514.2	2,508.6	2,421.2	2,616.0	10,060.0
	 Totals:	3,357.6	3,313.9	3,153.0	3,435.8	13,260.4

Page Note: All material is reported out in tons.



## **Drop Box & Compactor Material Hauled**

January through December 2023

Material	Destination	Q1	Q2	Q3	Q4	2023
Cardboard	Willamette Resources Inc.	198.1	174.4	173.9	262.1	808.5
Commingle	Willamette Resources Inc.	12.3	13.6	9.9	11.7	47.4
Concrete	S&H Logging	136.0	105.0	137.5	92.5	471.0
	Brian Clopton	22.5	60.0	22.5	22.5	127.5
Dirt and Stone	S&H Logging	11.3	33.0	22.5	7.5	74.3
Dry Waste	Pride Disposal		0.7			0.7
	Willamette Resources Inc.	2,956.1	3,323.2	3,197.3	3,193.2	12,669.7
Glass	Glass to Glass	25.2	41.2	34.1	27.0	127.5
	Potters Glass	22.4	125.7	129.0	63.7	340.8
	Willamette Resources Inc.	218.0	111.2	131.1	135.1	595.4
Metal	Willamette Resources Inc.	8.7	22.2	22.5	2.1	55.5
Garbage	Coffin Butte	76.8	103.9	65.3	70.8	316.9
	Hillsboro	12.5	21.4	18.5	25.3	77.8
	Marion County Burner	11.5	8.8	9.5	10.9	40.6
	Metro South	27.8	27.6	21.7	1.9	79.0
	Willamette Resources Inc.	1,096.7	1,058.1	958.5	998.8	4,112.0
Plastics	NW Polymers Plastics	94.6	100.8	114.1	118.5	428.0
Organics	Willamette Resources Inc.	42.9	35.6	17.4		95.9
Wood	S&H Logging		5.0			5.0
	Willamette Resources Inc.	154.7	165.9	171.2	106.4	598.2
Yard Debris	S&H Logging	12.3	5.0	25.8	30.0	73.0
	Willamette Resources Inc.		-	0.3		0.3
	Totals:	5,140.1	5,542.3	5,282.5	5,180.1	21,145.0

Page Note: All material is reported out in tons.

#### **Material Destinations**

Name	Location	Total Tons
Brian Clopton Excavating	Sherwood, OR 97140	127.5
Coffin Butte	Corvallis, Oregon 97330	316.9
Glass to Glass	Portland, OR 97217	127.5
Hillsboro (Rose City)	Hillsboro, OR 97123	77.8
Marion County Burner	Salem, Oregon 97305	40.6
Metro South	Oregon City, OR 97045	79.0
NW Polymer	Mollala, Oregon 97038	428.0
Potter's Industries	Canby, OR 97013	340.8
Pride Disposal	Sherwood, Oregon 97140	0.7
S&H Recycling	Tualatin, Oregon 97062	623.3
Willamette Resources Inc. (WRI)	Wilsonville, Oregon 97070	41,049.4



#### Statement of Income

For Year Ending December 31, 2023

Line Items		2023
	<b>*</b>	
Revenue	\$	12,310,526
Franchise Fees	\$	312,381
Cost of Operations	\$	9,407,190
Gross Profit	\$	2,590,956
Sales, General and Administrative	\$	833,878
Operating Income	\$	1,757,078
Op Income as a % of Revenue		14.3%
Income Taxes	\$	494,090
Net Income	\$	1,262,987
Net Income as a % of Revenue		10.3%

Page note: 2023 financials are not final until Washington County completes their annual audit (*Direct Cost Report or DCR*). Financials will be updated during our next rate review.

### Schedule of Expenses

For Year Ending December 31, 2023

Line items	2023
Pass Through Expenses	
Franchise Fees	\$ 312,381
Franchise Fees	\$ 312,381
Cost of Operations	
Disposal & Recycle	\$ 5,208,651
Labor	\$ 2,424,456
Truck & Equipment Expense	\$ 1,504,427
Other Direct Expense	\$ 269,656
Cost of Operations	\$ 9,407,190
Sales, General and Administrative	
Management & Administrative Expense	\$ 691,399
Other Overhead Expenses	\$ 142,479
Sales, General, and Administrative	\$ 833,878

Page note: 2023 financials are not final until Washington County completes their annual audit (*Direct Cost Report or DCR*). Financials will be updated during our next rate review.

#### 2023 Annual Report

#### **Customer Counts**

Customer Counts	Residential
20G Can	518
35G Cart	3,041
65G Cart	2,345



Customer Counts	Muiltifamily
35G Cart	15
65G Cart	4
95G Cart	3
Front Load Container Customers	43

Customer Counts	Commercial
35G Cart	15
65G Cart	28
95G Cart	93
Front Load Container Customers	579



Drop Box Hauls	
10 Yard	132
20 Yard	2,582
30 Yard	4,019
40 Yard	1,837



#### **Customer Service**

## Tualatin Customer Service

"Wanted to thank our driver and Republic Services for the speedy delivery and how helpful everyone was!" -Carolyn

"My service is always on schedule and my driver does a good job!" -David

"Eddie did a great job placing the drop-box and wanted to make sure everyone knew how much we appreciated it." **-Jennifer** 

"Customer service was so nice and explained everything to well! Much appreciated!" -Claudia

"Our driver is awesome and wanted you all to know!" -Wendy

#### Customer Service Summary



13 customer complaints in 2023; all were resolved within 24hours



9 customer compliments (five listed above)

#### 2023 Annual Report

#### Safety First

## Safety First Check-ins with Drivers





## **Recycling Depot**

Tualatin Residents can drop-off the following materials, <u>without charge</u>, at our Ridder Road Recycling Depot.

Cardboard
Electronic Waste (e-Waste)
Glass Bottles
Metal
Metal Cans
Paper
Plastic Jugs
Plastic Tubs



#### Sustainability in Action



Located just off Interstate 5 at 10295 SW Ridder Road, Wilsonville, Oregon.

## Tualatin Bulky Waste Day



## Tualatin High School Career Day



## Youth Birthday Celebrations





#### Community Outreach

#### 2023 Annual Report

## Stoneridge Cleanup Event







## Toys for Tots Bulky Waste Drive





#### Community Outreach

#### 2023 Annual Report

#### WRI Site Tours









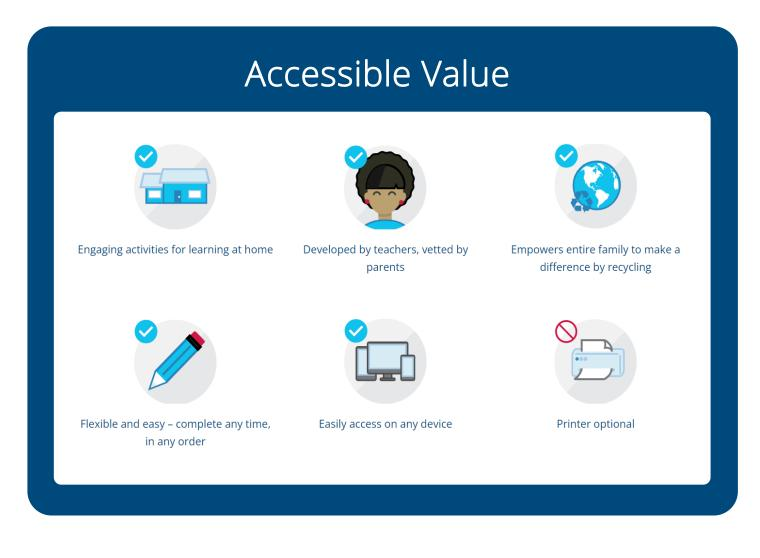






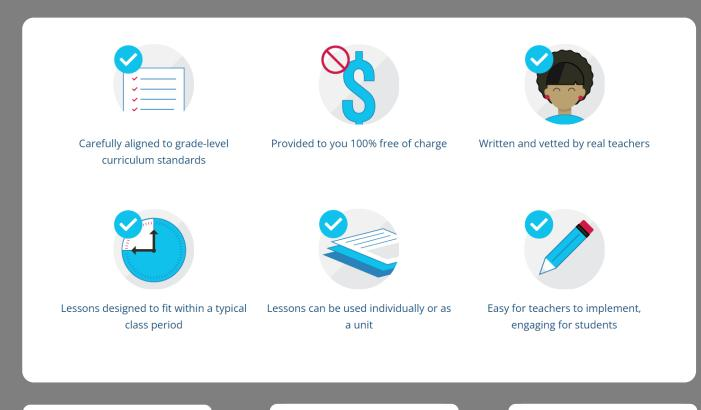
## Recycling Simplified

Republic Services collaborated with professional educators to develop a free Pre-K through High School academic resource for educators. This project turned into *Recycling Simplified* (https://recyclingsimplified.com/for-educators). Available resources include lesson prep for teachers, grade level presentations and lesson plans, children's stories, activity worksheets, student certificates, and take home materials for parents. Visual examples below and on pages 18-20. All of this is provided to all Tualatin Schools free of charge.




#### **Recycling Simplified**

#### 2023 Annual Report









Recycling Simplified



Visit RepublicServices.com/EarthDay to learn more.



#### Celebrating Diversity

#### 2023 Annual Report

#### **Celebrating Diversity**

















#### New! Manage your service from anywhere.

Now it's easier than ever to quickly request services and access resources you need in minutes.

The Republic Services® app is a convenient way to:

- Manage your personal info and communication preferences.
- Get exclusive access to LiveChat agents for questions and help.
- Set reminders to never forget trash day again.
- Gain access to resources including recycling tips.
- Get updates on holidays schedules, tree removal, etc.

Download the app or visit RepublicServices.com/Account to create your online account.



Sustainability in Action





Republic Services of Clackamas and Washington Counties

#### **Annual Report assembled by** Travis Comfort, Municipal Administrator

10295 SW Ridder Road Wilsonville, Oregon 97070



## Sustainability in Action