Tualatin Valley Fire & Rescue State of The District



Meeting the Challenge



Operations Safety Staffing

Opportunities to Improve







Officer Development Recruitment

Education & Outreach



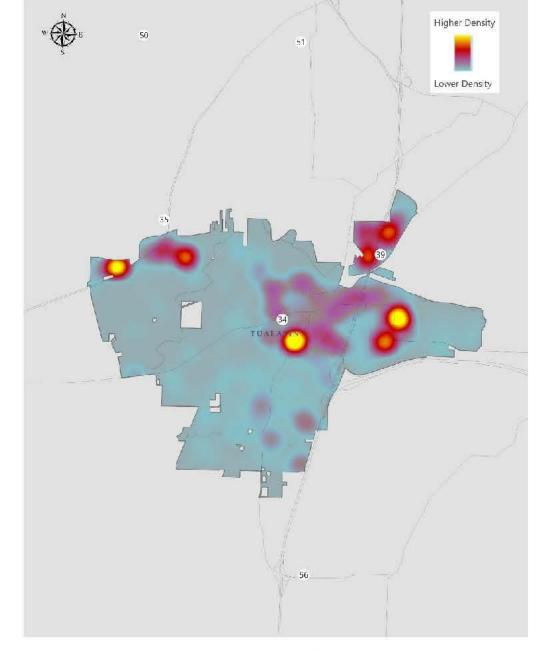
Voters approve bond measure

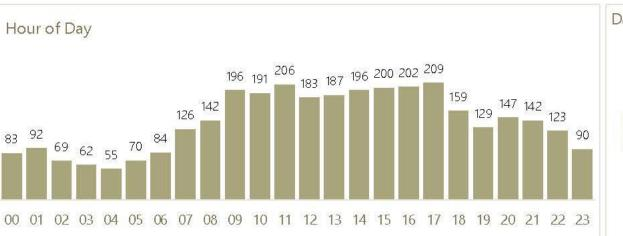


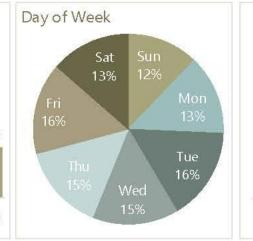
TUALATIN

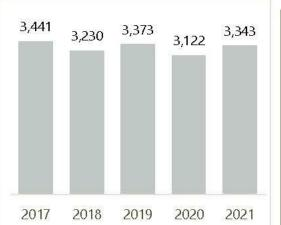
Total Incidents 1,943


Tualatin Valley Fire & Rescue **Total Incidents** 3,343 GOOD **FALSE NATURAL SERVICE EMS** FIRE HAZARD OTHER CONDITION INTENT **ALARM** 000 Dispatched As 2,699 225 403 16 0 0 80.7% 0.5% 6.7% 0.0% 12.1% 0.0% Situation Found 92 69 78 395 238 2,469 2 73.9% 2.8% 2.3% 7.1% 0.1% 2.1% 11.8% Incident Sub-Categories Vehicle Critical MVC with Cooking Vegetation Other Fires MVC Structure Fires Patients* Unknown Fires Fires Fires Injury Injury 20 3 13 43 13 711 116 84 Structure Fire Types *Critical Patients: cardiac arrest, chest pain, stroke, seizure, breathing problem, drowning, respiratory Residential Commercial distress, respiratory arrest, or trauma system entry. 13 "MVC"=motor vehicle crash.











Data Filters: no test, information, interfacility transports, or mobile health care incidents.

Incident data gathered geospatially based on city boundary.

2021

Icons made by Freepik from www.flatiron.com





Wildfire Training &

&
Legislative Efforts



SAFETY FIRST

Welcome to TVF&R's Fire and Life Safety Division newsletter for residents and businesses.

Tualatin Valley Fire & Rescue is committed to creating safer communities.

We hope this online newsletter provides you with timely information to enhance the safety of your home, family, and business.

If you have ideas on topics you would like to see covered in future editions of this newsletter or have questions, email SafetyFirst@tvfr.com.





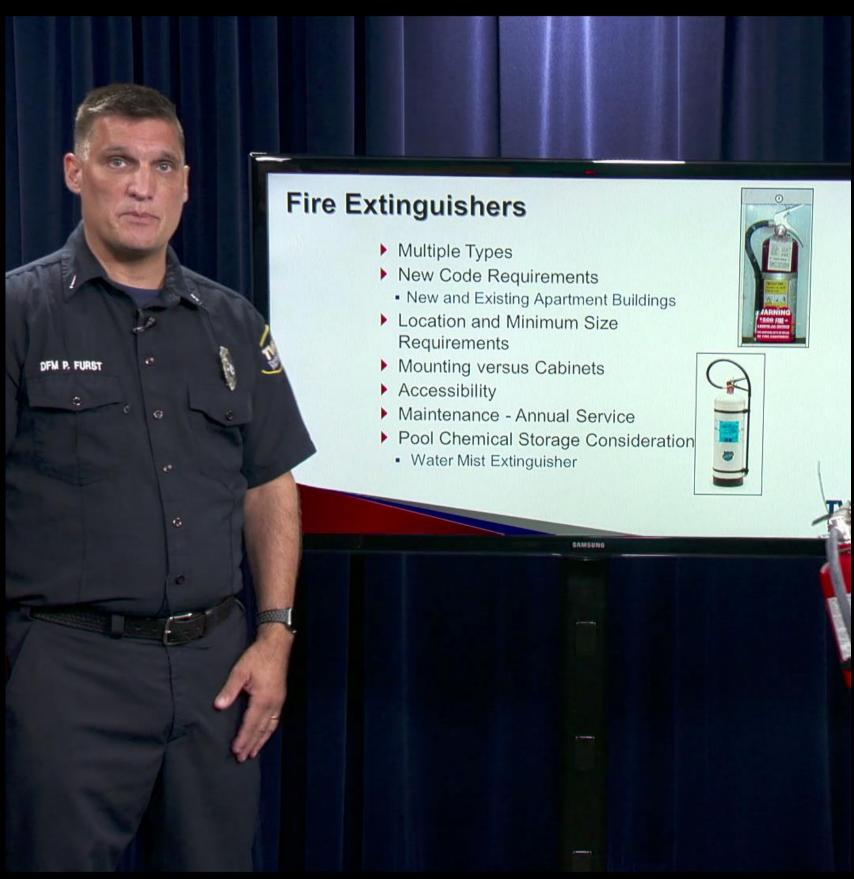
















Questions?

