

TVF&R's Mission

Creating Safer Communities





Preparedness

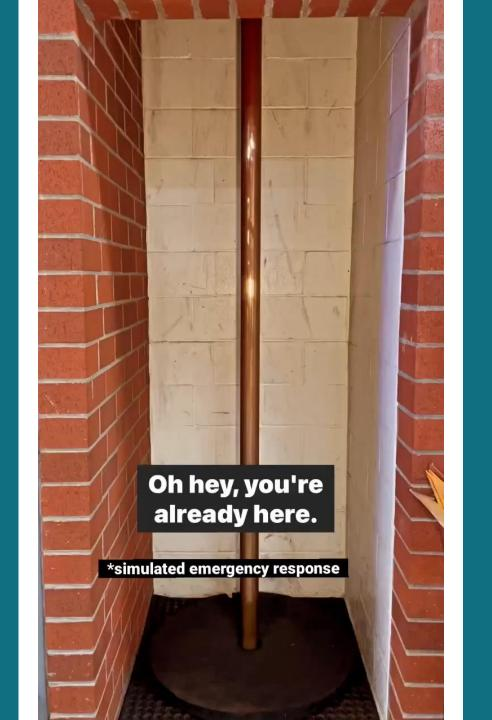


Effective Emergency Response



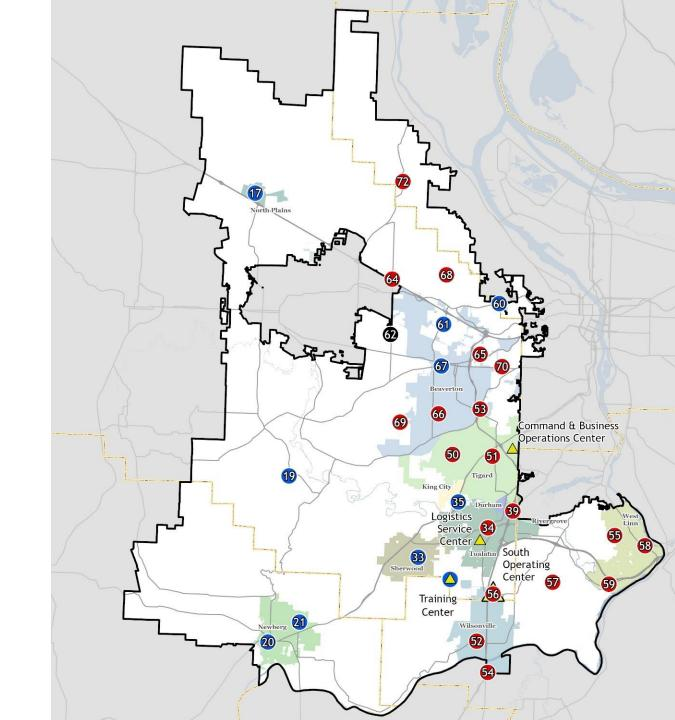


Recruitment
Academies
Promotions



Bond Update

- 1 Relocate an Existing Fire Station
- 2 Fund Fire Station Improvements
- **3** Upgrade Training Center
- 4 Replace Response Vehicles
- **5** Purchase Land for Future Stations
- TVF&R Fire Station
- TVF&R Bond Project Fire Station / Location
- TVF&R Fire Station Relocation
- Command, Logistics, Training



3,930

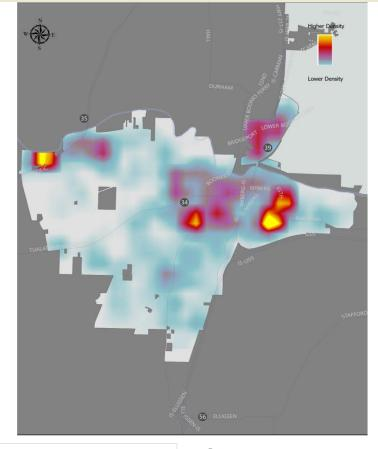
Tualatin

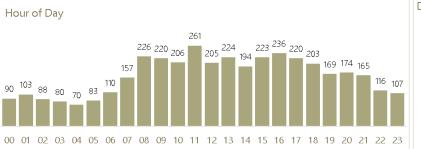
Tualatin Valley Fire & Rescue

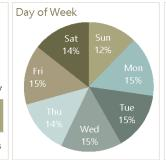
Total Incidents: 3,930

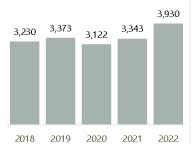
GOOD FALSE NATURAL HAZARD SERVICE **EMS** FIRE **OTHER** CONDITION INTENT **ALARM** 000 Dispatched As 3,192 446 19 272 0 0 0 0.0% 81.2% 0.5% 6.9% 0.0% 11.3% Situation Found 2,929 121 413 303 76 84 0 74.5% 1.9% 2.1% 3.1% 10.5% 7.7% 0.1% Incident Sub-Categories Structure Cooking Vehicle Fires Vegetation Other Fires Critical MVC with MVC Fires Fires Patients* Injury Unknown **Fires** Injury 15 25 21 745 159 68 8 Structure Fire Types *Critical Patients: cardiac arrest, chest pain, stroke, seizure, breathing problem, drowning, respiratory Residential Commercial distress, respiratory arrest, or trauma system entry. "MVC"=motor vehicle crash.

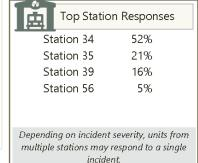
Total Incidents











Data Filters: no test, information, interfacility transports, or mobile health care incidents.

Incident data gathered geospatially based on city boundary.

lcons made by Freepik from www.flatiron.com

2022







Total Training Hours: 101,995

Non-EMS/Fire Training Hours: 80,135

EMS Training Hours: 21,860

2022











Risk Reduction &

Education


2022

588 events 28,343 contacts






May 2024 Levy Replacement



TVF&R Levy Expires
June 2025



Research & Planning
In Progress

