

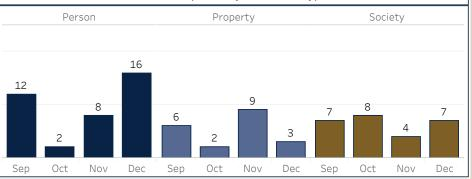
December 2024 Police Report

Release Date 2025-01-14

Offenses Reported¹

| Types | 2021 | 2022 | 2023 ² | 2024* |
|------------------|------|------|-------------------|-------|
| Person | 74 | 110 | 96 | 96 |
| Property | 59 | 92 | 117 | 64 |
| Society | 52 | 67 | 134 | 94 |
| Total Crimes | 185 | 269 | 347 | 254 |
| Crimes/1,000 Pop | 13.8 | 17.7 | 19.6 | |

Crimes Reported by Month and Type

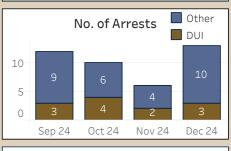


Case Report Types •Person Crimes = murder, manslaughter, rape/sodomy, assault, intimidation and kidnapping

•**Property Crimes** = robbery, burglary, larceny/theft, arson, destruction of property, counterfeiting, fraud,

embezzlement, blackmail and stolen property offenses

 Society Crimes = drugs/narcotics, gambling, pornography, prostitution and weapons law violations





Citations⁸ Sep 24 Oct 24

30

11

Nov 24

Dec 24

59

9

Nov 24 Dec 24

47

19

Oct 24

36

13

Sep 24

Infraction

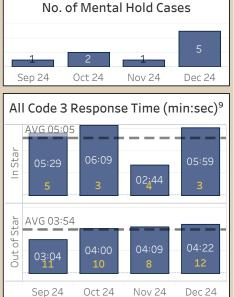
Misdemeanor

Police Activity³

| | 2024 Monthly Avg ⁴ ,** | Sep 24 | Oct 24 | Nov 24 | Dec 24 | December 2023 |
|---------------------------------|---|--------|--------|--------|--------|------------------|
| Citizen Calls for Service (CFS) | 310 | 350 | 318 | 318 | 297 | 255 |
| Proactive Policing | 1,818 | 1,570 | 1,825 | 2,097 | 2,080 | 1,341 |

Select Call Types

| | 2024 Monthly Avg ⁴ ,** | Sep 24 | Oct 24 | Nov 24 | Dec 24 | December 2023 |
|-----------------------------------|---|--------|--------|--------|--------|------------------|
| Crash Response | 32 | 38 | 26 | 33 | 36 | 27 |
| Crisis/Mental Health⁵ | 11 | 8 | 9 | 8 | 9 | 10 |
| Domestic Violence | 5 | 6 | 2 | 6 | 11 | 4 |
| Juvenile Activity | 17 | 18 | 19 | 19 | 12 | 12 |
| Location Checks ⁶ | 356 | 263 | 282 | 433 | 442 | 322 |
| Property Crime Calls ⁷ | 16 | 20 | 18 | 20 | 11 | 20 |
| School Checks | 42 | 44 | 50 | 36 | 54 | 37 |
| Traffic Stops | 324 | 284 | 261 | 315 | 348 | 279 |
| Welfare Checks | 21 | 19 | 16 | 22 | 25 | 16 |



¹Offense Reports are compiled from NIBRS RMS. ²Counts updated to reflect NIBRS audit update. ³Police Activity reflects calls in the City of Star and all calls dispatched with a Star deputy. ⁴Monthly averages are based on all prior months of the current year. ⁵Calls are for Crisis/Mental Hold/Suicidal Subject/Attempted Suicide. ⁶Location checks include Construction Site, Property, and Security checks. ⁷Property Crime Calls include Theft, Vandalism, Burglary, Fraud. ⁸Infraction and Misdemeanor Citations issued by a Star deputy as listed in the current Patrol schedule. ⁹Code 3 Calls represent all incidents routed at Priority 3, where Priority 3 calls require an immediate emergency response. *Total counts may change pending review of year-end totals. to be finalized on the 2024 annual report. **Now includes complete July counts.