

January 2025 Police Report

Release Date 2025-02-14

January

2024

255

1,633

Januarv

2024

36

11

4

427

11

65

251

20

Oct 24

Offenses Reported¹

Police Activity³

Citizen Calls for Service (CFS)

Select Call Types

Proactive Policing

Crash Response

Crisis/Mental Health⁵

Domestic Violence

Juvenile Activity

Location Checks⁶

School Checks

Traffic Stops

Welfare Checks

Property Crime Calls⁷

Types	2022	2023 ²	2024*	2025 YTD
Person	110	96	96	10
Property	92	117	64	4
Society	67	134	94	7
Total Crimes	269	347	254	21
Crimes/1,000 Pop	17.7	19.6	12.5	

Crimes Reported by Month and Type



Oct 24

318

1,825

Oct 24

26

9

2

19

282

18

50

261

16

Nov 24

318

2,097

Nov 24

33

8

6

19

433

20

36

315

22

Dec 24

297

2,080

Dec 24

36

9

11

12

442

11

54

348

25

Jan 25

311

2,566

Jan 25

30

6

5

23

706

10

66

377

15

2025

Monthly

Avg⁴

311

2,566

2025

Monthly

Avg⁴

30

6

5

23

706

10

66

377

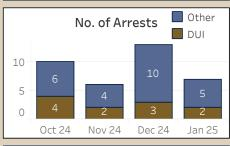
15

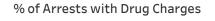
Case Report Types

 Person Crimes = murder, manslaughter, rape/sodomy, assault, intimidation and kidnapping offenses •Property Crimes = robbery, burglary, larceny/theft, arson, destruction of property, counterfeiting, fraud,

embezzlement, blackmail and stolen property offenses

•Society Crimes = drugs/narcotics, gambling, pornography, prostitution and weapons law violations



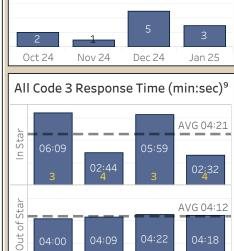




Citations⁸

	Oct 24	Nov 24	Dec 24	Jan 25
Infraction	30	47	59	56
Misdemeanor	11	19	9	13





15

Nov 24

Dec 24

Jan 25

¹Offense Reports are compiled from NIBRS RMS. ²Counts updated to reflect NIBRS audit update. ³Police Activity reflects calls in the City of Star and all calls dispatched with a Star deputy. ⁴Monthly averages are based on all prior months of the current year. ⁵Calls are for Crisis/Mental Hold/Suicidal Subject/Attempted Suicide. ⁶Location checks include Construction Site, Property and Security checks. ⁷Property Crime Calls include Theft, Vandalism, Burglary, Fraud. ⁸Infraction and Misdemeanor Citations issued by a Star deputy as listed in the current Patrol schedule. ⁹Code 3 Calls represent all incidents routed at Priority 3, where Priority 3 calls require an immediate emergency response. *Total counts/rate may change pending review of yearnd totals to be finalized on the 2024 annual report CRIME ANALYSIS UNIT