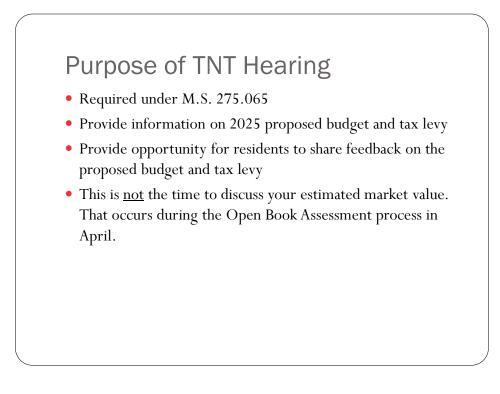


City of Spring Lake Park 2025 Truth in Taxation Hearing

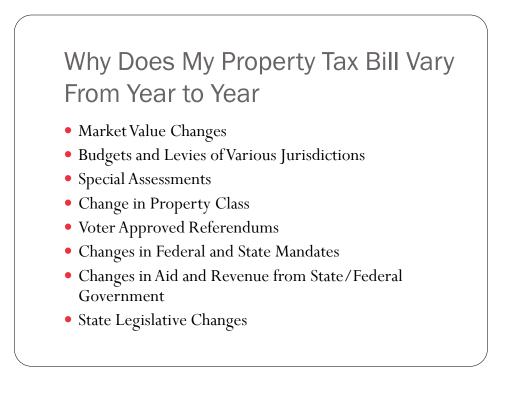
City Council Bob Nelson, Mayor Ken Wendling Barbara Goodboe-Bisschoff Lisa Dircks April Moran

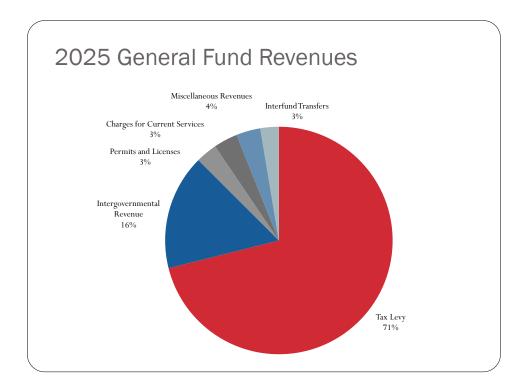
December 2, 2024

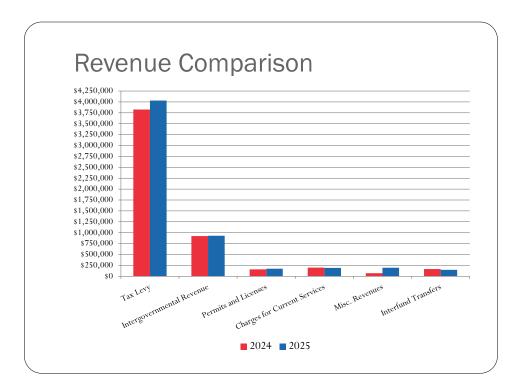


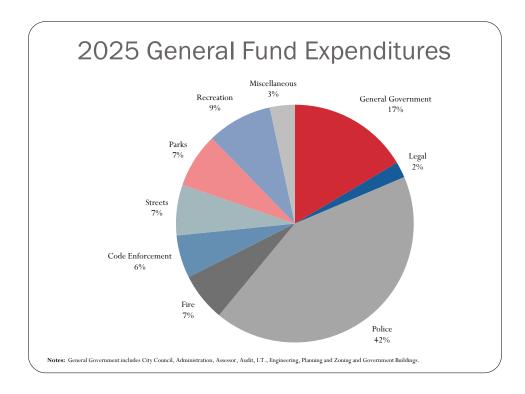
2025 Budget Process

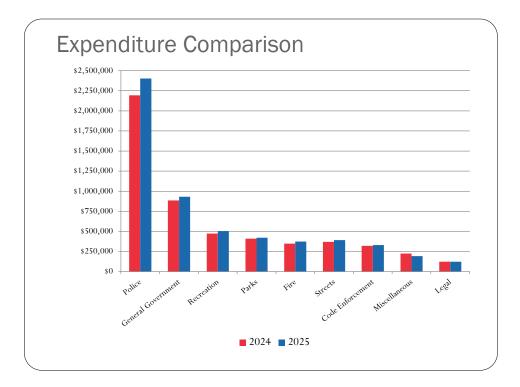
• June 2024	Department Heads Draft Departmental Budgets
• July 2024	Department Heads Present Budgets to Administrator
• August 5, 2024	Administrator Presents Proposed Budget to City Council
• September 3, 2024	Council Approves Preliminary Budget/Tax Levy
• December 2, 2024	TNT Hearing
• December 16, 2024	Council Approves Final Budget/Tax Levy





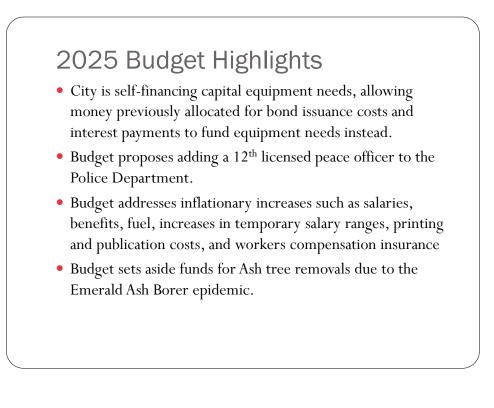


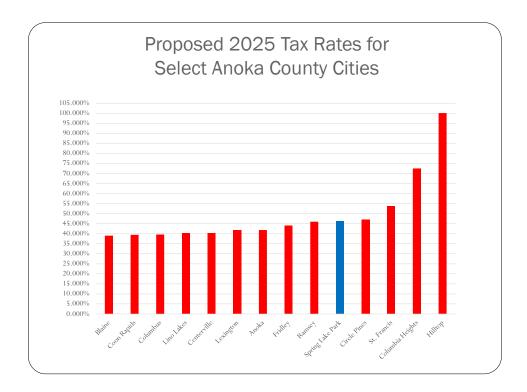


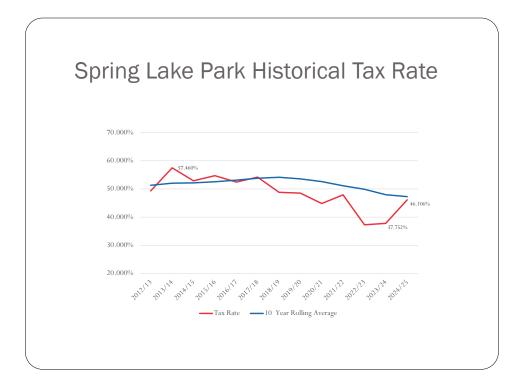




- Proposed 2025 Levy is \$4,721,272, an increase of 14.78%
 - General Government levy increase is 5.38%, from \$3,823,887 to \$4,029,435
 - Capital Improvement Fund levy to increase by 5.00% from \$183,560 to \$194,591.
 - Street Improvement Levies to increase from \$24,078 to \$52,499, an increase of 218%. This increase funds the City's share of the 2024 Street Improvement Project
 - Debt Service levy increases from \$80,000 to \$444,747, due to debt service for City Hall Renovation/Expansion project
- Proposed 2025 Budget is Balanced
 - General Fund revenues are anticipated to increase by 6.13%
 - Overall General Fund spending is set to increase by 6.13%
- City's tax rate will increase from 37.752% in 2024 to 46.106% in 2025







Revenue by Category	2024 Budget	2025 Budget	% Chg.
Property Taxes	\$ 3,823,887.00	\$ 4,029,435.00	5.38%
Intergovernmental Revenue (LGA, Court Fines, etc)	\$ 921,720.00	\$ 929,679.00	0.09%
Permits and Licenses (Liquor, Sign, Bldg, Rental, etc)	\$ 160,289.00	\$ 173,029.00	7.95%
Charges for Current Services (Zoning Fees, Gambling Tax, Alarm Calls, Rental Housing)	\$ 197,462.00	\$ 192,087.00	(0.03%)
Miscellaneous Revenues (Ins. Dividends, Admin Fines, Service Contracts)	\$ 71,606.00	\$ 196,031.00	273.76%
Interfund Transfers (Public Utilities, Recycling)	\$ 166,502.00	\$ 148,497.00	(10.81%)
TOTAL	\$ 5,341,466.00	\$5,668,758.00	6.13%

Expenditure by Department	2024 Budget	2025 Budget	% Chg.
General Government	\$ 884,803.00	\$ 934,645.00	5.88%
Police Department	\$ 2,194,110.00	\$ 2,402,043.00	9.47%
Fire Protection	\$ 346,086.00	\$ 372,235.00	7.56%
Code Enforcement	\$ 318,367.00	\$ 329,880.00	3.62%
Streets	\$ 368,817.00	\$ 391,136.00	6.05%
Recreation	\$ 473,253.00	\$ 502,777.00	6.24%
Parks	\$ 409,630.00	\$ 420,842.00	2.73%
Legal	\$ 122,500.00	\$ 122,500.00	0.00%
Miscellaneous	\$ 223,900.00	\$ 192,700.00	(13.93%)
TOTAL	\$ 5,341,466.00	\$ 5,668,758.00	6.13%

2025 Property Tax Levy				
Revenue by Category	2024 Levy	2025 Levy	% Chg.	
General Operations	\$4,033,290.00	\$4,276,525.00	6.03%	
Debt Service	\$ 80,000.00	\$ 444,747.00	555.93%	
TOTAL	\$4,113,290.00	\$4,721,272.00	14.78%	

