### **GENERAL FLOOR PLAN NOTES:**

- CONSTRUCTION & INSTALLATION SHALL CONFORM TO ALL APPLICABLE LOCAL, STATE & NATIONAL BUILDING CODES & THE AMERICANS WITH DISABILITY ACT.
- ALL NEW WALLS SHALL BE CONSTRUCTED AS PER THE WALL TYPE & SHALL BE CARRIED TO THE STRUCTURE ABOVE, UNLESS OTHERWISE NOTED. PREPARE ALL SURFACES FOR FINISHES INDICATED.
- CONTRACTOR TO PROVIDE BLOCKING FOR ALL WALL SUPPORTED CASEWORK, TOILET ACCESSORIES, HANDRAILS, EQUIPMENT, DOOR STOPS, SHELVING, ETC. AS REQUIRED.
- CONTRACTOR TO PROVIDE AND INSTALL PLYWOOD BACKER FOR ELECTRICAL PANELS AND IT/PHONE PANELS AS REQUIRED. PROVIDE FIRE-RATED PLYWOOD WHERE
- CONTRACTOR SHALL COORDINATE ALL WORK WITH EQUIPMENT MANUFACTURERS TO ENSURE APPROPRIATE ROUGH IN CLEARANCE FOR EQUIPMENT INSTALLATION & USE.
- WHERE MOUNTING HEIGHTS ARE NOT INDICATED, MOUNT INDIVIDUAL UNITS OF WORK AT A.D.A. STANDARD MOUNTING HEIGHTS FOR THE PARTICULAR APPLICATION INDICATED. REFER QUESTIONABLE MOUNTING HEIGHT CHOICES TO THE ARCHITECT FOR A FINAL DECISION.
- DO NOT SCALE THE DRAWINGS.

APPLICABLE BY CODE.

- ALL DIMENSIONS AND INTERIOR WALL THICKNESSES ARE FROM THE FACE OF STUD TO FACE OF STUD, UNLESS NOTED OTHERWISE.
- CONTRACTOR SHALL LAYOUT & MARK ALL WALLS & OPENINGS PRIOR TO CONSTRUCTION. ANY DISCREPANCY SHALL BE REPORTED TO THE ARCHITECT
- IMMEDIATELY FOR RESOLUTION. ALL FURNITURE AND EQUIPMENT NOT SPECIFICALLY NOTED ON PLANS SHALL BE
- ELECTRICAL & DATA OUTLETS, ETC W/ FINAL FURNITURE LAYOUT DRAWINGS. • ALL DOOR OFFSETS (HINGE SIDE) TO BE A MINIMUM OF 6" TO OPENING OF DOOR JAMB,

SUPPLIED AND INSTALLED BY OWNER. CONTRACTOR SHALL COORDINATE ALL

- UNLESS NOTED OTHERWISE. SEÉ DIMENSION PLAN FOR EXAM ROOMS. • ALL GYP. BOARD SHALL RETURN TO ALL WINDOW/DOOR FRAMES AT JAMBS & HEAD,
- TYPICAL, UNLESS NOTED OTHERWISE. PROVIDE 4'-0" H., HIGH TEXTURED VINYL CORNERGUARDS WITH PRE-DRILLED HOLES
- ALL CASEWORK TO BE PROVIDED BY CASEWORK CONTRACTOR. VERIFY EXACT SIZE, LOCATION, & DETAILS WITH CONTRACTOR.

#### STANDARD FLOOR PLAN NOTATION:

F.E.C. - INDICATES SEMI-RECESSED FIRE EXTINGUISHER CABINET

- INDICATES FIRE EXTINGUISHER - MIN. 10# "A-B-C" (UNLESS NOTED OTHERWISE) OR OTHER AS REQ'D. BY STATE AND/OR LOCAL CODE. SEE SPECIFICATIONS. (MOUNT AT 4'-0" A.F.F. MAX, TO TOP/EXTINGUISHER).

- INDICATES WALL TYPES, REFER TO INT. WALL TYPES FOR INFORMATION.

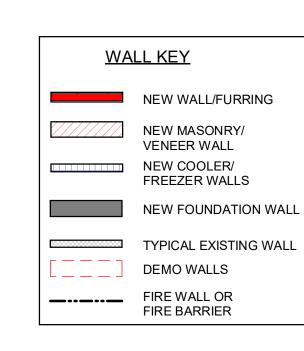
 $\longrightarrow$  X - INDICATES GLAZING TYPES, REFER TO WINDOW ELEVATIONS FOR MORE INFO.

- 1-HOUR FIRE BARRIER WALL - REFER TO PLANS & WALL TYPES

### PRE-FIN. VENTED MTL. SOFFIT, -SEE WALL SECTIONS FOR MORE INFO, TYP. STRIPS, BY ELEC. ATTACH 1/2" UNFIN. -PLYWOOD CEILING DIRECTLY TO WOOD TRUSSES /<sub>2</sub>11' - 11 1/2"/ OVER-HEAD TRACK AS REO'D. -BY OHD PROVIDER, TYP.



### **KEYED PLAN NOTES**





N216 State Road 55 P.O. Box 620 FAX (920) 766-5004

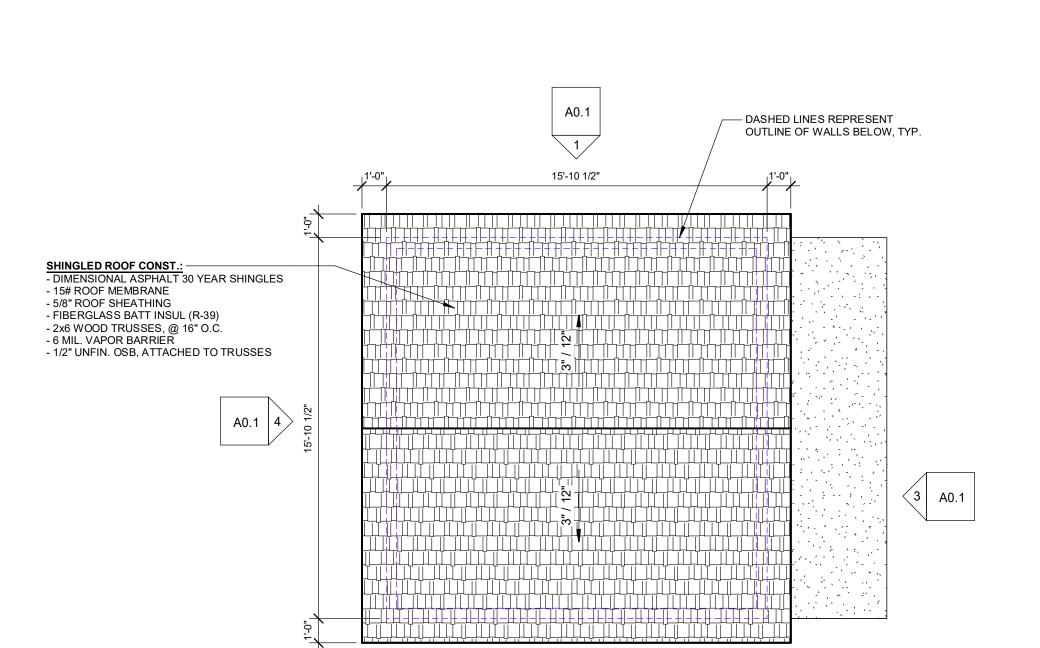
5605 Lilac Ave Wausau, WI 54401

**OR: PROPOSED** 

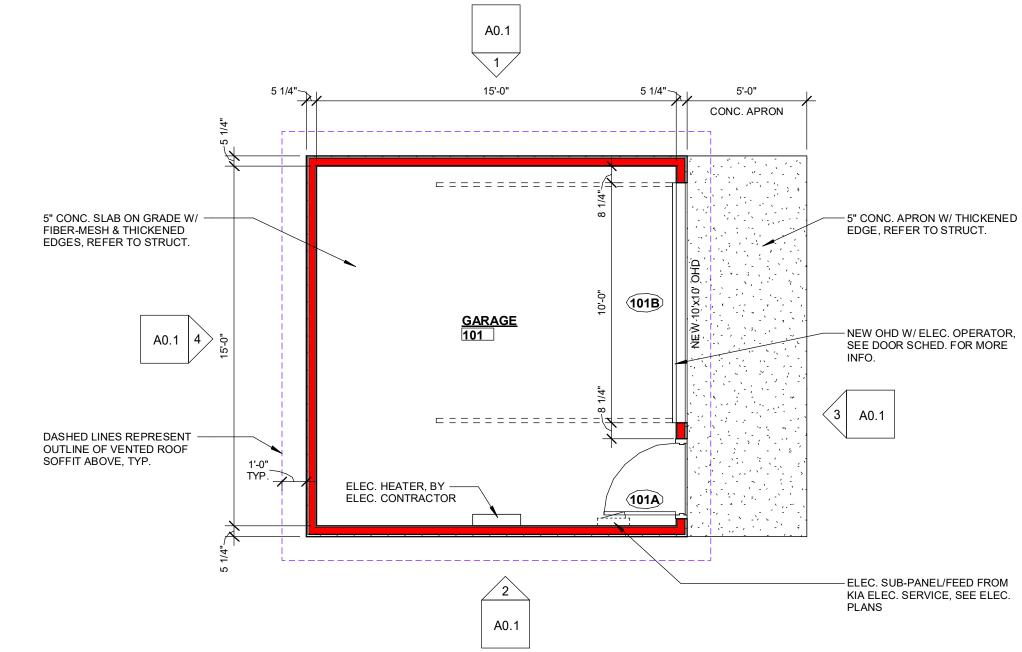
This design, drawing and detail is the copyrighted property of KELLER, INC. No part hereof shall be copied, duplicated, distributed, disclosed or made available to anyone without the expressed written consent of KELLER, INC.

**REVISIONS** 

**PROJECT MANAGER:** B. POCH **DESIGNER:** S. KLESSIG DRAWN BY: DAH **EXPEDITOR:** SUPERVISOR: PRELIMINARY NO: P22092 CONTRACT NO: O DATE: 12.14.2023



## 2 **GARAGE ROOF PLAN**A0.0 1/4" = 1'-0"






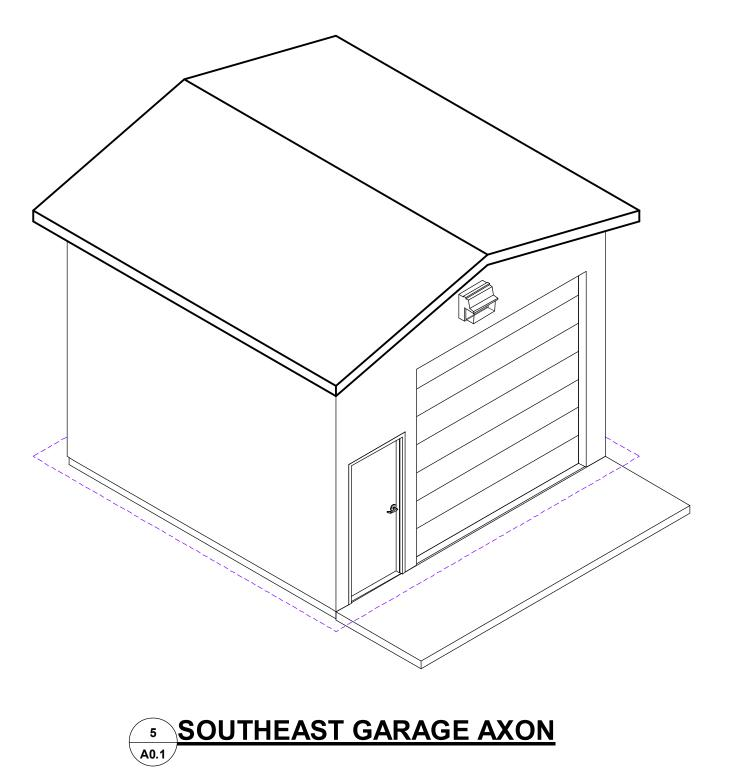
**FOX CITIES** Kaukauna, WI 54130 PHONE (920) 766-5795 / FAX (608) 318-2337 1-800-236-2534 MILWAUKEE

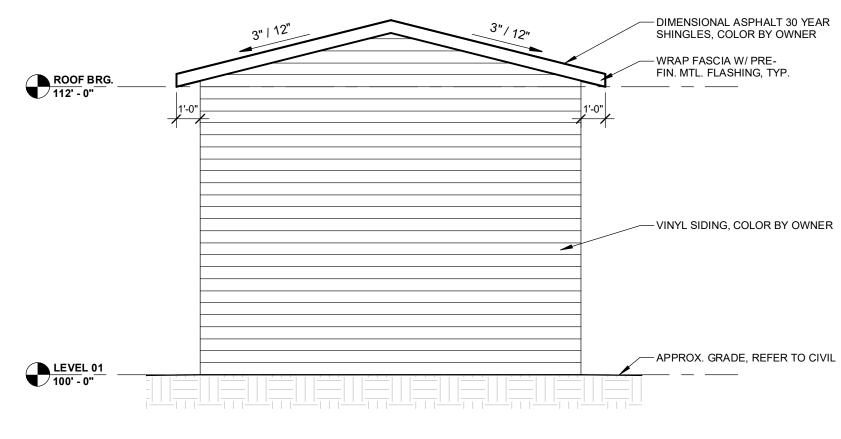
W204 N11509 Goldendale Rd Germantown, WI 53022 PHONE (715) 849-3141 PHONE (262) 250-9710 FAX (715) 849-3181 1-800-236-2534 FAX (262) 250-9740 www.kellerbuilds.com

"COPYRIGHT NOTICE"

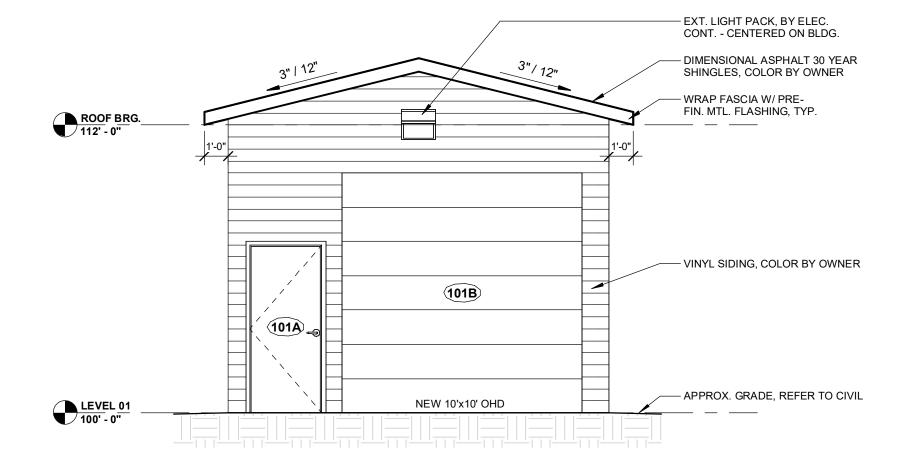
1 LEVEL 01 - FLOOR PLAN
A0.0 1/4" = 1'-0"



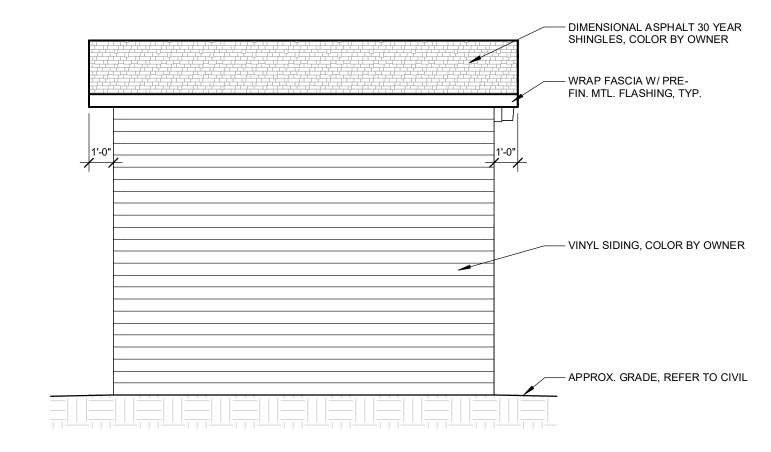




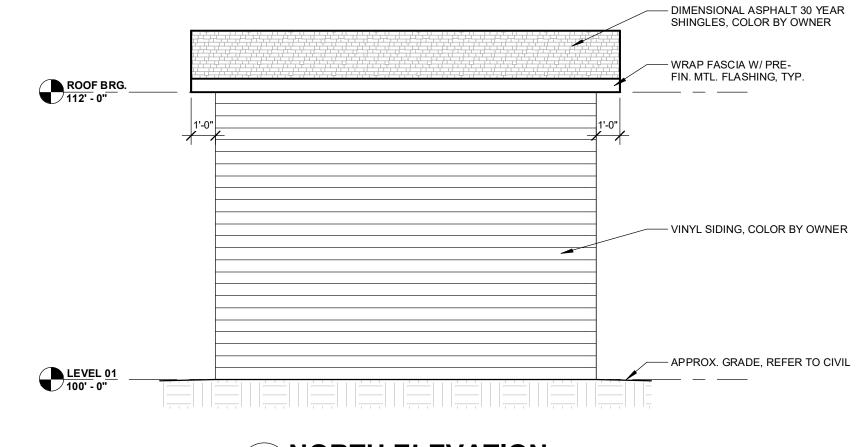
# WEST ELEVATION A0.1 1/4" = 1'-0"



# 3 **EAST ELEVATION**A0.1 1/4" = 1'-0"



# 2 **SOUTH ELEVATION**A0.1 1/4" = 1'-0"





FOX CITIES N216 State Road 55 P.O. Box 620 Kaukauna, WI 54130 PHONE (608) 318-2336 PHONE (920) 766-5795 / FAX (608) 318-2337 1-800-236-2534 FAX (920) 766-5004

MILWAUKEE 5605 Lilac Ave

W204 N11509 Goldendale Rd Wausau, WI 54401 Germantown, WI 53022 PHONE (262) 250-9710 FAX (715) 849-3181 1-800-236-2534 FAX (262) 250-9740

www.kellerbuilds.com

WISCONSIN

WISCONSIN 53081

**PROPOSED** 

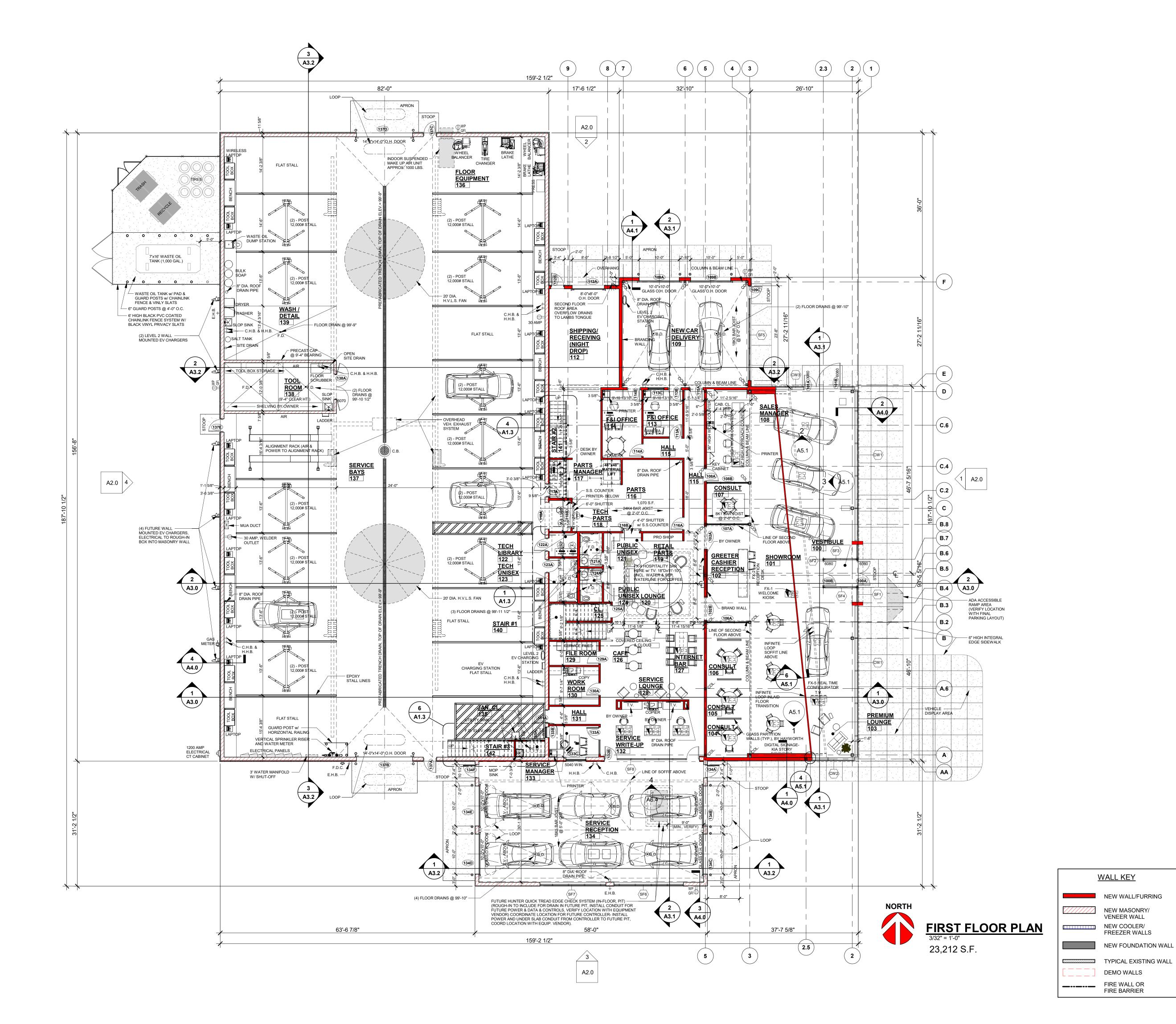
OR:

"COPYRIGHT NOTICE" This design, drawing and detail is the copyrighted property of KELLER, INC. No part hereof shall be copied, duplicated, distributed, disclosed or made available to anyone without the expressed written consent of KELLER, INC.

**REVISIONS** 

PROJECT MANAGER: B. POCH **DESIGNER:** S. KLESSIG DRAWN BY: DAH EXPEDITOR: **SUPERVISOR:** PRELIMINARY NO: P22092 CONTRACT NO: O DATE: 12.14.2023







**FOX CITIES** N216 State Road 55 P.O. Box 620 1-800-236-2534 FAX (920) 766-5004

**AUTOMOTIVE DEALERSHIP** 

711 Lois Dr. Sun Prairie, WI 53590 Kaukauna, WI 54130 PHONE (608) 318-2336 PHONE (920) 766-5795 / FAX (608) 318-2337

MILWAUKEE W204 N11509 Goldendale Rd Wausau, WI 54401 Germantown, WI 53022 PHONE (715) 849-3141 PHONE (262) 250-9710 FAX (715) 849-3181

1-800-236-2534 FAX (262) 250-9740

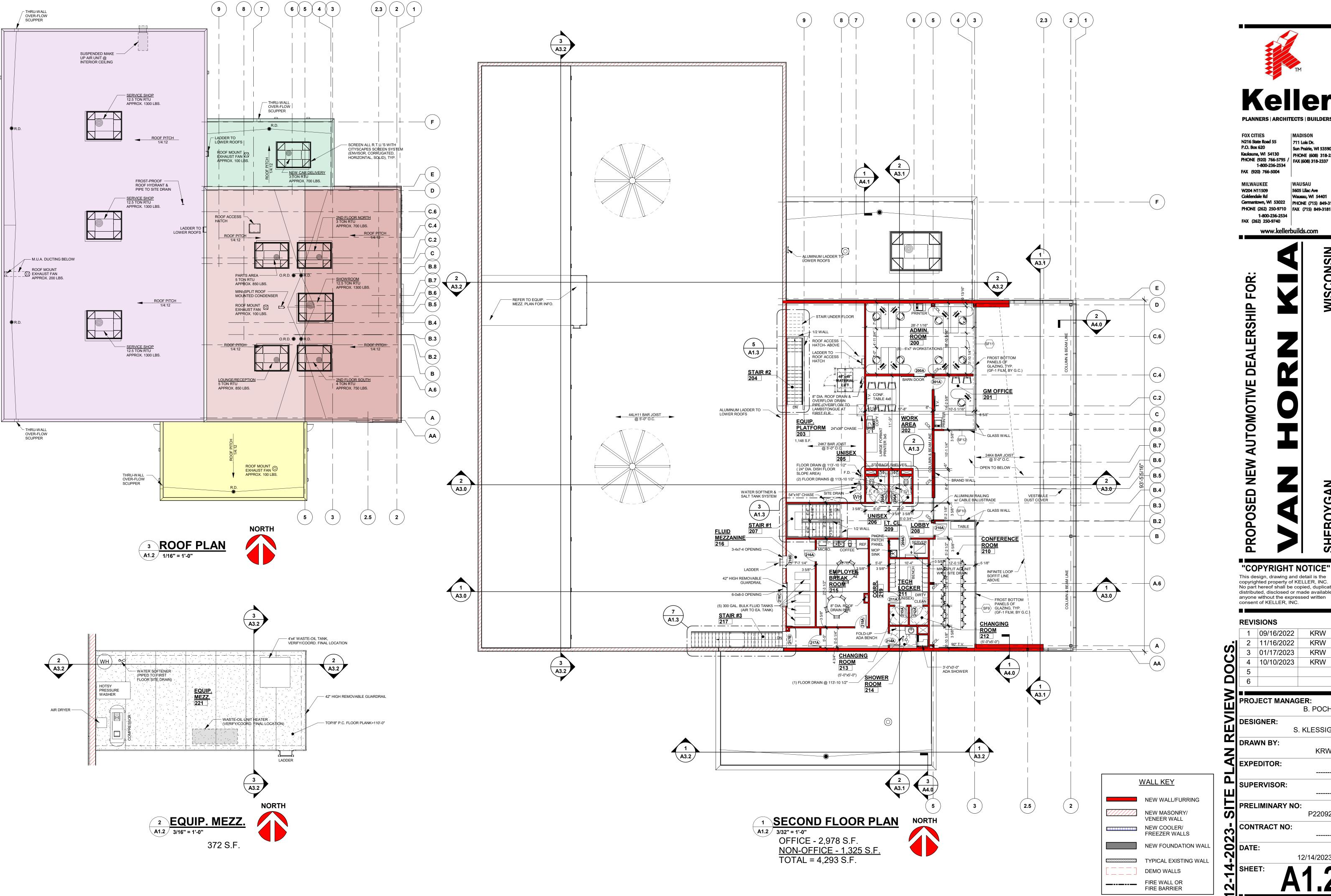
www.kellerbuilds.com

**WISCONSIN** 

**PROPOSED** "COPYRIGHT NOTICE"

This design, drawing and detail is the copyrighted property of KELLER, INC. No part hereof shall be copied, duplicated, distributed, disclosed or made available to anyone without the expressed written consent of KELLER, INC. **REVISIONS** 

	1	09/16/2022	KRW
4.5	2	11/16/2022	KRW
9	3	01/17/2023	KRW
DOCS	4	10/10/2023	KRW
O	5		
	6		
>			
<u>&gt;</u>	PRO.	JECT MANA	GER:
PLAN REVIEW			B. POCH
<u> </u>	DESI	GNER:	
		S	S. KLESSIG
	DRAV	WN BY:	
Z			KRW
A	EXPE	DITOR:	
	SUPE	RVISOR:	
SITE			
	PREL	IMINARY NO	<b>D</b> :
S			P22092
_ <u>~</u>	CON	TRACT NO:	
2			
0	DATE	:	
-2023			12/14/2023
4	SHEE	T: 🔺	<b>A A</b>
<u>                                   </u>		Λ	7 7
7			





711 Lois Dr. Sun Prairie, WI 53590 PHONE (608) 318-2336

Wausau, WI 54401 Germantown, WI 53022 PHONE (715) 849-3141 PHONE (262) 250-9710 FAX (715) 849-3181

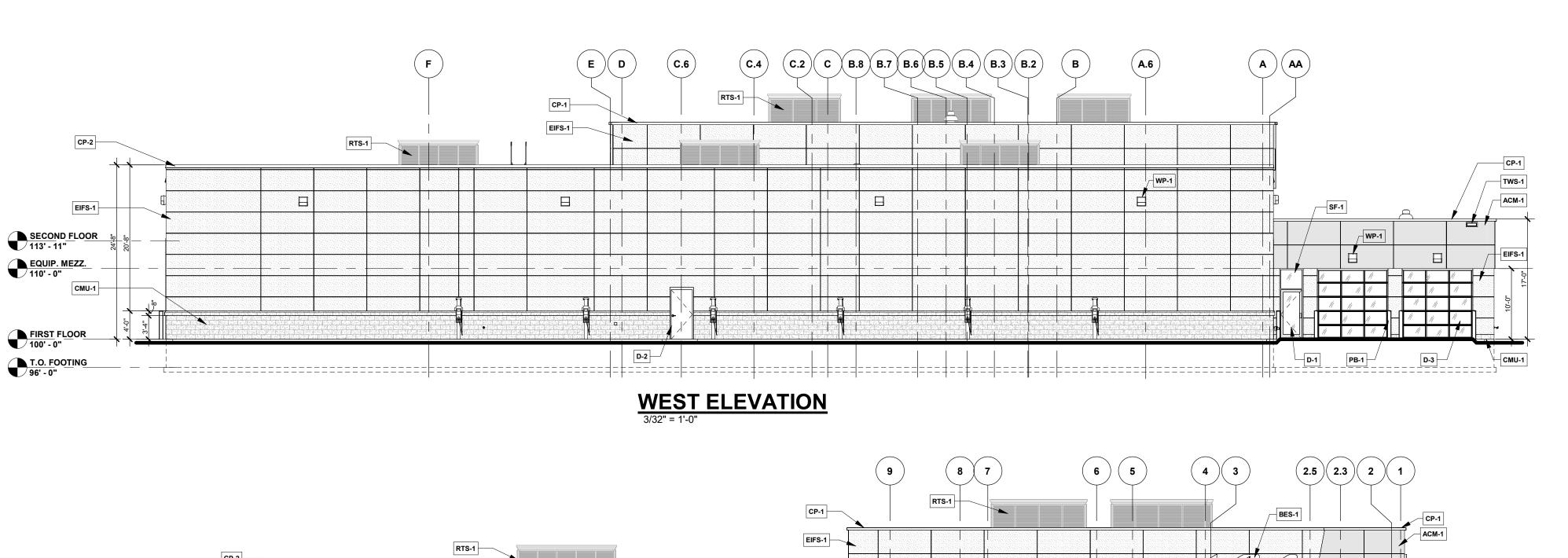
www.kellerbuilds.com

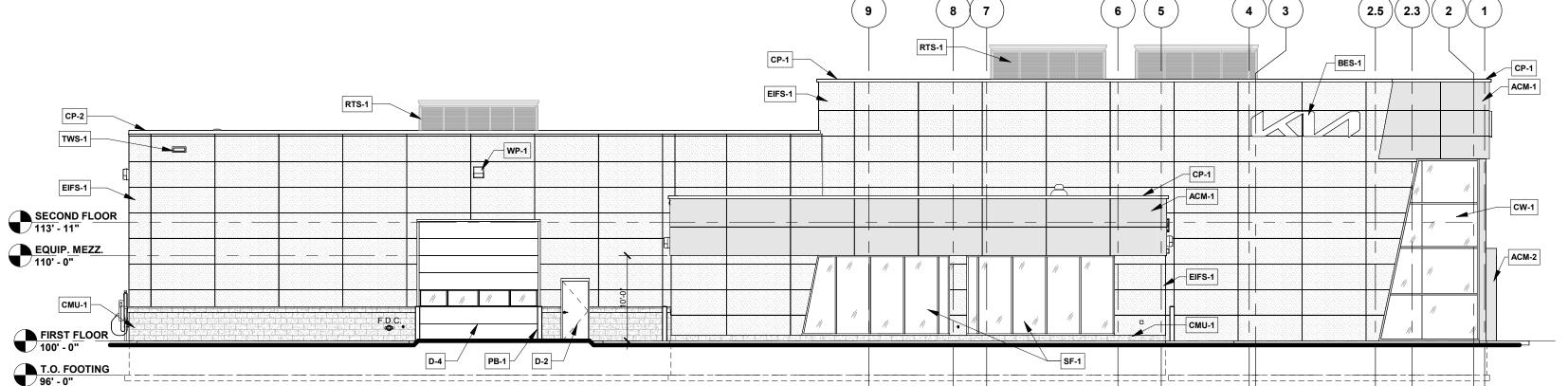
**WISCONSIN** 

"COPYRIGHT NOTICE"

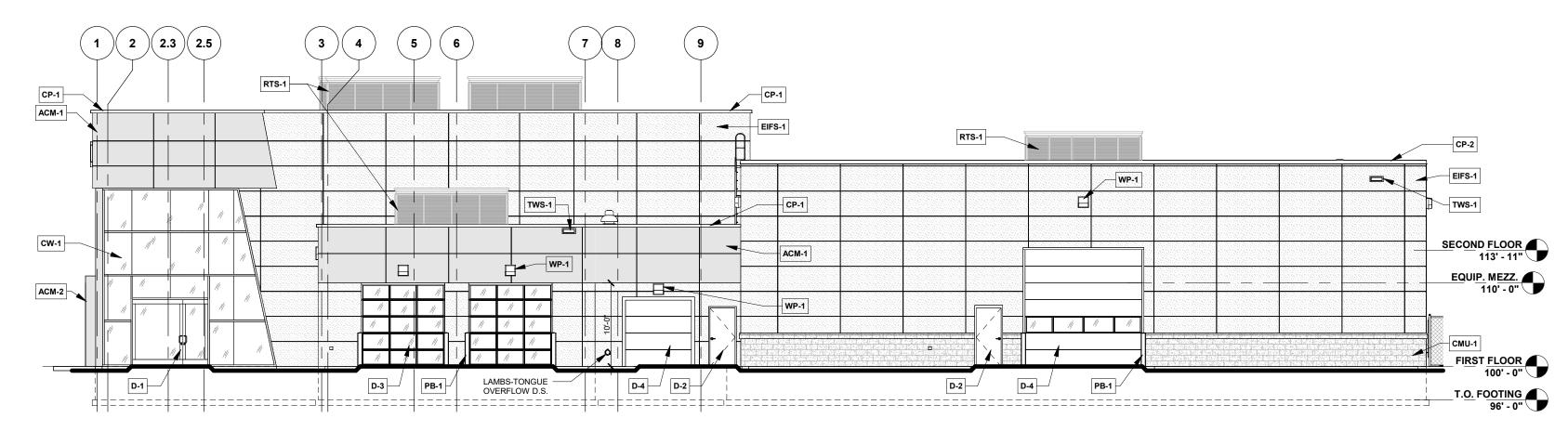
This design, drawing and detail is the copyrighted property of KELLER, INC. No part hereof shall be copied, duplicated, distributed, disclosed or made available to anyone without the expressed written consent of KELLER, INC.

		REVI	SIONS			
		1	09/16/2022	k	(RW	
	4.5	2	11/16/2022	k	(RW	
	65	3	01/17/2023	k	(RW	
	$\mathbf{S}$	4	10/10/2023	k	(RW	
	O	5				
		6				
	>					
	ΙΕV	PROJ	IECT MANA		POCH	
	REVIEW DOCS	DESIGNER:				
		DRAV	VN BY:		KRW	
	LA	EXPE	DITOR:			
	<b>TE PLAN</b>	SUPE	RVISOR:			
	SIT	PREL	IMINARY N	_	22092	
	23-	CONT	TRACT NO:			
L	-2023	DATE	:	12/14	1/2023	
	4	SHEE	T:	4		

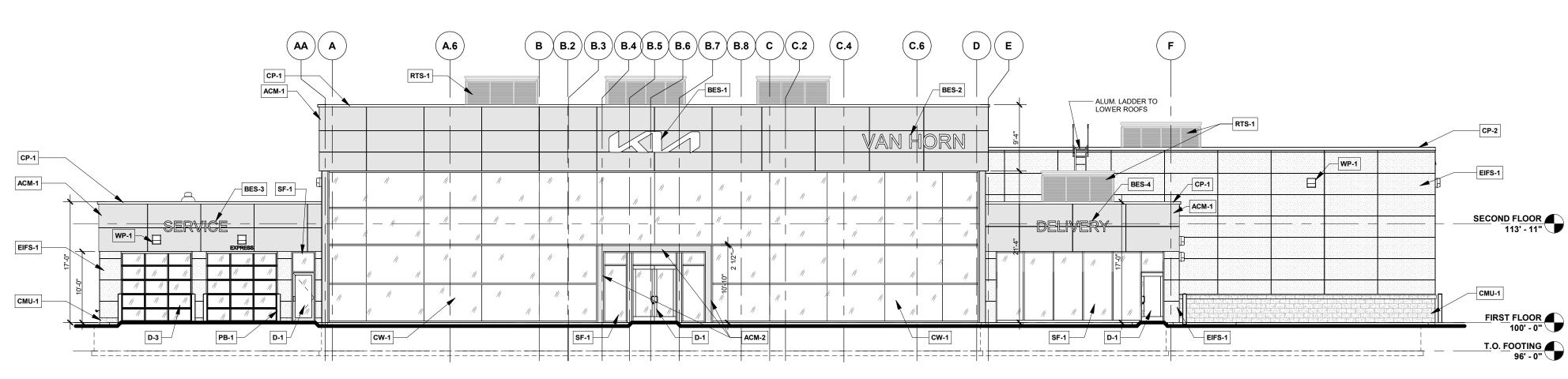




### SOUTH ELEVATION 3/32" = 1'-0"



### **NORTH ELEVATION**



EAST ELEVATION
3/32" = 1'-0"





FOX CITIES N216 State Road 55 P.O. Box 620

**EW AUTOMOTIVE DEALERSHIP FOR:** 

MADISON 711 Lois Dr. Sun Prairie, WI 53590 Kaukauna, WI 54130 PHONE (920) 766-5795 / 1-800-236-2534 FAX (920) 766-5004

MILWAUKEE W204 N11509 Goldendale Rd
Germantown, WI 53022
PHONE (262) 250-9710
Wausau, WI 54401
PHONE (715) 849-3141
FAX (715) 849-3181 1-800-236-2534 FAX (262) 250-9740

www.kellerbuilds.com

WISCONSIN

PROPOSED "COPYRIGHT NOTICE"

This design, drawing and detail is the copyrighted property of KELLER, INC. No part hereof shall be copied, duplicated, distributed, disclosed or made available to anyone without the expressed written consent of KELLER, INC.

	REVI	SIONS	
	1	09/16/2022	KRW
40	2	11/16/2022	KRW
	3	01/17/2023	KRW
$\mathcal{O}$	4	10/10/2023	KRW
DOCS	5		
	6		
>			
EVIEW	PROJ	ECT MANA	GER:
			B. POC
	DESI	GNER:	
Щ		S	. KLESSI
<b>M</b>	DRAV	VN BY:	
7		5	KRV
PLAN	EVDE	DITOR:	
		DITOR.	
<u> </u>			
ш	SUPE	RVISOR:	
SIT	PREL	IMINARY NO	
S			P2209
~	CONT	RACT NO:	
2			
0	DATE		
2			40/44/000

NOTE:
REFER TO SHEET A2.1 FOR EXTERIOR FINISHES KEY NOTES & GENERAL NOTES. **CONTROL JOINT NOTE:** 

PROVIDE MASONRY CONTROL JOINTS AS RECOMMENDED BY MASONRY CONTRACTOR AND BLOCK SUPPLIER. CONTROL JOINTS NOT TO EXCEED 30'-0" MAX AND 20'-0" MIN. ALL CONTROL JOINT LAYOUTS TO BE REVIEWED BY ARCHITECT/ ENGINEER AT TIME OF CONSTRUCTION/ SHOP DRAWING SUBMITTAL. ALL ELEVATIONS AND LAYOUT ARE BASE ON STANDARD MODULAR BLOCK SIZES. CONTRACTOR RESPONSIBLE FOR ANY ADJUSTMENTS IN SIZES REQUIRED IF THEY CHANGE MATERIAL SIZES.

CURTAINWALL/ STOREFRONT NOTE: PROVIDE PREFINISHED ALUMINUM SLIP HEAD TO MATCH ALUMINUM STOREFRONT/ CURTAIN WALL SYSTEM. PROVIDE PREFINISHED EXTRUDED ALUMINUM-THERMALLY BROKEN SILL FLASHING WITH END DAMS. INSTALL WITH A POSITIVE SLOPE AWAY FROM INTERIOR AND SET IN SEALANT PER MANUFACTURER'S WRITTEN

PROVIDE ALL SHIMS, SEALANT & BACKER ROD PER MANUFACTURER'S SPECIFICATIONS.

SHEATHING FASTENER NOTE:

FASTEN ALL WOOD-BASED PANELS TO COLD-FORM FRAMING W/ SELF-TAPPING CORROSION RESISTANT SCREWS. PNEUMATICALLY DRIVEN PINS FOR WOOD-BASED PANEL ATTACHMENT WILL NOT BE ACCEPTED.

MASONRY PRICE TO INCLUDE DRY-BLOCK W/ INTEGRAL WATER REPELLENT - RHEOPEL XP.

KEY NOTE	MATERIAL SUMMARY	KEY NOTE	MATERIAL SUMMARY	KEY NOTE	MATERIAL SUMMARY	KEY NOTE	MATERIAL SUMMARY
ACM-1	METAL PANEL (A.C.M.):  MANUFACTURER: ALPOLIC  MATERIAL: COMPLETE RAIN SCREEN ACM SYSTEM (ALPOLIC / FR)  COLOR: TOB BLACK  LOCATION: KIA FACADE, REFER TO EXTERIOR ELEVATIONS	CP-2	MTL. WALL COPING (PRE-FINISHED):  MFR: UNI-CLAD, PAC-CLAD OR EQUAL  STYLE: PRE-FINISHED MTL. COPING SYSTEM  FINISH/COLOR: FINISH & COLOR TO MATCH ADJACENT WALL COLOR  LOCATION: EXTERIOR WALLS, REFER TO PLANS & ELEVATIONS	D-2	HOLLOW METAL DOOR INSUL (W/ GLAZING AS NOTED/SHOWN):  STYLE: HOLLOW METAL, INSULATED, PAINTED, REFER TO DOOR SCHEDULE & ELEVATIONS  PAINT COLOR: EXTERIOR DOOR & FRAME TO MATCH ADJACENT EXTERIOR WALL COLOR. INTERIOR DOOR & FRAME TO MATCH ADJACENT INTERIOR WALL COLOR. (VERIFY PRIOR TO PAINTING)  LOCATION: EXTERIOR, REFER TO PLANS & ELEVATIONS	BES-1	BUILDING EXTERIOR SIGNAGE: (BY OWNER)  MANUFACTURER: PATTISON SIGN GROUP  STYLE/TYPE: KIA SYMBOL/LETTERS  POWER REQUIREMENTS: POWER IS REQUIRED, REFER TO ELECTRICAL DRAWINGS. COORDINATE W/ OWNER AND SIGNAGE VENDOR.  NOTE: CONTRACTOR TO PROVIDE REQUIRED BLOCKING (BLOCKING TO BE PAINTED, WHERE EXPOSED, TO MATCH WALL PANEL COLOR) INSTALL ACCESS PANELS AT LOCATIONS WHERE NEEDED, REFER TO PLANS.
ACM-2	METAL PANEL (A.C.M.):  MANUFACTURER: ALPOLIC  MATERIAL: COMPLETE RAIN SCREEN ACM SYSTEM (ALPOLIC / FR)  COLOR: BSX SILVER METALLIC  LOCATION: KIA ENTRY PORTAL, REFER TO EXTERIOR ELEVATIONS	TWS-1	THRU-WALL OVERFLOW SCUPPER SYSTEM:  TYPE: PRE-FINISHED METAL  FINISH/COLOR: FINISH & COLOR TO MATCH ADJACENT WALL COLOR  LOCATION: EXTERIOR - REFER TO ELEVATIONS	D-3	OVERHEAD DOOR INSUL- ALUM. W/ GLAZING:  MANUFACTURER: T.B.D.  STYLE: ALUMINUM W/ INSUL. GLAZING  GLAZING: INSULATED, TEMPERED, CLEAR, LOW IRON  FINISH/COLOR: CLEAR ANODIZED	BES-2	DEALER NOTE: EXTERIOR SIGNAGE IS PURCHASED BY DEALER & INSTALLED BY SIGN MFR. VENDOR.  BUILDING EXTERIOR SIGNAGE: (BY OWNER)  MANUFACTURER: PATTISON SIGN GROUP  STYLE/TYPE: 'DEALER NAME' SIGNAGE
EIFS-1	MANUFACTURER: DRYVIT SYSTEMS, INC.  COLOR: TO MATCH BM (BENJAMIN MOORE) HC-169 CONVENTRY GRAY  SYSTEM/TYPE: OUTSULATION PLUS MD, EIFS W/ MOISTURE DRAINAGE (DRYVIT 'DEMANDIT ADVANTAGE' ARCHITECTURAL COATING KIAM 03 1413 S APPLIED	CW-1	ALUMINUM CURTAINWALL SYSTEM:  MFR: KAWNEER  STYLE: 1600-2, STRUCTURAL SILICONE GLAZING AT VERTICAL MULLIONS, EXPRESSED CLEAR ANODIZED FRAME AT HORIZONTAL MULLIONS  GLAZING: 1" INSULATED, CLEAR, LOW IRON  FINISH/COLOR: CLEAR ANODIZED, CLASS I  LOCATION: EXTERIOR WALLS, REFER TO PLANS & ELEVATIONS		D-4  OVERHEAD DOOR INSUL- PREFINISHED/PAINTED (WITH 1-ROW OF GLAZING AS INDICATED IN ELEVATION):  MANUFACTURER: OVERHEAD DOOR COMPANY OR EQUAL STYLE: REFER TO DOOR SCHEDULE & ELEVATIONS  COLOR: TO MATCH OR PAINTED TO MATCH BENJAMIN MOORE COLOR: BM		POWER REQUIREMENTS: POWER IS REQUIRED, REFER TO ELECTRICAL DRAWINGS. COORDINATE W/ OWNER AND SIGNAGE VENDOR.  NOTE: CONTRACTOR TO PROVIDE REQUIRED BLOCKING (BLOCKING TO BE PAINTED, WHERE EXPOSED, TO MATCH WALL PANEL COLOR) INSTALL ACCESS PANELS AT LOCATIONS WHERE NEEDED, REFER TO PLANS.  DEALER NOTE: EXTERIOR SIGNAGE IS PURCHASED BY DEALER & INSTALLED BY SIGN MFR. VENDOR.
OVER DRYVIT 'FINESSE' SPECIALTY FINISH TEXTURE KIAM 03 1036 S INCORPORATING DRYVIT 'STRATOTONE' HIGH PERFORMANCE COLORANT (S)  LOCATION: EXTERIOR, REFER TO PLANS & ELEVATIONS	SF-1	ALUMINUM STOREFRONT SYSTEM:  MER: KAWNEER TRIEAB 451T (BASIS OF DESIGN)		HC-169 CONVENTRY GRAY.  LOCATION: EXTERIOR, REFER TO PLANS & ELEVATIONS	BES-3	BUILDING EXTERIOR SIGNAGE: (BY OWNER)  MANUFACTURER: PATTISON SIGN GROUP	
CMU-1	SPLIT-FACE CMU (COLOR INTEGRAL):  SUPPLIER: COUNTY MATERIALS  COLOR: AS SELECTED FROM MFR. FULL RANGE  MORTAR: COLOR TO MATCH MASONRY SELECTION  LOCATION: EXTERIOR WALLS, REFER TO PLANS & ELEVATIONS		MFR: KAWNEER TRIFAB 451T (BASIS OF DESIGN)  STYLE: 2"X4" STOREFRONT FRAMING  GLAZING: 1" INSULATED, CLEAR, LOW IRON  FINISH/COLOR: CLEAR ANODIZED, CLASS I  LOCATION: EXTERIOR WALLS, REFER TO PLANS & ELEVATIONS	PB-1  PIPE BOLLARD (W/ PV.C. COVER):  BOLLARD: STL. CONC. FILLED, REFER TO PLANS, NOTES, & DETAILS.  PVC COVER MFR: T.B.D.  COLOR: TBD  WALL PACK LIGHT FIXTURE		STYLE/TYPE: 'SERVICE' SIGNAGE  POWER REQUIREMENTS: POWER IS REQUIRED, REFER TO ELECTRICAL DRAWINGS. COORDINATE W/ OWNER AND SIGNAGE VENDOR.  NOTE: CONTRACTOR TO PROVIDE REQUIRED BLOCKING (BLOCKING TO BE PAINTED, WHERE EXPOSED, TO MATCH WALL PANEL COLOR) INSTALL ACCESS PANELS AT LOCATIONS WHERE NEEDED, REFER TO PLANS.  DEALER NOTE: EXTERIOR SIGNAGE IS PURCHASED BY DEALER & INSTALLED BY SIGN MFR. VENDOR.	
A.C.M. COPING SYSTEM (WALL COPING)  MFR: ALPOLIC  COLOR: COLOR TO MATCH ADJACENT WALL ACM COLOR  SYSTEM/ TYPE: DRY JOINT SYSTEM (RAIN-SCREEN)  LOCATION: EXTERIOR WALLS - COPING WHERE ACM IS LOCATED - REFER TO PLANS AND ELEVATIONS	D-1	ALUMINUM ENTRANCE W/ INSUL. GLAZING:  MANUFACTURER: KAWNEER 350 OR EQUAL  STYLE: REFER TO DOOR SCHEDULE & ELEVATIONS (MED. STILE)		REFER TO REFLECTED CEILING PLAN. COLOR: BLACK	BES-4	BUILDING EXTERIOR SIGNAGE: (BY OWNER)	
		GLAZING: 1" INSULATED, TEMPERED, CLEAR, LOW IRON  COLOR: CLEAR ANODIZED  LOCATION: EXTERIOR, REFER TO PLANS & ELEVATIONS	RTS-1	ROOF TOP UNIT SCREENS- PRE-MANUFACTURED (ON-UNIT MOUNTED):  MANUFACTURER: CITYSCAPES  STYLE: ENVISOR, HORIZONTAL 7.2 RIBBED, SOLID  COLOR: PRE-FINISHED, POWDER COATED, SHADOW GRAY (VERIFY).  LOCATION: EXTERIOR, ROOF TOP UNIT SCREENS- REFER TO ROOF PLAN		MANUFACTURER: PATTISON SIGN GROUP  STYLE/TYPE: 'DELIVERY' SIGNAGE  POWER REQUIREMENTS: POWER IS REQUIRED, REFER TO ELECTRICAL DRAWINGS. COORDINATE W/ OWNER AND SIGNAGE VENDOR.  NOTE: CONTRACTOR TO PROVIDE REQUIRED BLOCKING (BLOCKING TO BE PAINTED, WHERE EXPOSED, TO MATCH WALL PANEL COLOR) INSTALL ACCESS PANELS AT LOCATIONS WHERE NEEDED, REFER TO PLANS.	



**FOX CITIES** N216 State Road 55 P.O. Box 620 1-800-236-2534 FAX (920) 766-5004

MADISON 711 Lois Dr. Sun Prairie, WI 53590 Kaukauna, WI 54130 PHONE (608) 318-2336 PHONE (920) 766-5795 / FAX (608) 318-2337

MILWAUKEE W204 N11509 Goldendale Rd 1-800-236-2534 FAX (262) 250-9740

5605 Lilac Ave Wausau, WI 54401 Germantown, WI 53022 PHONE (715) 849-3141 PHONE (262) 250-9710 FAX (715) 849-3181

www.kellerbuilds.com



**AUTOMOTIVE DEALERSHIP FOR:** 

EW

# PROPOSED "COPYRIGHT NOTICE"

This design, drawing and detail is the copyrighted property of KELLER, INC. No part hereof shall be copied, duplicated, distributed, disclosed or made available to anyone without the expressed written consent of KELLER, INC.

**REVISIONS** 

PROJECT MANAGER: B. POCH DESIGNER: S. KLESSIG **DRAWN BY:** KRW **EXPEDITOR:** SUPERVISOR: PRELIMINARY NO: P22092 CONTRACT NO:

O DATE:

12/14/2023











FOX CITIES
N216 State Road 55
P.O. Box 620
Kaukauna, WI 54130
PHONE (920) 766-5795 /
1-800-236-2534
FAX (920) 766-5004

MADISON
711 Lois Dr.
Sun Prairie, WI 53590
PHONE (608) 318-2336
FAX (608) 318-2337

Goldendale Rd
Germantown, WI 53022
PHONE (262) 250-9710
1-800-236-2534
FAX (262) 250-9740

Wausau, WI 54401
PHONE (715) 849-3141
FAX (715) 849-3181

www.kellerbuilds.com

WISCONSIN

"COPYRIGHT NOTICE"

This design, drawing and detail is the copyrighted property of KELLER, INC. No part hereof shall be copied, duplicated, distributed, disclosed or made available to anyone without the expressed written consent of KELLER, INC.

**REVISIONS** 

PROPOSED

**NEW AUTOMOTIVE DEALERSHIP FOR:** 

PROJECT MANAGER: B. POCH DESIGNER: S. KLESSIG DRAWN BY: KRW EXPEDITOR: **SUPERVISOR:** PRELIMINARY NO: P22092 CONTRACT NO:

O DATE:

12/14/2023