





Our local Airport is jointly owned and operated by City of Salida & County, in operation since 1974



3 FTE, employees of the County.

9 member Advisory Board, with reps appointed by Salida & County



KANK serves ~10,000 ops/year

\$7+ mill annual economic impact (2018, CDOT est)

Economic Impacts of ANK

The 2020 Colorado Aviation Economic Impact Study (CEIS) measured the economic impacts of all airports in the state. Harriet Alexander Field is one of 56 general aviation airports contributing to the state's aviation economic impacts. The components that comprise the total economic impacts for APK are summarized below. Visit the project website to learn more about the methodology used to determine the economic impacts of APK and all other Colorado airports.



CDOT, Colorado Aviation Economic Impact Study, 2020



Annual operating budget averages \$550-600k per year



Capital improvement budget ranges \$440k-\$1million per year, all dependent upon the project(s) being implemented



Funding contributions shared 50:50 between Salida & County

CDOT Airport of the Year!





Critical Airport Operations

Harriet Alexander Field played a crucial role in **aerial firefighting efforts** during the 2019 9,000-acre **Decker Fire**, with as many as 15 firefighting aircraft on the field during the height of operations, providing an estimated **12,000 gallons of fuel sales**for these aircraft within a month

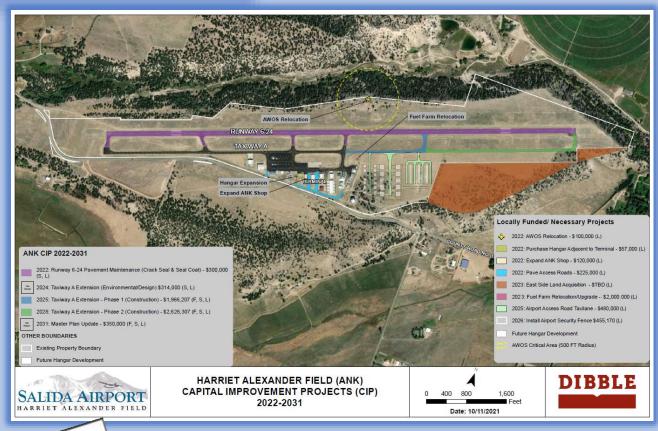




The airport also supports
emergency medical response
services, providing refueling for
medical helicopter/air ambulance
services including Reach Air
Medical and Flight for Life



Major Capital Improvements Completed



		aP	ORT	
		DA AIRP	4 (400)	
	April	Charles Ann	3	
,		A		1

\$Millions in federal & state grant funding secured in last 5 years

	en e
Year	Significant Capital Projects Completed
2019	Airport overlay. Land acquisition to support runway
2020	Taxiway alpha and apron rehab. Beacon light tower.
2022	Runway rehab. New taxi lanes in hangar infrastructure and paved service road. Purchased terminal hangar
2023	Purchased 13 acres at SW of airport to support future runway extension. Upgraded Automated Weather Observation System (AWOS). Repaved Taxiway Alpha.
2024	Initiated replacement and relocation of >40 year old fuel farm tanks. Commenced design work for Taxiway Alpha extension – Phase I.

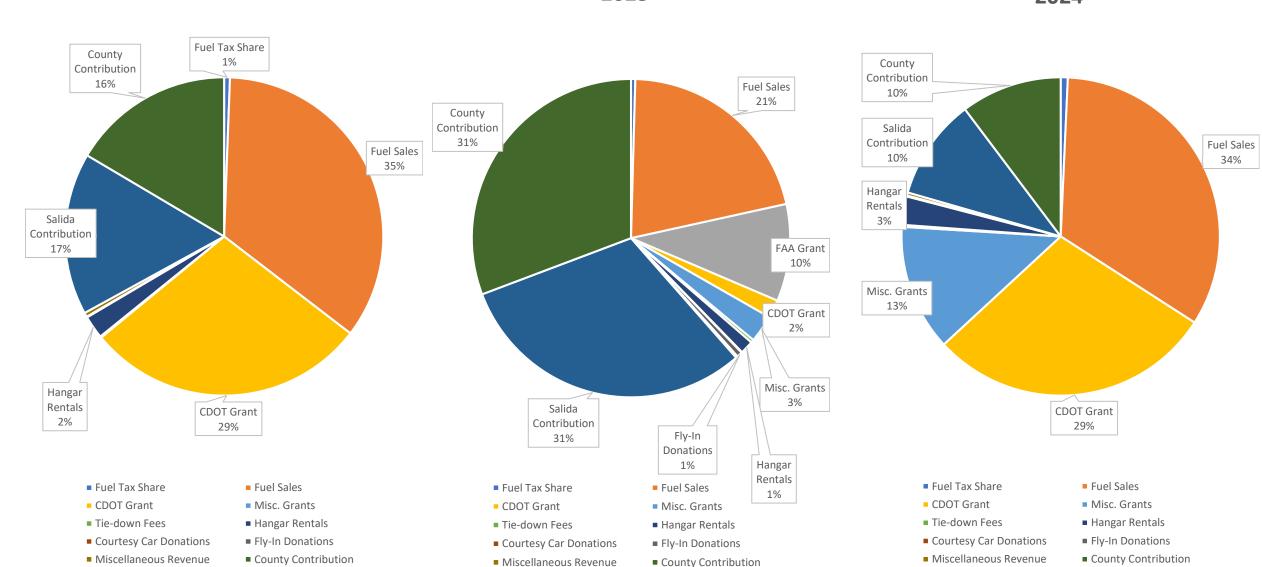
Airport Revenues Overview



Airport Revenue Sources - 2022

Airport Revenue Sources - 2023

Airport Revenue Sources - 2024

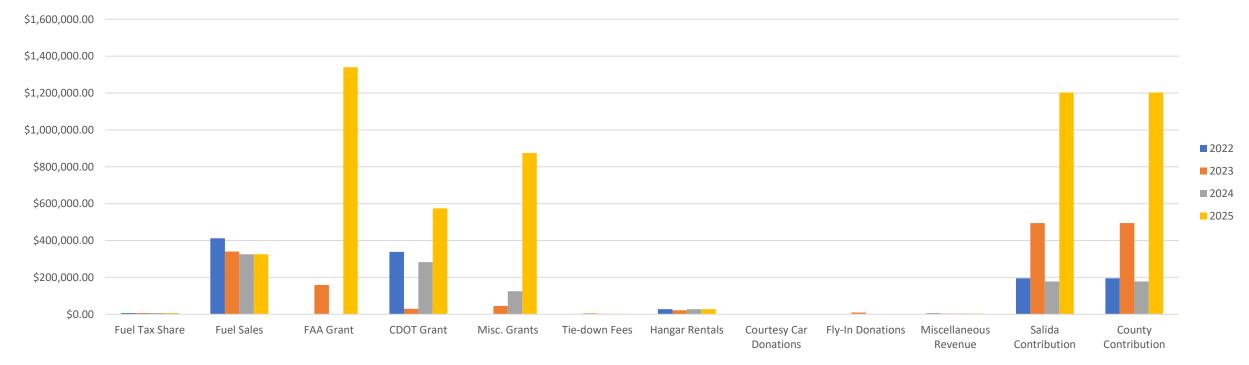


Airport Revenues Overview



- **Revenues Generated From:**
- Fuel Sales: ~25%-35% of all revenue funds; 85-90% of earned revenues (\$325,000 \$421,000/year)
- Local Funding: 20%-62% of all revenue funds from County and City contributions (\$200,000 \$2.6mill/year, varies based on cost of capital projects split 50/50 between County and Salida)
- Grants: 15%-30% of all revenue funds from FAA, CDOT, DOLA, etc. grant awards (\$165,000 \$2.5mill, varies based on capital projects)
- Hangar Rentals: 1-2% of all revenue funds (~\$28,000/year) & Misc: Tie-down fees, donations, oil sales. Business plan being updated now to optimize ROI on infrastructure expansion plans.

KANK Revenue Sources, 2022-2024; forecasted for 2025



Airport Expenses Overview



Supplies

Fuel Purchase

(COGS)

20%

Utilities

2% Insurance

1%

Maintenance

Expenses Invested In:

- Capital Improvements: 49-64% of all expense (\$569,000 \$985,000/year)
- **Fuel Purchase for Resale**: 14%-22% of all expense (\$221,000 \$295,000/year)
- Personnel Salaries & Staffing Overhead: 11-19% of all expense (\$152,000 \$218,000/year)



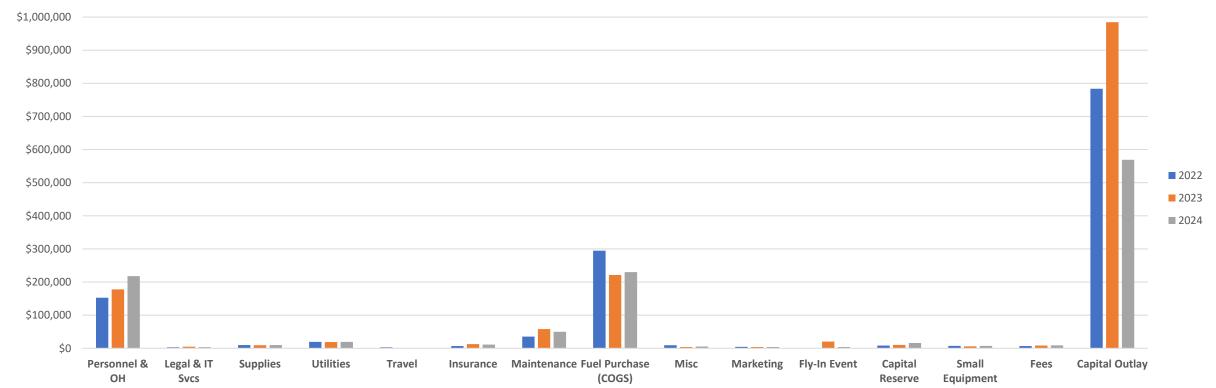
Airport Expenses Overview

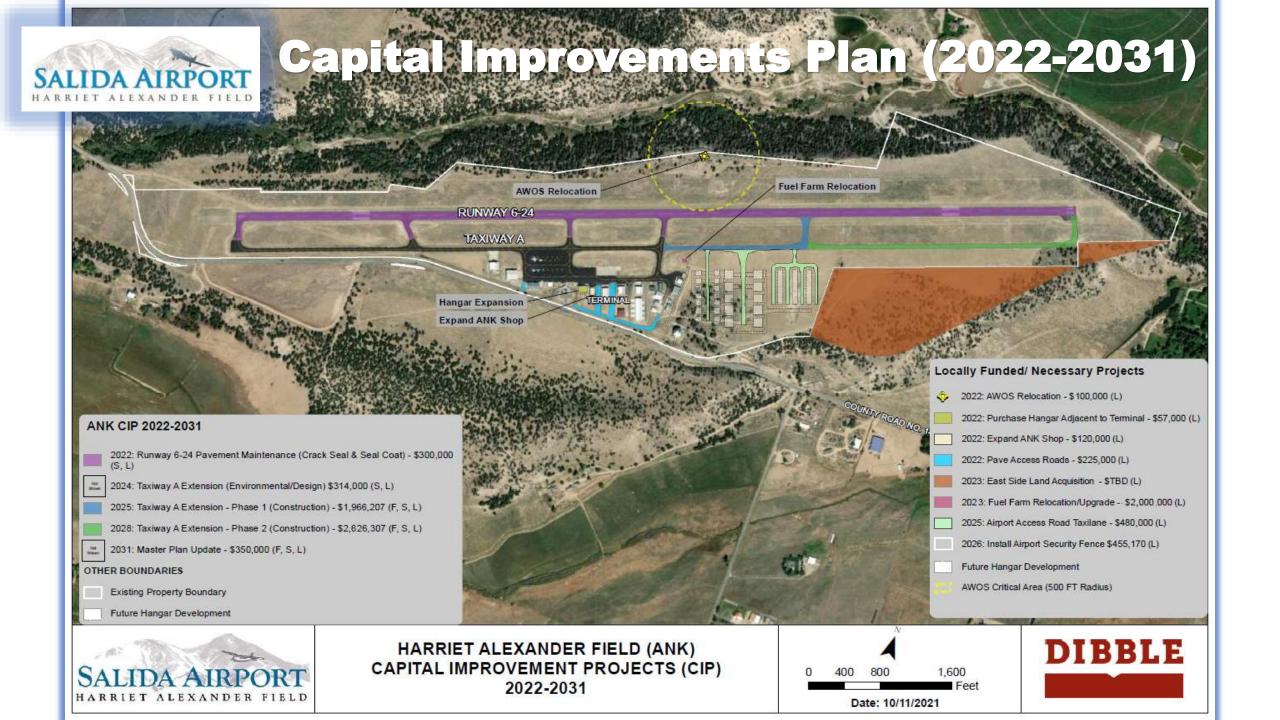


Expenses Invested In:

- Capital Improvements: 49-64% of all expense (\$569,000 \$985,000/year)
- Fuel Purchase for Resale: 14%-22% of all expense (\$221,000 \$295,000/year)
- Personnel Salaries & Staffing Overhead: 11-19% of all expense (\$152,000 \$218,000/year)







Capital Improvement Priorities Forecasting

rport Capital Projects - Estimate	d Costs													
Project	FAA	Entitlements	D	OLA Grant		CO Discretionary						tal Funding		Project Cost
	•					202.500		45.700	۸	45.700		244.000	_	244.000
, ,	\$		_	425.000	\$	282,600	_		_				_	314,000
Fuel Farm Design			т .		_		7		_		Ş		_	250,000
	\$	-	Ş	125,000	Ş	282,600	Ş	78,200	Ş	78,200		2024 Total	Ş	564,000
Fuel Farm Construction			\$	875,000			\$	537,500	\$	537,500	\$	1,950,000	\$	1,950,000
Taxiway A Phase 1 Construction	\$	905,158			\$	50,286	\$		_		\$			
BIL Taxiway A	\$	435,000			\$						\$	483,333		
Overmatch Taxiway A	\$	-			\$	500,000	\$	27,778	\$	27,778	\$	555,556		
Hangar Access	\$	-			\$	-	\$	400,000	\$	400,000	\$	800,000	\$	2,844,620
Hangar Infrustructure					\$	-	\$	200,000	\$	200,000	\$	400,000	\$	400,000
	\$	1,340,158	\$	875,000	\$	574,452	\$	1,202,505	\$	1,202,505		2025 Total	\$	5,194,620
			T	otal DOLA Grant	То	otal CO Discretionary		Local		Local		_		
	\$	1,340,158	\$	1,000,000	\$	857,052	\$	1,280,705	\$	1,280,705	\$	5,758,620		
					Te	STALEAA CDOT DOLA	1		To	tal Local				
					_		-		-					
					ې		•		٧		_			
	Project Taxiway A Design Environmental Fuel Farm Design Fuel Farm Construction Taxiway A Phase 1 Construction BIL Taxiway A Overmatch Taxiway A Hangar Access	Project FAA Taxiway A Design Environmental \$ Fuel Farm Design \$ Fuel Farm Construction Taxiway A Phase 1 Construction \$ BIL Taxiway A \$ Overmatch Taxiway A \$ Hangar Access \$ Hangar Infrustructure \$ Er	Taxiway A Design Environmental \$ - Fuel Farm Design \$ - Fuel Farm Construction Taxiway A Phase 1 Construction \$ 905,158 BIL Taxiway A \$ 435,000 Overmatch Taxiway A \$ - Hangar Access \$ - Hangar Infrustructure \$ 1,340,158 Total FAA Entitlements	Project FAA Entitlements Description Taxiway A Design Environmental \$ - Fuel Farm Design \$ \$ - \$ \$ Fuel Farm Construction \$ 905,158 BIL Taxiway A Phase 1 Construction \$ 905,158 BIL Taxiway A \$ 435,000 Overmatch Taxiway A \$ - Hangar Access \$ - Hangar Infrustructure \$ 1,340,158 \$ \$ Total FAA Entitlements	Project FAA Entitlements DOLA Grant Taxiway A Design Environmental \$ - Fuel Farm Design \$ 125,000 \$ - \$ 125,000 Fuel Farm Construction \$ 875,000 Taxiway A Phase 1 Construction \$ 905,158 BIL Taxiway A \$ 435,000 Overmatch Taxiway A \$ - Hangar Access \$ - Hangar Infrustructure Total FAA Entitlements Grant	Project FAA Entitlements DOLA Grant	Project FAA Entitlements DOLA Grant CO Discretionary	Project FAA Entitlements DOLA Grant CO Discretionary Co Disc	Project FAA Entitlements DOLA Grant CO Discretionary Salida - Local Contribution	Project FAA Entitlements DOLA Grant CO Discretionary Contribution Co Contribution Co Contribution Co Contribution Co Contribution Co Co Co Co Contribution Co	Project FAA Entitlements DOLA Grant CO Discretionary Countribution Countribution	Project FAA Entitlements DOLA Grant CO Discretionary Salida - Local Contribution Total FAA Entitlements DOLA Grant CO Discretionary Countribution Total FAA Entitlements S	Project FAA Entitlements DOLA Grant CO Discretionary County-Local Contribution Contribution Total Funding	Project FAA Entitlements DOLA Grant CO Discretionary Contribution Contribution Contribution Total Funding

Fiscal Year	Planned Capital Improvement Projects	
2024	Finalize Fuel Farm design and engineering. Taxiway Alpha Phase 1 design and engineering.	
2025	Construct and Activate Fuel Farm. Taxiway Alpha Phase 1 Construction. Hangar Access infrastructu construction. East land acquisition.	re
2026	Perimeter Fencing/Wildlife Fencing Upgrades. Airport Workshop Expansion.	WELL STORY
2027	(None planned)	SALIDA A
2028	Taxiway Alpha Phase 2 Construction.	HARRIET ALEX

