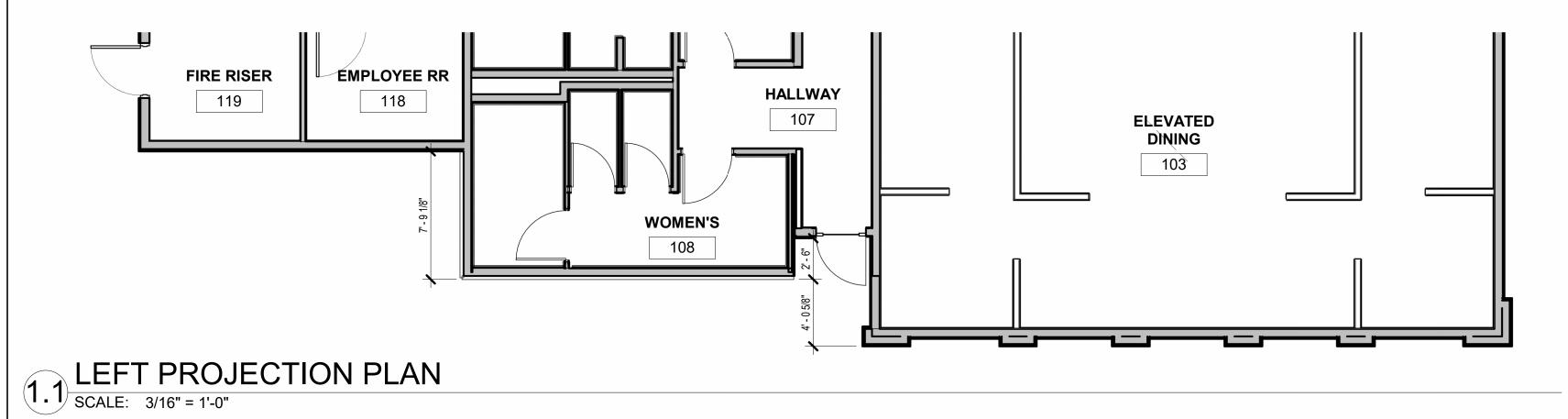


LEFT ELEVATION SURFACE GROSS AREA			
MATERIAL TYPE	AREA	RATIO	
BR-01	555 SF	27%	
BR-02	372 SF	18%	
BR-03	102 SF	5%	
GL-01	307 SF	15%	
MT-01	195 SF	10%	
ST-01	506 SF	25%	
TOTAL: 6	2038 SF	100%	

	LEFT ELEVATION SURFACE NET AREA		
	MATERIAL TYPE	AREA	RATIO
	BR-01	555 SF	32%
	BR-02	372 SF	22%
· · ·	BR-03	102 SF	6%
VS,	MT-01	195 SF	11%
	ST-01	506 SF	29%
	TOTAL: 5	1731 SF	100%

1 EXTERIOR - LEFT ELEVATION - SOUTHWEST SCALE: 3/16" = 1'-0"





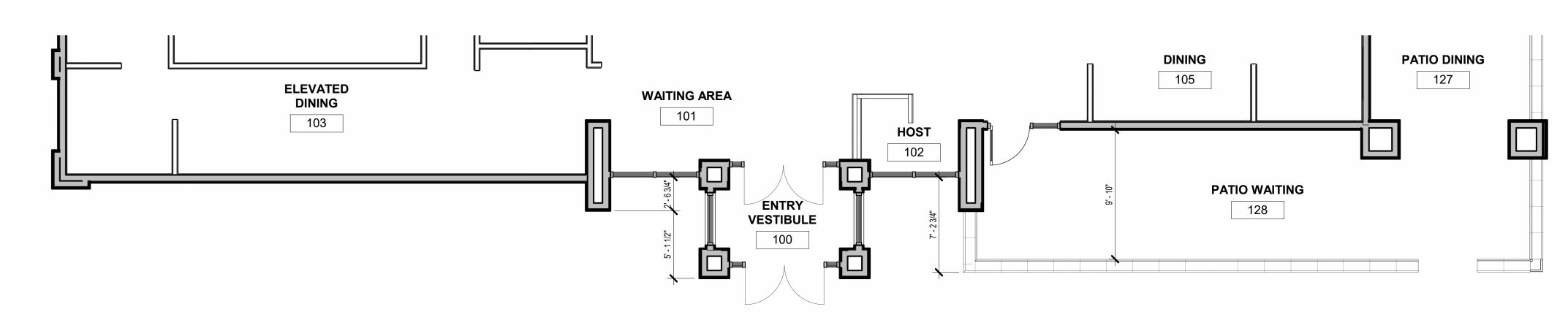
BR-02 BR-03	36 SF 238 SF	1% 9%
GL-01	870 SF	31%
MT-01	265 SF	10%
ST-01	635 SF	23%
TOTAL: 6	2772 SF	100%
FRONT ELE	EVATION SURFAC	
FRONT ELE		
	EVATION SURFAC	E NET AREA
	EVATION SURFAC	E NET AREA
MATERIAL TYPE	EVATION SURFAC AREA	E NET AREA RATIO
MATERIAL TYPE BR-01	EVATION SURFAC AREA 727 SF	E NET AREA RATIO 38%
MATERIAL TYPE BR-01 BR-02	AREA 727 SF 36 SF	E NET AREA RATIO 38% 2%

FRONT ELEVATION SUFACE GROSS AREA

MATERIAL TYPE

TOTAL: 5

2 EXTERIOR - FRONT ELEVATION - SOUTHEAST SCALE: 3/16" = 1'-0"



FRONT PROJECTION PLAN

SCALE: 3/16" = 1'-0"

PROJECT CONTACT INFORMATION

CONQUEST

ARCHITECTURE

DESIGN & DEVELOPMENT, LLC

07/31/2025

DO NOT SCALE DRAWINGS CONTRACTOR TO VERIFY

ALL EXISTING CONDITIONS AND DIMENSIONS-NOTIFY ARCHITECT

OF ANY DISCREPANCIES PRIOR

TO BEGINNING CONSTRUCTION

DRAWING ISSUE

NO DESCRIPTION DATE

4

EX

14901 QUORUM DRIVE

DALLAS, TEXAS 75254

SUITE 600

ARCHITECT: CONQUEST DESIGN AND DEVELOPMENT GROUP, LLC 14901 QUOROM DRIVE STE. 600 DALLAS, TEXAS 75254 PHONE: (214) 695-0290 CONTACT: DARYL ATWOOD

OWNER: GOP #3, LLC 1 COWBOYS WAY FRISCO, TEXAS 75034 CONTACT: NICHOLAS LINK PHONE: (972)-497-4854

ENGINEER: (SUBMITTING AGENT) KIMLEY-HORN AND ASSOCIATES, INC. 260 EAST DAVIS STREET, SUITE 100 MCKINNEY, TEXAS 75069 TEL. NO. (469) 301-2580 CONTACT: KÁITLIN MAHLMANN, P.E.

FACADE PLAN NOTES

1. THIS FAÇADE PLAN IS FOR CONCEPTUAL PURPOSES ONLY. ALL BUILDING PLANS REQUIRE REVIEW AND APPROVAL FROM THE BUILDING INSPECTIONS DIVISION.

2. ALL MECHANICAL EQUIPMENT SHALL BE SCREENED FROM PUBLIC VIEW. ROOFTOP MOUNTED EQUIPMENT SHALL BE SCREEDBY A PARAPET WALL OR SCREENING WALL. SCREENING WALLS SHALL BE THE SPECIFICATIONS OF THE ZONING ORDINANCE. 3. WHEN PERMITTED, EXPOSED UTILITY BOXES AND CONDUITS SHALL BE PAINTED TO MATCH THE BUILDING.

4. ALL SIGNAGE AREAS AND LOCATIONS ARE SUBJECT TO APPROVAL BY THE BUILDING INSPECTIONS DIVISION. 5. WINDOWS SHALL HAVE A MAXIMUM EXTERIOR VISIBLE REFLECTIVITY OF TEN (10) PERCENT.

6. ANY DEVIATION FROM THE APPROVED FAÇADE PLAN WILL REQUIRE RE-APPROVAL BY THE TOWN OF PROSPER.

ABBREVIATIONS LEGEND

BRICK VENEER:



SIZE: Modular, Thin (3 5/8" x 7-5/8" x 1/2") MFR: Upchurch Kimbrough – Watsontown PRODUCT: Manhattan Series - Coal KT

Cobblestone **BR-02.1** - (2-1/4" x 7-5/8" x 15/16")

BR-01.1- (3 5/8" x 3 5/8" x 1/2") BR-02 SIZE: Modular, Thin (2-1/4" x 7-5/8" x 9/16") MFR: Upchurch Kimbrough – Marion Ceramics
PRODUCT: Square Edge Vee Brick – 510




SIZE: Modular, Thin (2-1/4" x 7-5/8" x 9/16") MFR: Upchurch Kimbrough – Marion Ceramics PRODUCT: Square Edge Vee Brick – 710 Seashell BR-03.1- (2-1/4" x 7-5/8" x 15/16")

STONE VENEER:

PRODUCT: Upchurch Kimbrough – UK Blanco SIZE: Thin Veneer Limestone Flats Rocked -Sawn Top & Bottom
Cut to Size (Nominal: 8" x Random Chopped
Lengths x 1-1/2")



MT-01 (Secondary) USE: Ornamental metal as secondary material, per PD MFR: Pac-Clad PRODUCT: Pac-Tite WT Canted Fascia -Dark Bronze Anodized SIZE: 5-1/2" – 13-1/2"



MFR: CEMEX PRODUCT: Custom Color Masonry Cement – Cream 1100 SIZE: 3/8" LOCATION: BR-02, BR-03, ST-01



GR-10 MFR: CEMEX PRODUCT: Custom Color Masonry Cement – Midnight 1020 SIZE: 3/8" LOCATION: BR-01



MFR: GEOLAM PRODUCT: Extruded aluminum channels with a wood-plastic composite black finish Size: 2" x 1 1/4"

EXT. ELEVATIONS KEYNOTES

GREASE PUMP PORT CO2 REFILL PORT. GAS SUPPLY AND METER. SWITCH GEAR AND METER. WATER SUPPLY. FIRE SUPPLY LINE. NOT USED. KEY BOX FDC.

DOWNSPOUT NOZZLE

FACADE PLAN
GATES OF PROSPER - PHASE 3 J ALEXANDERS DEVAPP - 24-0112 BEING 2.06 ACRES OUT OF THE BRADLY SURVEY ABSTRACT NO. 86 TOWN, COLLIN COUNTY, TEXAS SUBMITTED: JULY 2

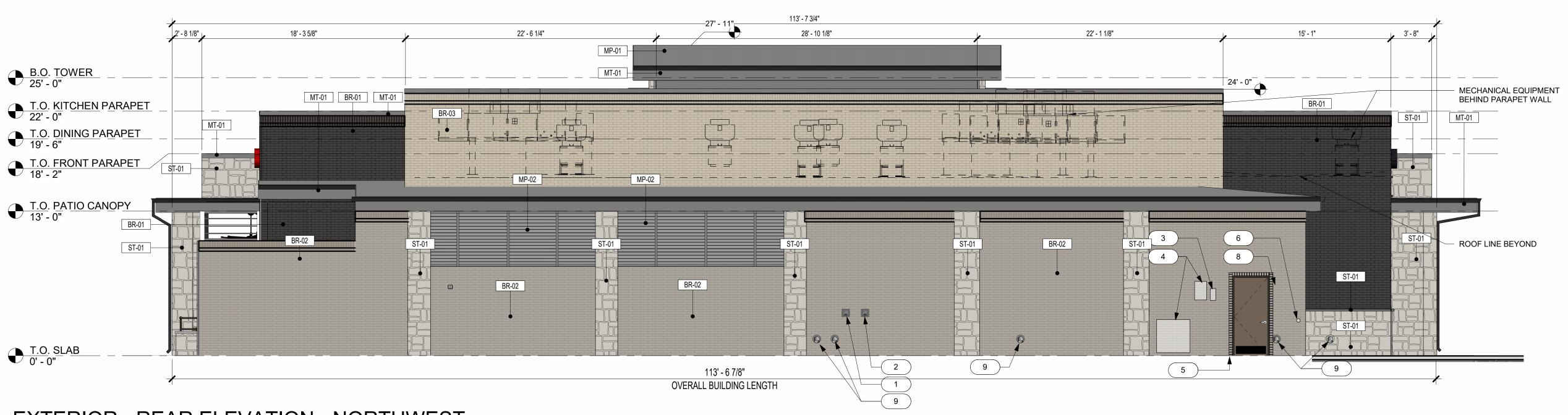
PROJECT NUMBER

24.0016

SHEET NUMBER

A-200.1 **ELEVATIONS - EXTERIOR**

ATE OF PRINTING - 11/15/2024 12:13:02 PM



LIQUOR STORAGE

124

SERVICE YARD

125

110

REAR ELEVATION GROSS SURFACE AREA			
MATERIAL TYPE	AREA	RATIO	
BR-01	292 SF	11%	
BR-02	711 SF	28%	
BR-03	869 SF	34%	
GL-01	24 SF	1%	
MP-02	163 SF	6%	
MT-01	202 SF	8%	
ST-01	297 SF	12%	
TOTAL: 7	2557 SF	100%	
REAR ELEVATION NET SURFACE AREA			

REAR ELE	ATION NET SURF	ACE AREA
MATERIAL TYPE	AREA	RATIO
BR-01	292 SF	12%
BR-02	711 SF	28%
BR-03	869 SF	34%
MP-02	163 SF	6%
MT-01	202 SF	8%
ST-01	297 SF	12%

EXTERIOR - REAR ELEVATION - NORTHWEST 1 SCALE: 3/16" = 1'-0"

17' - 9 7/8" **MECHANICAL** COOLER **FIRE RISER** SERVICE YARD ICE 126 125 123 121 120 119 122

REAR PROJECTION PLAN SCALE: 3/16" = 1'-0"



RIGHT ELEVATION GROSS SURFACE AREA			
MATERIAL TYPE	AREA	RATIO	
BR-01	664 SF	31%	
BR-02	123 SF	6%	
BR-03	199 SF	9%	
GL-01	399 SF	19%	
MT-01	203 SF	9%	
ST-01	554 SF	26%	
TAL: 6	2142 SF	100%	

RIGHT ELEVATION NET SURFACE AREA			
MATERIAL TYPE	AREA	RATIO	
BR-01	664 SF	38%	
BR-02	123 SF	7%	
BR-03	199 SF	11%	
MT-01	203 SF	12%	
ST-01	554 SF	32%	
TOTAL: 5	1743 SF	100%	

PROJECT CONTACT INFORMATION

CONQUEST

ARCHITECTURE

DESIGN & DEVELOPMENT, LLC

07/31/2025

DO NOT SCALE DRAWINGS CONTRACTOR TO VERIFY

ALL EXISTING CONDITIONS AND DIMENSIONS-NOTIFY ARCHITECT OF ANY DISCREPANCIES PRIOR

TO BEGINNING CONSTRUCTION

DRAWING ISSUE

NO DESCRIPTION DATE

ANDER'S

14901 QUORUM DRIVE

DALLAS, TEXAS 75254

SUITE 600

ARCHITECT: CONQUEST DESIGN AND DEVELOPMENT GROUP, LLC 14901 QUOROM DRIVE STE. 600 DALLAS, TEXAS 75254 PHONE: (214) 695-0290 CONTACT: DARYL ATWOOD

OWNER: GOP #3, LLC 1 COWBOYS WAY FRISCO, TEXAS 75034 CONTACT: NICHOLAS LINK PHONE: (972)-497-4854

ENGINEER: (SUBMITTING AGENT) KIMLEY-HORN AND ASSOCIATES, INC. 260 EAST DAVIS STREET, SUITE 100 MCKINNEY, TEXAS 75069 TEL. NO. (469) 301-2580 CONTACT: KAITLIN MAHLMANN, P.E.

FACADE PLAN NOTES

1. THIS FAÇADE PLAN IS FOR CONCEPTUAL PURPOSES ONLY. ALL BUILDING PLANS REQUIRE REVIEW AND APPROVAL FROM THE BUILDING INSPECTIONS DIVISION.

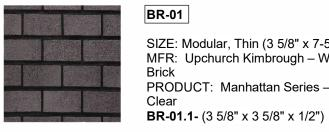
2. ALL MECHANICAL EQUIPMENT SHALL BE SCREENED FROM PUBLIC VIEW. ROOFTOP MOUNTED EQUIPMENT SHALL BE SCREEDBY A PARAPET WALL OR SCREENING WALL. SCREENING WALLS SHALL BE THE SPECIFICATIONS OF THE ZONING ORDINANCE. 3. WHEN PERMITTED, EXPOSED UTILITY BOXES AND CONDUITS SHALL BE PAINTED TO MATCH THE BUILDING.

4. ALL SIGNAGE AREAS AND LOCATIONS ARE SUBJECT TO APPROVAL BY THE BUILDING INSPECTIONS DIVISION. 5. WINDOWS SHALL HAVE A MAXIMUM EXTERIOR VISIBLE REFLECTIVITY OF TEN (10) PERCENT.

6. ANY DEVIATION FROM THE APPROVED FAÇADE PLAN WILL REQUIRE RE-APPROVAL BY THE TOWN OF PROSPER.

ABBREVIATIONS LEGEND

BRICK VENEER:



SIZE: Modular, Thin (3 5/8" x 7-5/8" x 1/2") MFR: Upchurch Kimbrough – Watsontown PRODUCT: Manhattan Series - Coal KT



SIZE: Modular, Thin (2-1/4" x 7-5/8" x 9/16") MFR: Upchurch Kimbrough – Marion Ceramics
PRODUCT: Square Edge Vee Brick – 510 Cobblestone **BR-02.1** - (2-1/4" x 7-5/8" x 15/16")

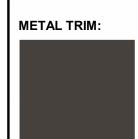
SIZE: Modular, Thin (2-1/4" x 7-5/8" x 9/16") MFR: Upchurch Kimbrough – Marion



Ceramics
PRODUCT: Square Edge Vee Brick – 710
Seashell
BR-03.1- (2-1/4" x 7-5/8" x 15/16")



PRODUCT: Upchurch Kimbrough – UK Blanco SIZE: Thin Veneer Limestone Flats Rocked -Sawn Top & Bottom
Cut to Size (Nominal: 8" x Random Chopped
Lengths x 1-1/2")



MT-01 (Secondary) USE: Ornamental metal as secondary material, per PD
MFR: Pac-Clad PRODUCT: Pac-Tite WT Canted Fascia – Dark Bronze Anodized SIZE: 5-1/2" – 13-1/2"



MFR: CEMEX PRODUCT: Custom Color Masonry Cement – Cream 1100 SIZE: 3/8" LOCATION: BR-02, BR-03, ST-01



GR-10 MFR: CEMEX PRODUCT: Custom Color Masonry Cement -



MFR: GEOLAM PRODUCT: Extruded aluminum channels with a wood-plastic composite black finish



Size: 2" x 1 1/4"

CO2 REFILL PORT. GAS SUPPLY AND METER. SWITCH GEAR AND METER. WATER SUPPLY. FIRE SUPPLY LINE. NOT USED. KEY BOX FDC.

DOWNSPOUT NOZZLE

FACADE PLAN
GATES OF PROSPER - PHASE 3 J ALEXANDERS DEVAPP - 24-0112 BEING 2.06 ACRES OUT OF THE BRADLY SURVEY ABSTRACT NO. 86 TOWN, COLLIN COUNTY, TEXAS SUBMITTED: JULY 2, 2024

24.0016

PROJECT NUMBER

SHEET NUMBER

A-200.2 **ELEVATIONS - EXTERIOR**

ATE OF PRINTING - 11/15/2024 12:13:33 PM

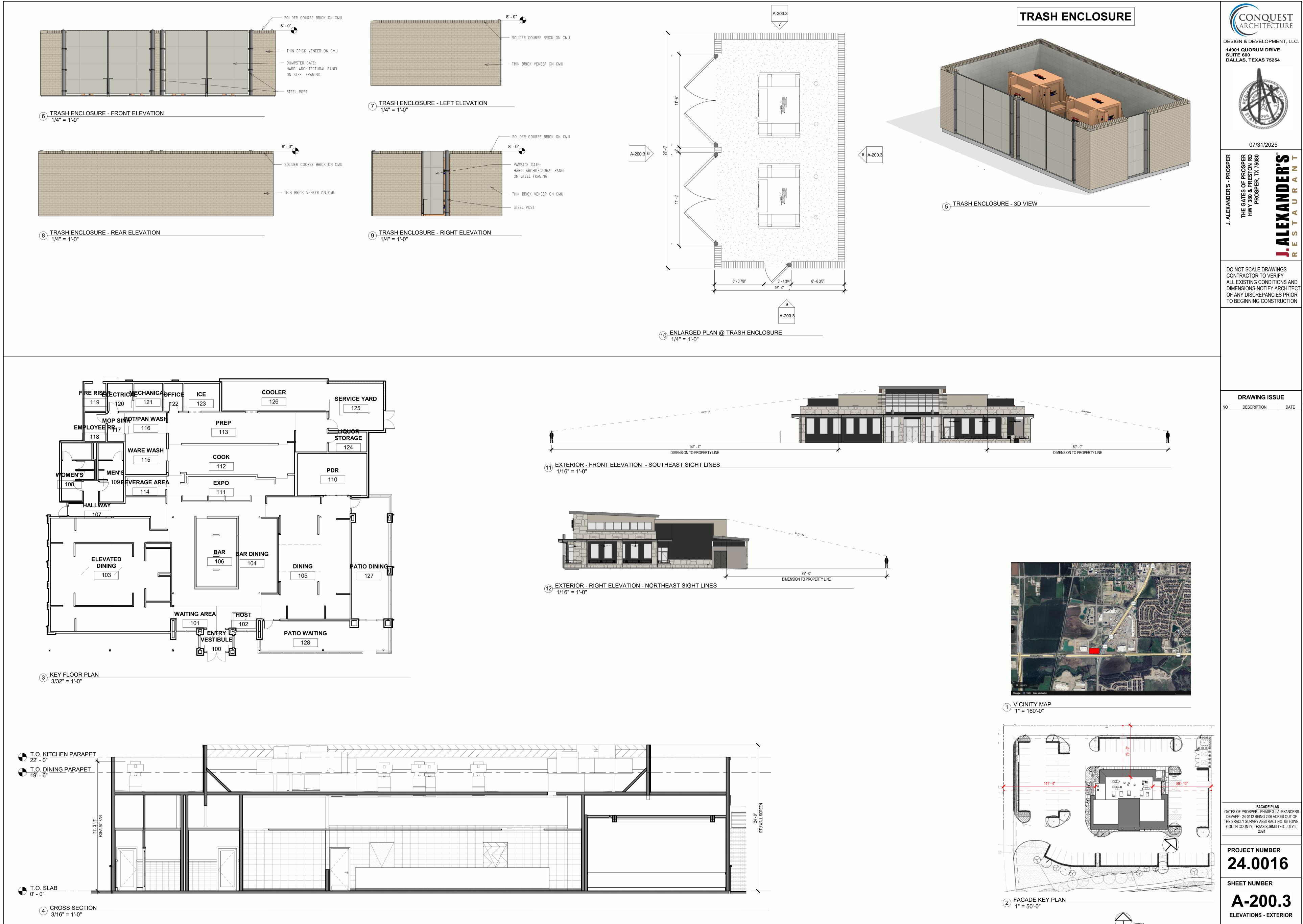
2.1 RIGHT ELEVATION WALLS
SCALE: 3/16" = 1'-0"

PATIO WAITING

128

PATIO DINING

127



PROJECT NUMBER 24.0016

ALEXANDER'S

SHEET NUMBER

A-200.3 **ELEVATIONS - EXTERIOR**

DATE OF PRINTING - 11/15/2024 12:14:01 PM