

Town of Prosper, Texas

Tax Increment Reinvestment Zone #2 (TIRZ #2)

ANNUAL REPORT

2023

Prosper TIRZ #2 Annual Report 2023 -1-

INDEX

- 1) Cover
- 2) Index
- 3) Year End Summary of Meetings/Town Council/Board Actions
- 4) Public Infrastructure/Building Projects
- 5) Capital Improvement Plan Budget
- 6) Annual Financial Report
- 7) TIRZ Fund Financial Statement
- 8) Revenue & Expenditures
 - a) TIRZ Rollback Tax Map
 - b) Payment Summaries

Town of Prosper, Texas Tax Increment Reinvestment Zone #2 As of September 30, 2023

YEAR END SUMMARY OF MEETINGS/TOWN COUNCIL/BOARD ACTIONS

In December 2015, the Town of Prosper Town Council appointed members for the Tax Increment Reinvestment Zone #2 (TIRZ #2) Board of Directors. In the latter part of 2015 Matthews Southwest commenced construction on its Prosper West development at the northwest corner of US 380 and Dallas North Tollway with the installation of a large sanitary sewer line from the west, thus marking the first improvements made to the TIRZ #2 site. The first annual TIRZ Board of Directors meeting was held on January 26, 2016. The second annual TIRZ Board of Directors meeting was held on April 11, 2017. The third annual board meeting was held on January 23, 2018. The fourth annual TIRZ Board of Directors meeting was held on January 28, 2020. The sixth annual Board of Directors meeting was held on January 28, 2020. The sixth annual Board of Directors meeting was held on January 28, 2020. The sixth annual Board of Directors meeting was held on January 26, 2021. The seventh annual TIRZ Board of Directors meeting was held on January 24, 2023. This is the ninth year that the board has reviewed the annual report.

The original Development and Financing Agreement with Matthews Southwest expired on September 22, 2021. On April 12, 2022, the Town Council approved a Roadway Construction Reimbursement Agreement with MSW Prosper 380 II, LP, for the construction of the following roadways within the boundaries of TIRZ #2:

- 4 lanes concrete pavement: Mahard Parkway from Toyota and Texas Health Resources, extending north to the intersection of Prairie Drive.
- 4 lanes concrete pavement: Prairie Drive from the intersection of Mahard Parkway, extending east to the intersection of Shawnee Trail.
- 4 lanes concrete pavement: Shawnee Trail from the intersection of Prairie Drive, extending north to the future intersection of Lovers Lane.
- 4 lanes concrete pavement: Prairie Drive East from the intersection of Shawnee Trail, extending east to the Dallas North Tollway.

Town of Prosper, Texas Tax Increment Reinvestment Zone #2 As of September 30, 2023

The Town's Thoroughfare Plan was amended on May 11, 2021, to realign segments of Mahard Parkway, Lovers Lane, Prairie Drive, and Shawnee Trail to square-up the intersections, as depicted on the Amended Thoroughfare Plan exhibit included in this Annual Report. The construction of the roadways also includes installation of underground utilities (water, sanitary sewer and storm drainage), median landscaping and street lighting. The estimated cost for the design and construction of the proposed roadways is approximately \$14,399,970.

Board members appointed and currently serving are: Town— Mayor David Bristol, Mayor Pro-Tem Craig Andres, Deputy Mayor Pro-Tem Marcus E. Ray, and Councilmembers Amy Bartley, Chris Kern, Jeff Hodges, and Charles Cotten. Collin County – County Commissioner Susan Fletcher. Prosper Economic Development Corporation – Ray Smith.

Business Name	Address	Area	CO Issued Date
Cook Chi	drens Medical Center:		
PM Pediatrics	1300 Childrens Way, Suite 110	4,404	12/01/2022
Prosper Childrens Health Andrews Institute	1300 Childrens Way, Suite 130	2,822	12/22/2022
Childrens Health Community Space	1300 Childrens Way, Suite 300	969	01/05/2023
Childrens Health Specialty Clinic Office	1300 Childrens Way, Suite 310	4,200	01/05/2023
Childrens Health Specialty Clinic Office	1300 Childrens Way, Suite 330	4,300	01/05/2023

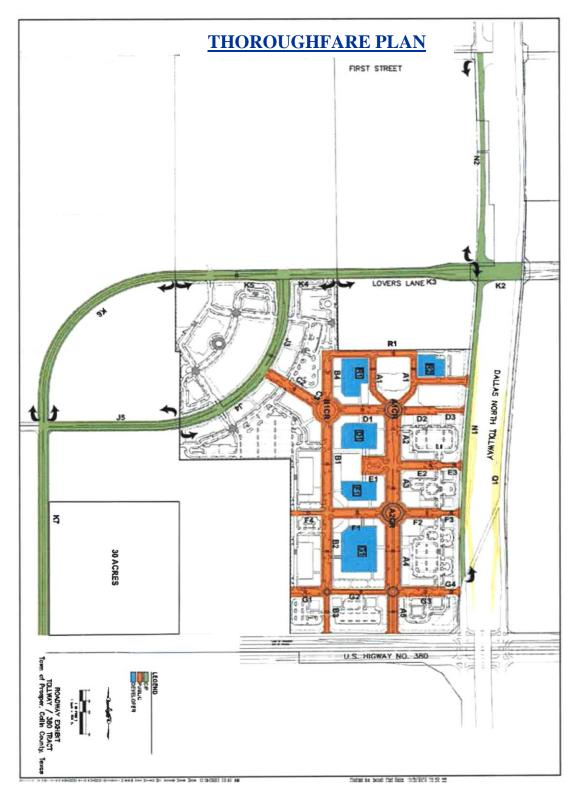
During this reporting period, the following building received Certificate of Occupancy:

As of September 30, 2023

PUBLIC INFRASTRUCTURE / BUILDING PROJECTS

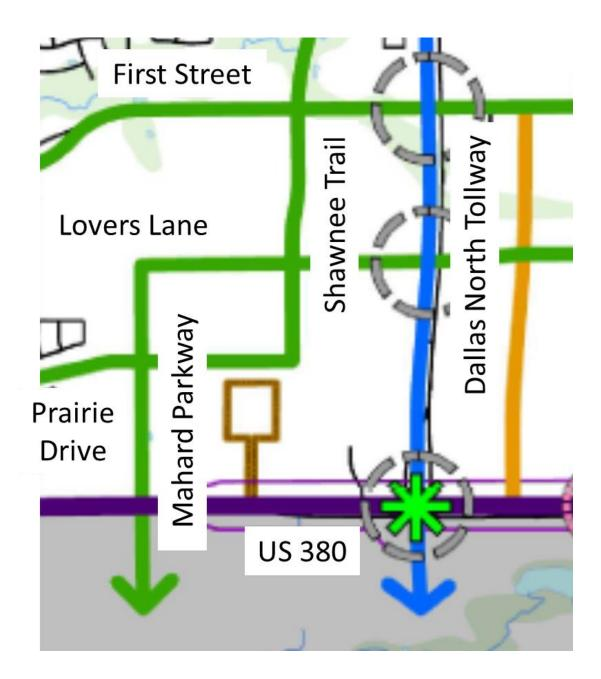
	TIRZ	Non-project Costs for Public Improvements	Total Public Improvements
STREETS AND DRAINAGE SYSTEMS	\$11,146,567	\$2,001,748	\$13,148,315
STREET ENHANCEMENTS	\$0	\$1,775,577	\$1,775,577
WATER SYSTEM	\$1,367,721	\$1,116,778	\$2,484,499
SANITARY SEWER SYSTEM	\$641,669	\$358,204	\$999,873
OFFSITE SANITARY SEWER SYSTEM	\$1,479,282	\$0	\$1,479,282
DETENTION/RETENTION PONDS & MASS EXCAVATION	\$0	\$2,882,560	\$2,882,560
SITEWORK FOR DEVELOPMENT PARCELS	\$0	\$15,750,000	\$15,750,000
PARKING DECKS	\$0	\$73,497,600	\$73,497,600
STREET LIGHTS	\$174,000	\$210,000	\$384,000
TRAFFIC SIGNALS (4 budgeted)	\$1,200,000	\$0	\$1,200,000
LOVERS LANE LOOP OFFSITE - STREET K6	\$1,174,992	\$0	\$1,174,992
PRIMARY ELECTRIC SERVICE LOOP	\$0	\$3,600,000	\$3,600,000
ELECTRIC	\$0	\$640,150	\$640,150
GAS	\$0	\$448, 105	\$448,105
STREET N2 - WESTSIDE ONT SERVICE ROAD, LOVERS LN. TO FIRST ST.	\$1,687,005	\$0	\$1,687,005
BRAIDED RAMP AT U.S. 380	\$4,000,000	\$0	\$4,000,000
CIVIL ENGINEERING & SURVEYING (10%)	\$1,887,124	\$10,228,072	\$12,115,196
CONSTRUCTION STAKING (2%)	\$377,425	\$2,045,614	\$2,423,039
CONSTRUCTION MANAGEMENT (TOTAL = 3%)	\$477,093	\$3,157,466	\$3,634,559
GEOTECHNICAL STUDY (1%)	\$188,712	\$1,022,807	\$1,211,520
LEGAL (1%)	\$188,712	\$1,022,807	\$1,211,520
CONTINGENCY (8%)	\$1,509,699	\$8,182,458	\$9,692,157
Longo Toyota Roadway Impact Fee Credit	(\$280,779)	\$0	(\$280,779)
Subtotal	\$27,219,221	\$127,939,947	\$155,159,168
TOWN EXPENSE FOR TIRZ ADMINISTRATION	\$1,346,836	\$0	\$1,346,836
Subtotal TIRZ Project Costs Before Finance Expenses	\$28,566,057	\$127,939,947	\$156,506,004

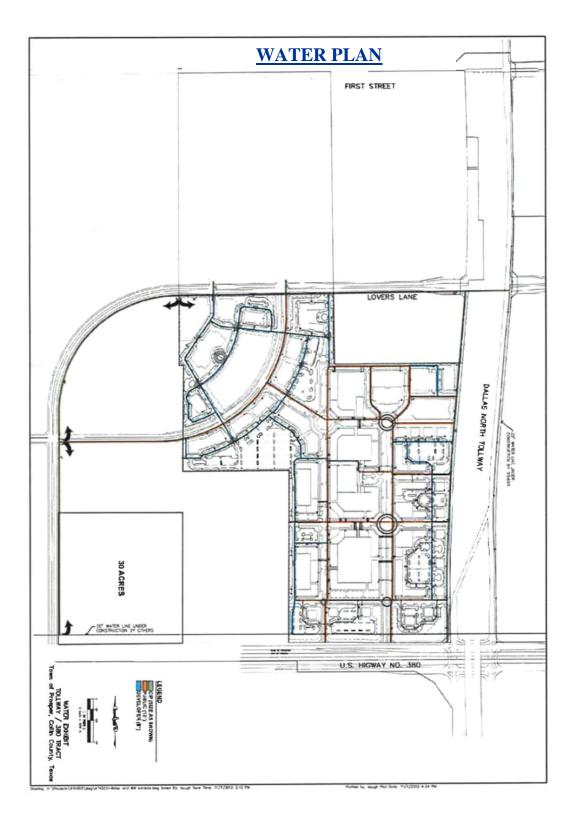
Town of Prosper, Texas Tax Increment Reinvestment Zone #2 As of September 30, 2023

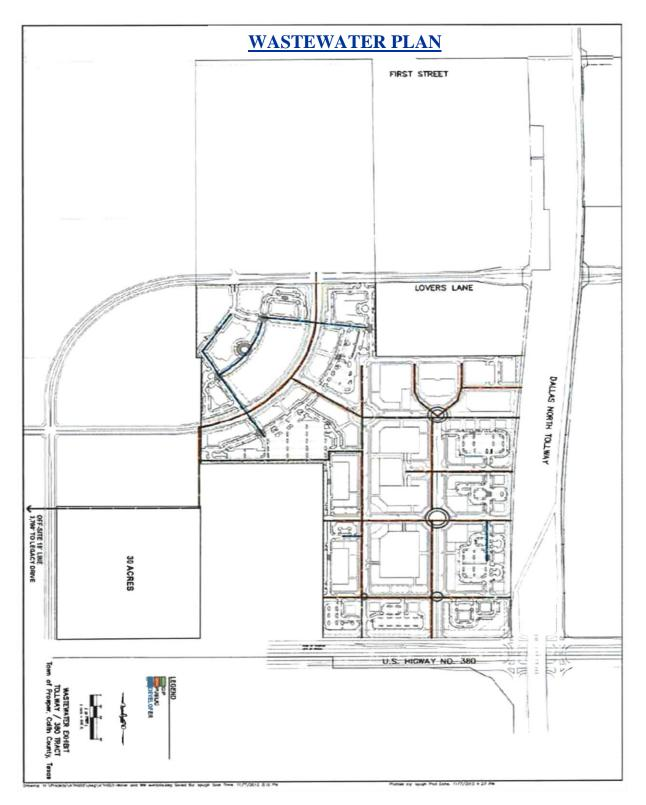


Town of Prosper, Texas Tax Increment Reinvestment Zone #2 As of September 30, 2023

AMENDED THOROUGHFARE PLAN – 05/11/2021







As of September 30, 2023

PUBLIC INFRASTRUCTURE/BUILDING PROJECTS

(Per Original TIRZ Agreement)

2	MIDDLE TOLLWAY CROSSING (160' RIGHT OF WAY)			Capital Imp	s. Program
		Units	Cost	Quantity	Total
	Length of Street Segment (LF)	1	420		
1	Erosion control measures	STA	\$400.00	4	\$1,680.00
2	Excavation (3' in depth width of ROW)	CY	\$2.75	7,467	\$20,534
3	Drainage	LF	\$300.00	420	\$126,000
4	10"-3600 PSI concrete street pavement (37' BB)	SY	\$65.00	3,453	\$224,445
5	8" HMAC base material	SY	\$40.00	3,453	\$138,120
6	12"(66lbs./sy) lime stabilized subgrade	SY	\$5.50	3,640	\$20,020
7	Hydrated lime material	TN	\$175.00	120	\$21,000
8	Barrier free ramps	EA	\$1,250.00	8	\$10,000
9	Street signs	EA	\$650.00	4	\$2,600
10	6' wide concrete sidewalk	SF	\$4.00	5,040	\$20,160
11	Additional concrete sidewalk for total of 12' each side	SF	\$4.00	0	\$0
12	Testing	SY	\$0.90	3,640	\$3,276
13	Payment, performance & maintenance bonds	LS	3,00%	1	\$17,635
14	Shade tree with 4'x4' metal grate (30' on center e.s.)	EA	\$1,200,00	0	\$0
OT/	AL COST OF K2 MIDDLE TOLLWAY CROSSING				\$605,470

WESTSIDE TOLLWAY SERVICE DRIVE (SOUTH)			Capital Imp	s. Program	Enhanc	ement
	Units	Cost	Quantity	Total	Quantity	Total
Length of Street (LF)		2,700		ſ		
1 Erosion control measures	STA	\$400.00	27	\$10,800.00	0	\$0
2 Excavation (3' in depth width of ROW)	CY	\$2.75	27,000	\$74,250	0	\$0
3 Drainage	LF	\$100,00	2,700	\$270,000	0	\$0
4 10"-3600 PSI concrete street pavement (37' BB)	SY	\$65.00	11,831	\$769,015	0	\$0
5 8" HMAC base material	SY	\$40.00	11,831	\$473,240	0	SC
6 12"(66lbs./sy) lime stabilized subgrade	SY	\$5.50	3,640	\$20,020	0	SO
7 Hydrated lime material	TN	\$175.00	412	\$72,100	0	\$0
8 Barrier free ramps	EA	\$1,250,00	0	\$0	2	\$2,500
9 Street signs	EA	\$650.00	0	\$0	3	\$1,950
10 6' wide concrete sidewalk	SF	\$4.00	0	\$0	32,400	\$129,600
11 Additional concrete sidewalk for total of 12' each side	SF	\$4.00	0	\$0	0	\$0
12 Testing	SY	\$0.90	3,640	\$3,276	0	\$0
13 Payment, performance & maintenance bonds		\$548.03	1	\$54,803	0	\$0
14 Shade tree with 4'x4' metal grate (30' on center e.s.)	EA	\$1,200.00	0	\$0	0	\$0
TAL COST OF N1 WESTSIDE TOLLWAY SERVICE DR.				\$1,747,504		\$134,050
					Pub	lic

v	VESTSIDE TOLLWAY SERVICE DRIVE (NORTH)			Capital Imp	s. Program	Enhanc	
_		Units	Cost	Quantity	Total	Quantity	Total
	Length of Street (LF)	1	2,155				
1	Erosion control measures	STA	\$400.00	22	\$8,620.00	0	SC
2	Excavation (3' in depth width of ROW)	CY	\$2.75	21,550	\$59,263	0	\$0
3	Drainage	LF	\$100.00	2,155	\$215,500	0	\$0
4	10"-3600 PSI concrete street pavement (37' B-B)	SY	\$65.00	10,990	\$714,350	0	\$0
5	8" HMAC base material	SY	\$40,00	10,990	\$439,600	0	\$0
6	12"(66lbs./sy) lime stabilized subgrade	SY	\$5.50	3,640	\$20,020	0	\$(
7	Hydrated lime material	TN	\$175.00	382	\$66,850	0	\$0
8	Barrier free ramps	EA	\$1,250.00	0	\$0	4	\$5.000
9	Street signs	EA	\$650.00	0	\$0	3	\$1,950
10	6' wide concrete sidewalk	SF	\$4.00	0	\$0	25,860	\$103,440
11	Additional concrete sidewalk for total of 12' each side	SF	\$4,00	0	\$0	0	\$0
12	Testing	SY	\$0.90	3,640	\$3,276	0	\$0
13	Payment, performance & maintenance bonds		\$49,136	1	\$49,136	0	\$0
14	Shade tree with 4'x4' metal grate (30' on center e.s.)	EA	\$1,200,00	0	\$0	0	\$0
TA	L COST OF N2 WESTSIDE TOLLWAY SERVICE DR.				\$1.576.615		\$110,390

Public

Public

- 25	5' B-B with median	Units	Cost	Quantity	Total	Quantity	Total
	Length of Street Segment (LF)		1,110				
1	Erosion control measures	STA	\$400.00	11	\$4,440.00	0	\$(
2	Excavation (2' in depth width of ROW)	CY	\$2.75	7,400	\$20,350	0	\$(
	Drainage	LF	\$200.00	1,110	\$222,000	0	\$0
	8"-3600 PSI concrete street pavement	SY	\$48.00	7,627	\$366,096	0	\$0
5	6"(33lbs./sy) lime stabilized subgrade	SY	\$2.75	8,237	\$22,652	0	\$0
	Hydrated lime material	TN	\$175.00	136	\$23,800	0	\$0
_	Barrier free ramps	EA	\$1,250.00	0	\$0	0	\$0
	Street signs	EA	\$650.00	0	\$0	2	\$1,300
	6' wide concrete sidewalk	SF	\$4.00	0	\$0	13,320	\$53,280
10	Additional concrete sidewalk for total of 12' each side	SF	\$4.00	0	\$0	0	\$0
	Testing	SY	\$0.90	8,237	\$7,413	0	\$0
	Payment, performance & maintenance bonds	LS	\$21,640.00	1	\$21,640	0	\$0
	Shade tree with 4'x4' metal grate (30' on center e.s.)	EA	\$1,200.00	0	\$0	0	\$(
_	AL COST OF "K3" AT LOVERS LANE				\$688,391		\$54,580
4	EAST/WEST (4 LANES 90' RIGHT OF WAY) LOVERS	LANE		Capital Imp	s. Program	Pub Enhanc	
_	5' B-B with median	Units	Cost	Quantity	Total	Quantity	Total
_	2 42 2 20 4 20 4 20 1 20 1 20 1 20 1 20	1	120				

2 - 28	5' B-B with median	Units	Cost	Quantity	Total	Quantity	Total
	Length of Street Segment (LF)	1	450	·			
1	Erosion control measures	STA	\$400.00	5	\$1,800.00	0	\$0
2	Excavation (2' in depth width of ROW)	CY	\$2.75	3,000	\$8,250	0	\$0
3	Drainage	LF	\$300.00	450	\$135,000	0	\$0
4	8"-3600 PSI concrete street pavement	SY	\$48.00	3,495	\$167,760	0	\$0
5	6"(33lbs./sy) lime stabilized subgrade	SY	\$2.75	3,775	\$10,381	0	\$0
	Hydrated lime material	TN	\$175.00	62	\$10,850	0	\$0
7	Barrier free ramps	EA	\$1,250.00	0	\$0	0	\$0
8	Street signs	EA	\$650.00	0	\$0	1	\$650
9	6' wide concrete sidewalk	SF	\$4.00	0	\$0	5,400	\$21,600
10	Additional concrete sidewalk for total of 12' each side	SF	\$4.00	0	\$0	0	\$0
	Testing	SY	\$0.90	3,775	\$3,398	0	\$0
12	Payment, performance & maintenance bonds		\$10,791.00	1	\$10,791	0	\$0
	Shade tree with 4'x4' metal grate (30' on center e.s.)	EA	\$1,200.00	0	\$0	0	\$0
SUB	TOTAL				\$348,230		\$22,250

(5 E	EAST/WEST (4 LANES 90' RIGHT OF WAY) LOVERS I	LANE		Capital Imp	s. Program	Pub Enhanc	
	B-B with median	Units	Cost	Quantity	Total	Quantity	Total
	Length of Street Segment (LF)		900				
1	Erosion control measures	STA	\$400.00	9	\$3,600.00	0	Ş
2	Excavation (2' in depth width of ROW)	CY	\$2.75	6,000	\$16,500	0	\$
3	Drainage	LF	\$100.00	900	\$90,000	0	\$
4	8"-3600 PSI concrete street pavement	SY	\$48.00	6,663	\$319,824	0	\$
5	6"(33lbs./sy) lime stabilized subgrade	SY	\$2.75	7,196	\$19,789	0	\$
	Hydrated lime material	TN	\$175.00	119	\$20,825	0	\$0
7	Barrier free ramps	EA	\$1,250.00	0	\$0	0	\$
8	Street signs	EA	\$650,00	0	\$0	1	\$650
9	6' wide concrete sidewalk	SF	\$4.00	0	\$0	10,800	\$43,200
10	Additional concrete sidewalk for total of 12' each side	SF	\$4.00	0	\$0	0	\$
11	Testing	SY	\$0.90	7,196	\$6,476	0	\$
12	Payment, performance & maintenance bonds		\$15,626.00	1	\$15,626	0	\$
	Shade tree with 4'x4' metal grate (30' on center e.s.)	EA	\$1,200.00	0	\$0	0	\$
	TOTAL	· · · ·			\$492,640		\$43,850

As of September 30, 2023

K6 EAST/WEST (4 LANES 90' RIGHT OF WAY) LOVERS LANE

110 -	ASTIMEST (4 EARES SS RIGHT OF MAT) ESTERS		oupitul import rogram			
2 - 25'	B-B with median	Units	Cost	Quantity	Total	
	Length of Street Segment (LF)		1,980			
1	Erosion control measures	STA	\$400.00	20	\$7,920.00	
2	Excavation (2' in depth width of ROW)	CY	\$2.75	13,200	\$36,300	
3	Drainage	LF	\$200.00	1,980	\$396,000	
4	8"-3600 PSI concrete street pavement	SY	\$48.00	10,972	\$526,656	
5	6"(33lbs./sy) lime stabilized subgrade	SY	\$2.75	11,850	\$32,588	
	Hydrated lime material	TN	\$175.00	196	\$34,300	
	Barrier free ramps	EA	\$1,250.00	0	\$0	
8	Street signs	EA	\$650.00	2	\$1,300	
9	6' wide concrete sidewalk	SF	\$4.00	23,760	\$95,040	
10	Additional concrete sidewalk for total of 12' each side	SF	\$4.00	0	\$0	
	Testing	SY	\$0.90	11,850	\$10,665	
12	Payment, performance & maintenance bonds	LS	3.00%	1	\$34,223	
	Shade tree with 4'x4' metal grate (30' on center e.s.)	EA	\$1,200.00	0	\$0	
SUBT	OTAL				\$1,174,992	

K7 NORTH/SOUTH (4 LANES 90' RIGHT OF WAY) LOVERS LANE

Quantity Total 2 - 25' B-B with median Units Cost Length of Street Segment (LF) 1,920 \$400.00 \$7,680.00 1 Erosion control measures STA 19 2 Excavation (2' in depth width of ROW) CY \$2.75 12,800 \$35,200 LF \$100.00 1,920 \$192,000 3 Drainage 4 8"-3600 PSI concrete street pavement SY \$48.00 11,108 \$533,184 5 6"(33lbs./sy) lime stabilized subgrade SY \$2.75 11,997 \$32,992 6 Hydrated lime material ΤN \$175.00 198 \$34,650 7 Barrier free ramps ĘΑ \$1,250.00 0 \$0 8 Street signs EA \$650.00 2 \$1,300 9 6' wide concrete sidewalk SF \$4.00 23,040 \$92,160 SF \$4.00 10 Additional concrete sidewalk for total of 12' each side 0 \$0 11.997 \$10,797 11 Testing SY \$0.90 12 Payment, performance & maintenance bonds LS 3.00% 1 \$28,199 \$0 13 Shade tree with 4'x4' metal grate (30' on center e.s.) EA \$1,200.00 0 \$968,162 SUBTOTAL

TOTAL COST OF K3, K4, K5, & K7

\$2,497,423

Capital Imps. Program

Capital Imps. Program

\$120,680

J3				Capital Imp	s. Program
2 - 25' E	3-B with median	Units	Cost	Quantity	Total
Le	ength of Street Segment (LF)	1	860		
1 Er	rosion control measures	STA	\$400.00	9	\$3,440.00
2 E>	xcavation (2' in depth width of ROW)	CY	\$2.75	5,733	\$15,767
3 D	rainage	LF	\$300.00	860	\$258,000
4 8"	'-3600 PSI concrete street pavement (37' B-B)	SY	\$48,00	5,945	\$285,360
5 6"	(33lbs./sy) lime stabilized subgrade	SY	\$2.75	6.421	\$17,658
6 H	ydrated lime material	TN	\$175.00	106	\$18,550
7 B	arrier free ramps	EA	\$1,250.00	2	\$2,500
8 St	treet signs	EA	\$650.00	2	\$1,300
9 6'	wide concrete sidewalk	SF	\$4.00	10,320	\$41,280
10 Ad	dditional concrete sidewalk for total of 12' each side	SF	\$4.00	0	\$0
11 Te	esting	SY	\$0.90	6,421	\$5,779
12 Pa	ayment, performance & maintenance bonds	LS	3.00%	1	\$19,489
	hade tree with 4'x4' metal grate (30' on center e.s.)	EA	\$1,200.00	0	\$0
SUBTO	TAL				\$669,122

As of September 30, 2023

J4				Capital Imp	s. Program
2 - 25	B-B with median	Units	Cost	Quantity	Totai
	Length of Street Segment (LF)		850		
1	Erosion control measures	STA	\$400.00	9	\$3,400.00
2	Excavation (2' in depth width of ROW)	CY	\$2.75	5,667	\$15,583
3	Drainage	LF	\$300.00	850	\$255,000
4	8"-3600 PSI concrete street pavement (37' B-B)	SY	\$48.00	5,982	\$287,136
5	6"(33lbs./sy) lime stabilized subgrade	SY	\$2.75	6,461	\$17,768
6	Hydrated lime material	TN	\$175.00	107	\$18,725
7	Barrier free ramps	EA	\$1,250.00	0	\$0
8	Street signs	EA	\$650.00	2	\$1,300
9	6' wide concrete sidewalk	SF	\$4.00	10,200	\$40,800
	Additional concrete sidewalk for total of 12' each side	SF	\$4.00	0	\$0
11	Testing	SY	\$0.90	6,461	\$5,815
12	Payment, performance & maintenance bonds	LS	3.00%	1	\$19,366
13	Shade tree with 4'x4' metal grate (30' on center e.s.)	EA	\$1,200.00	0	\$0
SUB	TOTAL				\$664,893

J5				Capital Imp	s. Program	
Segn	nent J5	Units	Cost	Quantity	Total	
_	Length of Street Segment (LF)	1,100				
1	Erosion control measures	STA	\$400.00	11	\$4,440.00	
2	Excavation (2' in depth width of ROW)	CY	\$2.75	7,400	\$20,350	
3	Drainage	LF	\$200.00	1,110	\$222,000	
4	8"-3600 PSI concrete street pavement (37' B-B)	SY	\$48.00	6,334	\$304,032	
5	6"(33lbs./sy) lime stabilized subgrade	SY	\$2.75	6,841	\$18,813	
6	Hydrated lime material	TN	\$175.00	113	\$19,775	
7	Barrier free ramps	EA	\$1,250.00	0	\$0	
8	Street signs	EA	\$650.00	3	\$1,950	
9	6' wide concrete sidewalk	SF	\$4.00	13,320	\$53,280	
10	Additional concrete sidewalk for total of 12' each side	SF	\$4.00	0	\$0	
11	Testing	SY	\$0,90	6,841	\$6,157	
12	Payment, performance & maintenance bonds	LS	3.00%	1	\$19,524	
13	Shade tree with 4'x4' metal grate (30' on center e.s.)	EA	\$1,200.00	0	\$0	
SUB	TOTAL				\$670,321	

TOTAL COST OF STREET "J"

1017	AL COST OF STREET J				\$2,004,550		
STR	EET "A"			Public		Public Enhancement	
	Street "A5"	Units	Cost	Quantity	Total	Quantity	Total
_	Length of Street Segment (LF)		380	2-25'	B-B	2-25'	B-B
1	Erosion control measures	STA	\$400.00	4	\$1,520.00	0	\$0
2	Excavation (2' in depth width of ROW)	CY	\$2.75	2,449	\$6,735	0	\$0
3	Drainage	LF	\$100.00	380	\$38,000	0	\$0
4	8"-3600 PSI concrete street pavement	SY	\$48.00	2,060	\$98,880	0	\$0
5	6"-3600 PSI conc. parking	SY	\$40,00	0	\$0	0	\$0
6	6"(33lbs./sy) lime stabilized subgrade	SY	\$2.75	2,225	\$6,119	0	\$0
	Hydrated lime material	TN	\$175.00	37	\$6,475	0	\$0
8	Barrier free ramps	EA	\$1,250.00	0	\$0	4	\$5,000
9	Street signs	EA	\$650.00	0	\$0	2	\$1,300
	6' wide concrete sidewalk	SF	\$4.00	4,560	\$18,240	0	\$0
11	Additional concrete sidewalk for total of 12' each side	SF	\$4.00	0	\$0	4,560	\$18,240
12	Testing	SY	\$0.90	2,225	\$2,003	0	\$0
13	Payment, performance & maintenance bonds	LS	3.00%	1	\$5,339	1	\$736
14	Shade tree with 4'x4' metal grate (30' on center e.s.)	EA	\$1,200.00	0	\$0	26	\$31,200
SUB	TOTAL				\$183,310		\$56,476

\$2,004,336

						Pub	lic
				Put	olic	Enhanc	ement
	Street "A4"	Units	Cost	Quantity	Total	Quantity	Total
	Length of Street Segment (LF)		585	2-25	B-B	2-25'	B-B
1	Erosion control measures	STA	\$400.00	6	\$2,340.00	0	\$0
2	Excavation (2' in depth width of ROW)	CY	\$2.75	5,503	\$15,134	0	\$0
3	Drainage	LF	\$100.00	585	\$58,500	0	\$0
4	8"-3600 PSI concrete street pavement	SY	\$48.00	3,250	\$156,000	0	\$0
5	6"-3600 PSI conc. parking	SY	\$40.00	2,611	\$104,440	0	\$0
6	6"(33lbs./sy) lime stabilized subgrade	SY	\$2.75	6,330	\$17,408	0	\$0
7	Hydrated lime material	TN	\$175.00	104	\$18,200	0	\$0
8	Barrier free ramps	EA	\$1,250.00	0	\$0	8	\$10,000
9	Street signs	EA	\$650.00	0	\$0	4	\$2,600
10	6' wide concrete sidewalk	SF	\$4.00	7,020	\$28,080	0	\$0
11	Additional concrete sidewalk for total of 12' each side	SF	\$4.00	0	\$0	7,020	\$28,080
12	Testing	SY	\$0.90	6,330	\$5,697	0	\$0
13	Payment, performance & maintenance bonds	LS	3.00%	1	\$12,174	1	\$1,220
	Shade tree with 4'x4' metal grate (30' on center e.s.)	EA	\$1,200.00	0	\$0	40	\$48,000
SUB	TOTAL				\$417,973		\$89,900

	Circle "A2"	Units	Cost	Quantity	Total	Quantity	Total
				25'	B-B	25' E	3-В
1	Circumference Circle/Length of Street (LF)			4	87	48	7
1	Erosion control measures	STA	\$400.00	5	\$1,948.00	0	\$0
2	Excavation (2' in depth width of ROW)	CY	\$2.75	1,804	\$4,960	0	\$0
3	Drainage	LF	\$100.00	487	\$48,700	0	\$0
4	8"-3600 PSI concrete street pavement	SY	\$48.00	1,412	\$67,776	0	\$0
5	6"-3600 PSI conc. parking	SY	\$40.00	0	\$0	0	\$0
6	6"(33lbs./sy) lime stabilized subgrade	SY	\$2.75	1,524	\$4,191	0	\$0
	Hydrated lime material	TN	\$175,00	25	\$4,375	0	\$0
8	Barrier free ramps	EA	\$1,250.00	0	\$0	0	\$0
9	Street signs	EA	\$650.00	0	\$0	0	\$0
10	6' wide concrete sidewalk	SF	\$4,00	5.334	\$21,336	0	\$0
11	Additional concrete sidewalk for total of 12' each side	SF	\$4.00	0	\$0	5,334	\$21,336
12		SY	\$0.90	1,524	\$1,372	0	\$0
13	Payment, performance & maintenance bonds	LS	3.00%	1	\$4,640	1	\$640
14	Shade tree with 4'x4' metal grate (30' on center e.s.)	EA	\$1,200.00	0	\$0	27	\$32,400
SUB	TOTAL				\$159,298		\$54,376

-	Street "A3"	Units	Cost	Quantity	Total	Quantity	Total
	Length of Street Segment (LF)	1	360	2-25	B-B	2-25'	B-B
1	Erosion control measures	STA	\$400.00	4	\$1,440.00	0	\$0
2	Excavation (2' in depth width of ROW)	CY	\$2.75	3,387	\$9,313	0	\$0
3	Drainage	LF	\$200.00	360	\$72,000	0	\$0
4	8"-3600 PSI concrete street pavement	SY	\$48.00	2,000	\$96,000	0	\$0
5	6"-3600 PSI conc. parking	SY	\$40.00	1,157	\$46,280	0	\$0
6	6"(33lbs./sy) lime stabilized subgrade	SY	\$2.75	3,410	\$9,378	0	\$0
7	Hydrated lime material	TN	\$175.00	56	\$9,800	0	\$0
8	Barrier free ramps	EA	\$1,250.00	0	\$0	8	\$10,000
9	Street signs	EA	\$650.00	0	\$0	4	\$2,600
10	6' wide concrete sidewalk	SF	\$4.00	4.320	\$17,280	0	\$0
11	Additional concrete sidewalk for total of 12' each side	SF	\$4.00	0	\$0	4,320	\$17,280
12	Testing	SY	\$0.90	3,410	\$3,069	0	\$0
13	Payment, performance & maintenance bonds	LS	3.00%	1	\$7,937	1	\$896
	Shade tree with 4'x4' metal grate (30' on center e.s.)	EA	\$1,200,00	0	\$0	18	\$21,600
SUB'	TOTAL				\$272,497		\$52,376

						Pub	lic
				Pub	lic	Enhanc	ement
	Street "A2"	Units	Cost	Quantity	Total	Quantity	Total
	Length of Street Segment (LF)		430	2-25'	B-B	2-25'	B-B
1	Erosion control measures	STA	\$400.00	4	\$1,720.00	0	\$0
2	Excavation (2' in depth width of ROW)	CY	\$2.75	4,045	\$11,124	0	\$0
3	Drainage	LF	\$200.00	430	\$86,000	0	\$0
4	8"-3600 PSI concrete street pavement	SY	\$48.00	2,389	\$114,672	0	\$0
5	6"-3600 PSI conc. parking	SY	\$40.00	1,358	\$54,320	0	\$0
6	6"(33lbs./sy) lime stabilized subgrade	SY	\$2.75	4,047	\$11,129	0	\$0
7	Hydrated lime material	TN	\$175.00	67	\$11,725	0	\$0
8	Barrier free ramps	EA	\$1,250.00	0	\$0	2	\$2,500
	Street signs	EA	\$650.00	0	\$0	1	\$650
10	6' wide concrete sidewalk	SF	\$4.00	5,160	\$20,640	0	\$0
11	Additional concrete sidewalk for total of 12' each side	SF	\$4.00	0	\$0	5,160	\$20,640
12	Testing	SY	\$0.90	4,047	\$3,642	0	\$0
13	Payment, performance & maintenance bonds	LS	3.00%	1	\$9,449	1	\$714
14	Shade tree with 4'x4' metal grate (30' on center e.s.)	EA	\$1,200.00	0	\$0	28	\$33,600
SUB	TOTAL				\$324,422		\$58,104

	Circle "A1"	Units	Cost	Quantity	Total	Quantity	Total
	Circumference of Circle (LF)			25' B-B		25' E	3-B
	Circumference Circle/Length of Street (LF)			39	93	39	3
1	Erosion control measures	STA	\$400.00	4	\$1,572.00	0	\$0
2	Excavation (2' in depth width of ROW)	CY	\$2.75	1,456	\$4,003	0	\$0
3	Drainage	LF	\$100.00	393	\$39,300	0	\$0
4	8"-3600 PSI concrete street pavement	SY	\$48.00	948	\$45,504	0	\$0
5	6"-3600 PSI conc. parking	SY	\$40.00	0	\$0	0	\$0
6	6"(33lbs./sy) lime stabilized subgrade	SY	\$2.75	1,024	\$2,816	0	\$0
7	Hydrated lime material	TN	\$175.00	17	\$2,975	0	\$0
8	Barrier free ramps	EA	\$1,250.00	0	\$0	0	\$0
9	Street signs	EA	\$650.00	0	\$0	2	\$1,300
10	6' wide concrete sidewalk	SF	\$4.00	4,206	\$16,824	0	\$0
11	Additional concrete sidewalk for total of 12' each side	SF	\$4.00	0	\$0	4,206	\$16,824
12	Testing	SY	\$0.90	1,024	\$922	0	\$0
13	Payment, performance & maintenance bonds	LS	3.00%	1	\$3,417	1	\$544
14	Shade tree with 4'x4' metal grate (30' on center e.s.)	EA	\$1,200.00	0	\$0	20	\$24,000
SUB	TOTAL				\$117,333		\$42,668

	Street "A1"	Units	Cost	Quantity	Total	Quantity	Total
	Length of Street Segment (LF)		960				
1	Erosion control measures	STA	\$400.00	10	\$3,840.00	0	\$0
2	Excavation (2' in depth width of ROW)	CY	\$2.75	3,911	\$10,755	0	\$0
3	Drainage	LF	\$100.00	960	\$96,000	0	\$(
3	8"-3600 PSI concrete street pavement	SY	\$48.00	1,387	\$66,576	0	\$0
4	6"-3600 PSI conc. parking	SY	\$40.00	1,810	\$72,400	0	\$0
4	6"(33lbs./sy) lime stabilized subgrade	SY	\$2.75	3,452	\$9,493	0	\$(
5	Hydrated lime material	TN	\$175.00	57	\$9,975	0	\$(
5	Barrier free ramps	EA	\$1,250.00	0	\$0	8	\$10,000
6	Street signs	EA	\$650.00	0	\$0	4	\$2,600
6	6' wide concrete sidewalk	SF	\$4.00	11,520	\$46,080	0	\$0
	Additional concrete sidewalk for total of 12' each side	SF	\$4.00	0	\$0	11,520	\$46,080
7	Testing	SY	\$0.90	3,452	\$3,107	0	\$0
8	Payment, performance & maintenance bonds	LS	3.00%	1	\$9,547	1	\$1,760
	Shade tree with 4'x4' metal grate (30' on center e.s.)	EA	\$1,200.00	0	\$0	64	\$76,800
UB	TOTAL	1 1			\$327,773		\$137,240
-		-					
OT/	AL COST OF STREET " A"				\$1,802,605		\$491,141

As of September 30, 2023

						Pub	lic
STRE	EET "B"			Put	olic	Enhanc	ement
	Street "B-4"	Units	Cost	Quantity	Total	Quantity	Total
	Length of Street Segment (LF)		400	25'	B-B	25' E	3-В
1	Erosion control measures	STA	\$400.00	4	\$1,600.00	0	\$0
2	Excavation (2' in depth width of ROW.)	CY	\$2.75	3,763	\$10,348	0	\$0
3	Drainage	LF	\$200.00	400	\$80,000	0	\$0
4	7"-3600 PSI concrete street pavement	SY	\$42.00	1,111	\$46,667	0	\$0
5	6"-3600 PSI conc. parking	SY	\$40.00	1,173	\$46,920	0	\$0
6	6"(33lbs./sy) lime stabilized subgrade	SY	\$2.75	2,467	\$6,784	0	\$0
7	Hydrated lime material	TN	\$175.00	41	\$7,175	0	\$0
8	Barrier free ramps	EA	\$1,250.00	0	\$0	2	\$2,500
9	Street signs	EA	\$650.00	0	\$0	2	\$1,300
10	6' wide concrete sidewalk	SF	\$4.00	4,800	\$19,200	0	\$0
11	Additional concrete sidewalk for total of 12' each side	SF	\$4.00	0	\$0	4,800	\$19,200
12	Testing	SY	\$0.90	2,467	\$2,220	0	\$(
13	Payment, performance & maintenance bonds	LS	3.00%	1	\$6,627	1	\$690
	Shade tree with 4'x4' metal grate (30' on center e.s.)	EA	\$1,200.00	0	\$0	27	\$32,400
TOT	AL COST OF STREET " B-4"	1			\$227,542		\$56,090

CIRCLE "B1"

	Circle "B1"	Units	Cost	Quantity	Total	Quantity	Total
	Circumference of Circle (LF)			25' B-B		25' E	3-B
	Circumference Circle/Length of Street (LF)			5	18	51	8
1	Erosion control measures	STA	\$400.00	5	\$2,072.00	0	\$0
2	Excavation (2' in depth width of ROW)	CY	\$2.75	1,919	\$5,276	0	\$0
3	Drainage	LF	\$100.00	518	\$51,800	0	\$0
4	7"-3600 PSI concrete street pavement	SY	\$42.00	1,372	\$57,624	0	\$0
	6"-3600 PSI conc. parking	SY	\$40.00	0	\$0	0	\$0
6	6"(33lbs./sy) lime stabilized subgrade	SY	\$2.75	1,482	\$4,076	0	\$0
7	Hydrated lime material	TN	\$175.00	24	\$4,200	0	\$0
8	Barrier free ramps	EA	\$1,250.00	0	\$0	0	\$0
9	Street signs	EA	\$650.00	0	\$0	0	\$0
10	6' wide concrete sidewalk	SF	\$4.00	5,706	\$22,824	0	\$0
11	Additional concrete sidewalk for total of 12' each side	SF	\$4.00	0	\$0	5,706	\$22,824
12	Testing	SY	\$0.90	1,482	\$1,334	0	\$0
	Payment, performance & maintenance bonds	LS	3.00%	1	\$4,476	1	\$685
14	Shade tree with 4'x4' metal grate (30' on center e.s.)	EA	\$1,200.00	0	\$0	28	\$33,600
TOT/	AL COST OF CIRCLE " B1"				\$153,681		\$57,109

	Street "B-1"	Units	Cost	Quantity	Total	Quantity	Total
	Length of Street Segment (LF)		850	25'	B-B	25'	B-B
1	Erosion control measures	STA	\$400.00	9	\$3,400.00	0	\$0
2	Excavation (2' in depth width of ROW)	CY	\$2.75	5,604	\$15,410	0	\$0
3	Drainage	LF	\$200.00	850	\$170,000	0	\$0
4	7"-3600 PSI concrete street pavement	SY	\$42.00	2,361	\$99,162	0	\$0
5	6"-3600 PSI conc, parking	SY	\$40.00	2,929	\$117,160	0	\$0
6	6"(33lbs./sy) lime stabilized subgrade	SY	\$2.75	5,712	\$15,708	0	\$0
	Hydrated lime material	TN	\$175.00	94	\$16,450	0	\$0
8	Barrier free ramps	EA	\$1,250.00	0	\$0	4	\$5,000
9	Street signs	EA	\$650.00	0	\$0	2	\$1,300
10	6' wide concrete sidewalk	SF	\$4.00	10,200	\$40,800	0	\$0
11	Additional concrete sidewalk for total of 12' each side	SF	\$4.00	0	\$0	10,200	\$40,800
12	Testing	SY	\$0.90	5,712	\$5,141	0	\$0
13	Payment, performance & maintenance bonds	LS	3.00%	1	\$14,497	1	\$1,413
14	Shade tree with 4'x4' metal grate (30' on center e.s.)	EA	\$1,200.00	0	\$0	56	\$67,200
	TOTAL				\$497,728		\$115,713

As of September 30, 2023

						Pub	lic
				Pu	blic	Enhanc	ement
	Street "B-2"	Units	Cost	Quantity	Total	Quantity	Total
_	Length of Street Segment (LF)		680	25'	B-B	25' E	3-B
1	Erosion control measures	STA	\$400.00	7	\$2,720.00	0	\$0
2	Excavation (2' in depth width of ROW)	CY	\$2.75	4,483	\$12,328	0	\$0
	Drainage	LF	\$100.00	680	\$68,000	0	\$0
3	7"-3600 PSI concrete street pavement	SY	\$42.00	1,889	\$79,338	0	\$0
4	6"-3600 PSI conc. parking	SY	\$40.00	2,337	\$93,480	0	\$0
5	6"(33lbs./sy) lime stabilized subgrade	SY	\$2.75	4,654	\$12,799	0	\$0
6	Hydrated lime material	TN	\$175.00	75	\$13,125	0	\$0
7	Barrier free ramps	EA	\$1,250.00	0	\$0	2	\$2,500
8	Street signs	EA	\$400.00	0	\$0	0	\$0
9	6' wide concrete sidewalk	SF	\$4.00	8,160	\$32,640	0	\$0
10	Additional concrete sidewalk for total of 12' each side	SF	\$4.00	0	\$0	8,160	\$32,640
11	Testing	SY	\$0.90	4,654	\$4,189	0	\$0
12	Payment, performance & maintenance bonds	LS	3.00%	1	\$9,559	1	\$1,054
	Shade tree with 4'x4' metal grate (30' on center e.s.)	EA	\$1,200.00	0	\$0	43	\$51,600
SUB	TOTAL				\$328,177		\$87,794

STREET "B"

	Street "B3"	Units	Cost	Quantity	Total	Quantity	Total
	Length of Street Segment (LF)		410	25' 8	3-B	25' E	3-В
1	Erosion control measures	STA	\$400.00	4	\$1,640	0	\$0
2	Excavation (2' in depth width of ROW)	CY	\$2.75	1,488	\$4,092	0	\$0
	Drainage	LF	\$100.00	410	\$41,000	0	\$0
4	7"-3600 PSI concrete street pavement	SY	\$42.00	1,139	\$47,838	0	\$0
5	6"-3600 PSI conc. parking	SY	\$40.00	0	\$0	0	\$0
6	6"(33lbs./sy) lime stabilized subgrade	SY	\$2.75	1,230	\$3,383	0	\$0
7	Hydrated lime material	TN	\$175.00	20	\$3,500	0	\$0
8	Barrier free ramps	EA	\$1,250.00	0	\$0	4	\$5,000
9	Street signs	EA	\$650.00	0	\$0	1	\$650
10	6' wide concrete sidewalk	SF	\$4.00	4,920	\$19,680	0	\$0
11	Additional concrete sidewalk for total of 12' each side	SF	\$4.00	0	\$0	4,920	\$19,680
12	Testing	SY	\$0.90	1,230	\$1,107	0	\$0
13	Payment, performance & maintenance bonds	LS	3.00%	1	\$3,667	1	\$760
	Shade tree with 4'x4' metal grate (30' on center e.s.)	EA	\$1,200.00	0	\$0	27	\$32,400
JB.	TOTAL				\$125,907		\$58,490

TOTAL COST OF STREET " B"

\$1,333,035 \$375,196

STREET "C2"

	Street "C2"	Units	Cost	Quantity	Total	Quantity	Total
	Length of Street Segment (LF)		520	2 - 25	' B-B	2 - 25	B-B
1	Erosion control measures	STA	\$400.00	5	\$2,080.00	0	\$0
2	Excavation (2' in depth width of ROW)	CY	\$2.75	3,428	\$9,427	0	\$0
3	Drainage	LF	\$300.00	520	\$156,000	0	\$0
4	8"-3600 PSI concrete street pavement	SY	\$48.00	1,444	\$69,312	0	\$0
5	6"-3600 PSI conc. parking	SY	\$40.00	1,561	\$62,440	0	\$0
6	6"(33lbs./sy) lime stabilized subgrade	SY	\$2,75	1,560	\$4,289	0	\$0
7	Hydrated lime material	TN	\$175.00	48	\$8,400	0	\$0
8	Barrier free ramps	EA	\$1,250.00	0	\$0	2	\$2,500
9	Street signs	EA	\$650.00	0	\$0	1	\$650
10	6' wide concrete sidewalk	SF	\$4.00	6.240	\$24,960	0	\$0
11	Additional concrete sidewalk for total of 12' each side	SF	\$4.00	0	\$0	6,240	\$24,960
	Testing	SY	\$0.90	1.560	\$1,404	0	\$0
	Payment, performance & maintenance bonds	LS	3.00%	1	\$10,149	1	\$843
14	Shade tree with 4'x4' metal grate (30' on center e.s.)	EA	\$1,200.00	0	\$0	35	\$41,600
TOT	AL COST OF STREET " C2"	·			\$348,461		\$70,553

As of September 30, 2023

						Pub	lic
TRE	ET "D1"			Put	olic	Enhanc	ement
	Street "D1"	Units	Cost	Quantity	Total	Quantity	Total
	Length of Street Segment (LF)		400	25'	B-B	25' E	3-B
1	Erosion control measures	STA	\$400.00	4	\$1,600.00	0	\$0
2	Excavation (2' in depth width of ROW)	CY	\$2.75	2,637	\$7,252	0	\$0
	Drainage	LF	\$300.00	400	\$120,000	0	\$0
4	7"-3600 PSI concrete street pavement	SY	\$42.00	1,111	\$46,662	0	\$0
5	6"-3600 PSI conc. parking	SY	\$40.00	1,082	\$43,280	0	\$(
6	6"(33lbs./sy) lime stabilized subgrade	SY	\$2.75	2,368	\$6,512	0	\$0
7	Hydrated lime material	TN	\$175.00	39	\$6,825	0	\$0
8	Barrier free ramps	EA	\$1,250.00	0	\$0	4	\$5,000
9	Street signs	EA	\$650.00	0	\$0	2	\$1,300
	6' wide concrete sidewalk	SF	\$4.00	4,800	\$19,200	0	\$0
11	Additional concrete sidewalk for total of 12' each side	SF	\$4.00	0	\$0	4,800	\$19,200
12	Testing	SY	\$0.90	2,368	\$2,131	0	\$0
13	Payment, performance & maintenance bonds	LS	3.00%	1	\$7,604	1	\$765
14	Shade tree with 4'x4' metal grate (30' on center e.s.)	EA	\$1,200.00	0	\$0	26	\$31,200
OT/	AL COST OF STREET " D1"				\$261,066		\$57,465

STREET "D2"

	Street "D2"	Units	Cost	Quantity	Total	Quantity	Total
	Length of Street Segment (LF)		340	25'	В-В	25' E	3-B
1	Erosion control measures	STA	\$400.00	3	\$1,360.00	0	\$0
2	Excavation (2' in depth width of ROW)	CY	\$2.75	2,241	\$6,164	0	\$0
3	Drainage	LF	\$200.00	340	\$68,000	0	\$0
4	7"-3600 PSI concrete street pavement	SY	\$42.00	944	\$39,648	0	\$0
5	6"-3600 PSI conc. parking	SY	\$40.00	1,225	\$49,000	0	\$0
6	6"(33lbs./sy) lime stabilized subgrade	SY	\$2.75	2,343	\$6,443	0	\$0
	Hydrated lime material	TN	\$175.00	39	\$6,825	0	\$0
8	Barrier free ramps	EA	\$1.250.00	0	\$0	4	\$5,000
9	Street signs	EA	\$650.00	0	\$0	2	\$1,300
10	6' wide concrete sidewalk	SF	\$4.00	4,080	\$16,320	0	\$0
11	Additional concrete sidewalk for total of 12' each side	SF	\$4.00	0	\$0	4,080	\$16,320
12	Testing	SY	\$0.90	2,343	\$2,109	0	\$0
	Payment, performance & maintenance bonds	LS	3.00%	1	\$5.876	1	\$679
	Shade tree with 4'x4' metal grate (30' on center e.s.)	EA	\$1,200.00	0	\$0	24	\$28,800
_	AL COST OF STREET " D2"	1			\$201,745		\$52,099

STREET "D3"

Street "D3"	Units	Cost	Quantity	Total	Quantity	Total
Length of Street Segment (LF)		200	25'	3-B	25' E	3-В
1 Erosion control measures	STA	\$400.00	2	\$800.00	0	\$0
2 Excavation (2' in depth width of ROW)	CY	\$2.75	726	\$1,996	0	\$0
3 Drainage	LF	\$200.00	200	\$40,000	0	\$0
4 7"-3600 PSI concrete street pavement	SY	\$42.00	761	\$31,962	0	\$0
5 6"-3600 PSI conc. parking	SY	\$40.00	0	\$0	0	S
6 6"(33lbs./sy) lime stabilized subgrade	SY	\$2,75	822	\$2,261	0	\$0
7 Hydrated lime material	TN	\$175.00	14	\$2,450	0	Ş
8 Barrier free ramps	EA	\$1,250.00	0	\$0	2	\$2,500
9 Street signs	EA	\$650.00	0	\$0	1	\$650
10 6' wide concrete sidewalk	SF	\$4.00	2,400	\$9,600	0	\$0
11 Additional concrete sidewalk for total of 12' each side	SF	\$4.00	0	\$0	2,400	\$9,600
12 Testing	SY	\$0.90	822	\$740	0	\$0
13 Payment, performance & maintenance bonds	LS	3.00%	1	\$2,694	1	\$383
14 Shade tree with 4'x4' metal grate (30' on center e.s.)	EA	\$1,200.00	0	\$0	12	\$14,400
DTAL COST OF STREET " D3"			1	\$92,503		\$27,533

TOTAL COST OF STREET " D" \$555,314 \$137,096

As of September 30, 2023

						Put	olic
STRE	ET "E1"			Put	olic	Enhand	ement
	Street "E1"	Units	Cost	Quantity	Total	Quantity	Total
	Length of Street Segment (LF)		440	25'	B-B	25'	B-B
1	Erosion control measures	STA	\$400.00	4	\$1,760.00	0	\$0
2	Excavation (2' in depth width of ROW)	CY	\$2.75	2,770	\$7,619	0	\$0
3	Drainage	LF	\$100.00	440	\$44,000	0	\$0
4	7"-3600 PSI concrete street pavement	SY	\$42.00	1,222	\$51,324	0	\$0
	6"-3600 PSI conc. parking	SY	\$40.00	1,382	\$55,280	0	\$0
6	6"(33lbs./sy) lime stabilized subgrade	SY	\$2.75	2,812	\$7,733	0	\$0
7	Hydrated lime material	TN	\$175.00	46	\$8,050	0	\$0
8	Barrier free ramps	EA	\$1,250.00	0	\$0	6	\$7,500
9	Street signs	EA	\$650.00	0	\$0	2	\$1,300
10	6' wide concrete sidewalk	SF	\$4.00	5,280	\$21,120	0	\$0
11	Additional concrete sidewalk for total of 12' each side	SF	\$4.00	0	\$0	5,280	\$21,120
12	Testing	SY	\$0.90	2,812	\$2,531	0	\$0
13	Payment, performance & maintenance bonds	LS	3.00%	1	\$5,982	1	\$898
14	Shade tree with 4'x4' metal grate (30' on center e.s.)	EA	\$1,200.00	0	\$0	35	\$42,000
SUB	TOTAL				\$205,399		\$72,818

	Street "E2"	Units	Cost	Quantity	Total	Quantity	Total
	Length of Street Segment (LF)		390	25'	B-B	25' E	3-B
1	Erosion control measures	STA	\$400.00	4	\$1,560.00	0	\$0
2	Excavation (2' in depth width of ROW)	CY	\$2.75	2,571	\$7,071	0	\$0
3	Drainage	LF	\$100.00	390	\$39,000	0	\$0
4	7"-3600 PSI concrete street pavement	SY	\$42.00	1,083	\$45,486	0	\$0
5	6"-3600 PSI conc. parking	SY	\$40.00	1,358	\$54,320	0	\$0
6	6"(33lbs./sy) lime stabilized subgrade	SY	\$2.75	2,637	\$7,252	0	\$0
7	Hydrated lime material	TN	\$175.00	44	\$7,700	0	\$0
8	Barrier free ramps	EA	\$1,250.00	0	\$0	4	\$5,000
9	Street signs	EA	\$650.00	0	\$0	2	\$1,300
10	6' wide concrete sidewalk	SF	\$4.00	4,680	\$18,720	0	\$0
11	Additional concrete sidewalk for total of 12' each side	SF	\$4,00	0	\$0	4,680	\$18,720
	Testing	SY	\$0.90	2,637	\$2,373	0	\$0
13	Payment, performance & maintenance bonds	LS	3.00%	1	\$5,504	1	\$751
	Shade tree with 4'x4' metal grate (30' on center e.s.)	EA	\$1,200,00	0	\$0	26	\$31,200
	TOTAL				\$188,986		\$56,971

STREET "E3"

	Units	Cost	Quantity	Total	Quantity	Total
Segment (LF)	1	200	25'	B-B	25' E	3-B
easures	STA	\$400.00	2	\$800.00	0	\$(
depth width of ROW)	CY	\$2.75	725	\$1,994	0	\$
	LF	\$100.00	200	\$20,000	0	\$
ete street pavement	SY	\$42.00	761	\$31,962	0	\$(
parking	SY	\$40.00	0	\$0	0	\$
stabilized subgrade	SY	\$2.75	822	\$2,261	0	\$
erial	TN	\$175.00	14	\$2,450	0	S
	EA	\$1,250.00	0	\$0	2	\$2,50
	EA	\$650.00	0	\$0	1	\$65
idewalk	SF	\$4.00	2,400	\$9,600	0	\$
e sidewalk for total of 12' each side	SF	\$4.00	0	\$0	2,400	\$9,60
	SY	\$0.90	822	\$740	0	\$
ance & maintenance bonds	LS	3.00%	1	\$2,094	1	\$38
x4' metal grate (30' on center e.s.)	EA	\$1,200.00	0	\$0	13	\$15,60
				\$71,900		\$28,73
	Segment (LF) easures depth width of ROW) rete street pavement parking stabilized subgrade terial idewalk e sidewalk for total of 12' each side ance & maintenance bonds x4' metal grate (30' on center e.s.)	Segment (LF) basures STA depth width of ROW) CY LF rete street pavement SY parking SY stabilized subgrade SY tetrial TN EA EA idewalk SF e sidewalk for total of 12' each side SF ance & maintenance bonds LS	Segment (LF) 200 basures STA \$400.00 depth width of ROW) CY \$2.75 LF \$100.00 rete street pavement SY \$42.00 parking SY \$40.00 stabilized subgrade SY \$42.00 stabilized subgrade SY \$42.00 terial TN \$175.00 EA \$1,250.00 EA idewalk SF \$4.00 e sidewalk for total of 12' each side SF \$4.00 SY \$0.90 ance & maintenance bonds LS 3.00%	Segment (LF) 200 25' basures STA \$400.00 2 depth width of ROW) CY \$2.75 725 LF \$100.00 200 200 rete street pavement SY \$42.00 761 .parking SY \$40.00 0 stabilized subgrade SY \$2.75 822 terial TN \$175.00 14 EA \$1,250.00 0 0 EA \$650.00 0 0 idewalk SF \$4.00 2,400 e sidewalk for total of 12' each side SF \$4.00 0 SY \$0.90 822 822 80.90 822 ance & maintenance bonds LS 3.00% 1 1	Segment (LF) 200 25' B-B assures STA \$400.00 2 \$800.00 depth width of ROW) CY \$2.75 725 \$1,994 LF \$100.00 200 \$20,000 rete street pavement SY \$42.00 761 \$31,962 parking SY \$40.00 0 \$0 stabilized subgrade SY \$40.00 0 \$0 stabilized subgrade SY \$40.00 0 \$0 terial TN \$175.00 14 \$2,450 EA \$1,250.00 0 \$0 \$0 idewalk SF \$4.00 2,400 \$9,600 e sidewalk for total of 12' each side SF \$4.00 0 \$0 SY \$0.90 822 \$740 ance & maintenance bonds LS 3.00% 1 \$2,094 x4' metal grate (30' on center e.s.) EA \$1,200.00 0 \$0 <td>Segment (LF) 200 25' B-B 25' B basures STA \$400.00 2 \$800.00 0 depth width of ROW) CY \$2.75 725 \$1,994 0 LF \$100.00 200 \$20,000 0 0 rete street pavement SY \$42.00 761 \$31,962 0 parking SY \$40.00 0 \$0 0 parking SY \$40.00 0 \$0 0 stabilized subgrade SY \$2.75 822 \$2,261 0 terial TN \$175.00 14 \$2,450 0 EA \$1,250.00 0 \$0 2 idewalk SF \$4.00 \$0 \$0 1 idewalk SF \$4.00 0 \$0 2,400 e sidewalk for total of 12' each side SF \$4.00 0 \$0 2,400 SY \$0.90 822 \$740<!--</td--></td>	Segment (LF) 200 25' B-B 25' B basures STA \$400.00 2 \$800.00 0 depth width of ROW) CY \$2.75 725 \$1,994 0 LF \$100.00 200 \$20,000 0 0 rete street pavement SY \$42.00 761 \$31,962 0 parking SY \$40.00 0 \$0 0 parking SY \$40.00 0 \$0 0 stabilized subgrade SY \$2.75 822 \$2,261 0 terial TN \$175.00 14 \$2,450 0 EA \$1,250.00 0 \$0 2 idewalk SF \$4.00 \$0 \$0 1 idewalk SF \$4.00 0 \$0 2,400 e sidewalk for total of 12' each side SF \$4.00 0 \$0 2,400 SY \$0.90 822 \$740 </td

STR	EET "F"			Put	olic	Pub Enhanc	
1	Street "F3"	Units	Cost	Quantity	Total	Quantity	Total
	Length of Street Segment (LF)		190	25' 1	3-B	25' E	3-B
1	Erosion control measures	STA	\$400.00	2	\$760.00	0	\$0
2	Excavation (2' in depth width of ROW)	CY	\$2.75	690	\$1,896	0	\$0
3	Drainage	LF	\$100.00	190	\$19,000	0	\$0
4	7"-3600 PSI concrete street pavement	SY	\$42.00	698	\$29,316	0	\$0
5	6"-3600 PSI conc. parking	SY	\$40.00	0	\$0	0	\$0
6	6"(33lbs./sy) lime stabilized subgrade	SY	\$2.75	754	\$2,074	0	\$0
	Hydrated lime material	TN	\$175.00	12	\$2,100	0	\$0
8	Barrier free ramps	EA	\$1,250.00	0	\$0	2	\$2,500
9	Street signs	EA	\$650.00	0	\$0	1	\$650
10	6' wide concrete sidewalk	SF	\$4.00	2,280	\$9,120	0	\$0
11	Additional concrete sidewalk for total of 12' each side	SF	\$4.00	0	\$0	2,280	\$9,120
	Testing	SY	\$0.90	754	\$679	0	\$0
	Payment, performance & maintenance bonds	LS	3.00%	1	\$1,948	1	\$368
	Shade tree with 4'x4' metal grate (30' on center e.s.)	EA	\$1,200.00	0	\$0	12	\$14,400
SUB	TOTAL	1 1			\$66,893		\$27,038

	Street "F2"	Units	Cost	Quantity	Total	Quantity	Total
	Length of Street Segment (LF)	1	300	25'	B-B	25' E	-В
1	Erosion control measures	STA	\$400.00	3	\$1,200.00	0	\$0
2	Excavation (2' in depth width of ROW)	CY	\$2.75	1,978	\$5,439	0	\$0
3	Drainage	LF	\$100.00	300	\$30,000	0	\$0
4	7"-3600 PSI concrete street pavement	SY	\$42.00	833	\$34,986	0	\$0
5	6"-3600 PSI conc. parking	SY	\$40.00	962	\$38,480	0	\$0
6	6"(33lbs./sy) lime stabilized subgrade	SY	\$2.75	1,795	\$4,936	0	\$0
7	Hydrated lime material	TN	\$175.00	32	\$5,600	0	\$0
8	Barrier free ramps	EA	\$1,250.00	0	\$0	4	\$5,000
9	Street signs	EA	\$650.00	0	\$0	2	\$1,300
10	6' wide concrete sidewalk	SF	\$4.00	3,600	\$14,400	0	\$0
11	Additional concrete sidewalk for total of 12' each side	SF	\$4.00	0	\$0	3,600	\$14,400
12	Testing	SY	\$0.90	1.795	\$1,616	0	\$0
13	Payment, performance & maintenance bonds	LS	3.00%	1	\$4,100	1	\$621
14	Shade tree with 4'x4' metal grate (30' on center e.s.)	EA	\$1,200.00	0	\$0	20	\$24,000
	TOTAL				\$140,756		\$45,321

	Street "F1"	Units	Cost	Quantity	Total	Quantity	Total
	Length of Street Segment (LF)		500	25'	B-B	25' E	3-B
1	Erosion control measures	STA	\$400.00	5	\$2,000.00	0	\$0
2	Excavation (2' in depth width of ROW)	CY	\$2.75	3,296	\$9,065	0	\$0
3	Drainage	LF	\$200.00	500	\$100,000	0	\$0
4	7"-3600 PSI concrete street pavement	SY	\$42.00	1,389	\$58,338	0	\$0 \$0
5	6"-3600 PSI conc. parking	SY	\$40.00	1,312	\$52,480	0	\$0
6	6"(33lbs./sy) lime stabilized subgrade	SY	\$2.75	2,917	\$8,022	0	\$0
7	Hydrated lime material	TN	\$175.00	48	\$8,400	0	\$0
8	Barrier free ramps	EA	\$1.250.00	0	\$0	4	\$5,000
9	Street signs	EA	\$650.00	0	\$0	2	\$1,300
10	6' wide concrete sidewalk	SF	\$4.00	6.000	\$24,000	0	\$0
11	Additional concrete sidewalk for total of 12' each side	SF	\$4.00	0	\$0	6,000	\$24,000
	Testing	SY	\$0.90	2.917	\$2,625	0	\$0
13	Payment, performance & maintenance bonds	LS	3.00%	1	\$7,948	1	\$909
14	Shade tree with 4'x4' metal grate (30' on center e.s.)	EA	\$1,200.00	0	\$0	32	\$38,400
SUB	TOTAL				\$272,878		\$69,609

As of September 30, 2023

				Put	olic	Put Enhand	
-	Street "F4"	Units	Cost	Quantity	Total	Quantity	Total
	Length of Street Segment (LF)		260	25' 1	B-B	25'	B-B
1	Erosion control measures	STA	\$400.00	3	\$1,040.00	0	\$0
2	Excavation (2' in depth width of ROW)	CY	\$2.75	944	\$2,595	0	\$0
3	Drainage	LF	\$100.00	260	\$26,000	0	\$0
4	7"-3600 PSI concrete street pavement	SY	\$42.00	848	\$35,616	0	\$0
5	6"-3600 PSI conc. parking	SY	\$40.00	0	\$0	0	\$0
6	6"(33lbs./sy) lime stabilized subgrade	SY	\$2.75	916	\$2,519	0	\$0
	Hydrated lime material	TN	\$175.00	15	\$2,625	0	\$0
8	Barrier free ramps	EA	\$1,250.00	0	\$0	4	\$5,000
9	Street signs	EA	\$650.00	0	\$0	2	\$1,300
10	6' wide concrete sidewalk	SF	\$4.00	3,120	\$12,480	0	\$0
11	Additional concrete sidewalk for total of 12' each side	SF	\$4.00	0	\$0	3,120	\$12,480
12	Testing	SY	\$0.90	916	\$824	0	\$0
13	Payment, performance & maintenance bonds	LS	3.00%	1	\$2,511	1	\$563
14	Shade tree with 4'x4' metal grate (30' on center e.s.)	EA	\$1,200.00	0	\$0	18	\$21,600
BUB.	TOTAL	i i			\$86,211		\$40,943
OT/	AL COST OF STREET " F"	_			\$566.738		\$182,912

STREET "C"

_	Street "G4"	Units	Cost	Quantity	Total	Quantity	Total
	Length of Street Segment (LF)		180	25' 8	3-В	25'	B-B
1	Erosion control measures	STA	\$400.00	2	\$720.00	0	\$0
2	Excavation (2' in depth width of ROW)	CY	\$2.75	653	\$1,797	0	\$0
3	Drainage	LF	\$100.00	180	\$18,000	0	\$0
4	7"-3600 PSI concrete street pavement	SY	\$42.00	782	\$32,844	0	\$0
5	6"-3600 PSI conc. parking	SY	\$40.00	0	\$0	0	\$0
	6"(33lbs./sv) lime stabilized subgrade	SY	\$2,75	845	\$2,324	0	\$0
7	Hydrated lime material	TN	\$175.00	14	\$2,450	0	\$0
8	Barrier free ramps	EA	\$1,250.00	0	\$0	2	\$2,500
9	Street signs	EA	\$650.00	0	\$0	1	\$650
10	6' wide concrete sidewalk	SF	\$4.00	2,160	\$8,640	0	\$0
11	Additional concrete sidewalk for total of 12' each side	SF	\$4.00	0	\$0	2,160	\$8,640
12	Testing	SY	\$0.90	845	\$761	0	\$0
13	Payment, performance & maintenance bonds	LS	3.00%	1	\$2,026	1	\$354
14	Shade tree with 4'x4' metal grate (30' on center e.s.)	EA	\$1,200.00	0	\$0	12	\$14,400
SUB	TOTAL				\$69,561		\$26,544

	Street "G3"	Units	Cost	Quantity	Total	Quantity	Total
	Length of Street Segment (LF)		380	25'	B-B	25' 1	B-B
1	Erosion control measures	STA	\$400.00	4	\$1,520.00	0	\$0
2	Excavation (2' in depth width of ROW)	CY	\$2.75	2,505	\$6,889	0	\$0
3	Drainage	LF	\$100.00	380	\$38,000	0	\$0
4	7"-3600 PSI concrete street pavement	SY	\$42.00	1,056	\$44,352	0	\$0
5	6"-3600 PSI conc. parking	SY	\$40.00	1,075	\$43,000	0	\$0
6	6"(33lbs./sy) lime stabilized subgrade	SY	\$2.75	2,301	\$6,328	0	\$0
	Hydrated lime material	TN	\$175.00	38	\$6,650	0	\$0
8	Barrier free ramps	EA	\$1,250.00	0	\$0	2	\$2,500
9	Street signs	EA	\$650.00	0	\$0	2	\$1,300
10	6' wide concrete sidewalk	SF	\$4.00	4,560	\$18,240	0	\$0
11	Additional concrete sidewalk for total of 12' each side	SF	\$4.00	0	\$0	4,560	\$18,240
12	Testing	SY	\$0.90	2,301	\$2,071	0	\$0
13	Payment, performance & maintenance bonds	LS	3.00%	1	\$5,011	1	\$661
	Shade tree with 4'x4' metal grate (30' on center e.s.)	EA	\$1,200.00	0	\$0	24	\$28,800
SUB	TOTAL				\$172,061		\$51,501

As of September 30, 2023

				Dut	lie	Pub Enhanc	
	A	1		Put			
	Street "G2"	Units	Cost	Quantity	Total	Quantity	Total
	Length of Street Segment (LF)		550	25'	B-B	25' E	3-B
1	Erosion control measures	STA	\$400.00	6	\$2,200.00	0	\$0
2	Excavation (2' in depth width of ROW)	CY	\$2.75	1,996	\$5,490	0	\$0
3	Drainage	LF	\$100.00	550	\$55,000	0	\$0
4	7"-3600 PSI concrete street pavement	SY	\$42.00	1,465	\$61,530	0	\$0
5	6"-3600 PSI conc. parking	SY	\$40.00	0	\$0	0	\$0
6	6"(33lbs./sy) lime stabilized subgrade	SY	\$2.75	1,582	\$4,351	0	\$0
7	Hydrated lime material	TN	\$175.00	26	\$4,550	0	\$0
8	Barrier free ramps	EA	\$1,250.00	0	\$0	4	\$5,000
9	Street signs	EA	\$650.00	0	\$0	2	\$1,300
10	6' wide concrete sidewalk	SF	\$4.00	6,600	\$26,400	0	\$0
	Additional concrete sidewalk for total of 12' each side	SF	\$4.00	0	\$0	6,600	\$26,400
12	Testing	SY	\$0.90	1,582	\$1,424	0	\$0
13	Payment, performance & maintenance bonds	LS	3.00%	1	\$4,828	1	\$981
14	Shade tree with 4'x4' metal grate (30' on center e.s.)	EA	\$1,200.00	0	\$0	36	\$43,200
SUB	TOTAL				\$165,772		\$76,881

	Street "G1"	Units	Cost	Quantity	Total	Quantity	Total
-	Length of Street Segment (LF)		310	25'	B-B	25'	в-в
1	Erosion control measures	STA	\$400.00	3	\$1,240.00	0	\$0
2	Excavation (2' in depth width of ROW)	CY	\$2.75	2,044	\$5,620	0	\$0
	Drainage	LF	\$100.00	310	\$31,000	0	\$0
4	7"-3600 PSI concrete street pavement	SY	\$42.00	861	\$36,162	0	\$0
5	6"-3600 PSI conc. parking	SY	\$40.00	841	\$33,640	0	\$0
6	6"(33lbs./sy) lime stabilized subgrade	SY	\$2.75	1,838	\$5,055	0	\$0
	Hydrated lime material	TN	\$175.00	30	\$5,250	0	\$0
8	Barrier free ramps	EA	\$1,250.00	0	\$0	2	\$2,500
9	Street signs	EA	\$650.00	0	\$0	2	\$1,300
10	6' wide concrete sidewalk	SF	\$4.00	3,720	\$14,880	0	\$0
11	Additional concrete sidewalk for total of 12' each side	SF	\$4.00	0	\$0	3,720	\$14,880
	Testing	SY	\$0.90	1,838	\$1,654	0	\$0
13	Payment, performance & maintenance bonds	LS	3.00%	1	\$4,035	1	\$560
	Shade tree with 4'x4' metal grate (30' on center e.s.)	EA	\$1,200.00	0	\$0	20	\$24,000
SUB	TOTAL	1			\$138,536		\$43,240

TOTAL COST OF STREET "G"

\$545,931 \$198,166

Street	"R1"
Outoor	

-	Street "R1"	Units	Cost	Quantity	Total	Quantity	Total
_	Length of Street Segment (LF)		740	25'	B-B	25' E	3-B
1	Erosion control measures	STA	\$400.00	7	\$2,960.00	0	\$0
2	Excavation (2' in depth width of ROW)	CY	\$2.75	3,563	\$9,798	0	\$0
3	Drainage	LF	\$100.00	740	\$74,000	0	\$0
4	6"-3600 PSI concrete street pavement	SY	\$36.00	2,056	\$74,016	0	\$0
5	6"-3600 PSI conc. parking	SY	\$40.00	973	\$38,920	0	şc
	6"(33lbs./sy) lime stabilized subgrade	SY	\$2.75	3,270	\$8,993	0	\$0
7	Hydrated lime material	TN	\$175.00	54	\$9,450	0	\$0
8	Barrier free ramps	EA	\$1,250.00	0	\$0	0	\$0
9	Street signs	EA	\$650.00	0	\$0	1	\$650
10	6' wide concrete sidewalk	SF	\$4.00	8,880	\$35,520	0	\$0
	Additional concrete sidewalk for total of 12' each side	SF	\$4.00	0	\$0	8,880	\$35,520
	Testing	SY	\$0.90	3,270	\$2,943	0	\$0
13	Payment, performance & maintenance bonds	LS	3.00%	1	\$7,698	1	\$1,085
14	Shade tree with 4'x4' metal grate (30' on center e.s.)	EA	\$1,200.00	0	\$0	50	\$60,000
OT	AL COST OF STREET " R1"	1			\$264,298		\$97,255

_	Street "R2"	Units	Cost	Pub	Total	Enhanc Quantity	Total
_		Units		the second s			
	Length of Street Segment (LF)		450	25' 1		25' E	
	Erosion control measures	STA	\$400.00	5	\$1,800.00	0	\$
2	Excavation (2' in depth width of ROW)	CY	\$2.75	2,167	\$5,958	0	\$
3	Drainage	LF	\$100.00	450	\$45,000	0	\$
4	6"-3600 PSI concrete street pavement	SY	\$36.00	1,250	\$45,000	0	\$
5	6"-3600 PSI conc. parking	SY	\$40.00	499	\$19,960	0	\$
6	6"(33lbs./sy) lime stabilized subgrade	SY	\$2.75	1,889	\$5,195	0	\$
7	Hydrated lime material	TN	\$175.00	31	\$5,425	0	\$
8	Barrier free ramps	EA	\$1,250.00	0	\$0	4	\$5,00
9	Street signs	EA	\$650.00	0	\$0	2	\$1,30
10	6' wide concrete sidewalk	SF	\$4.00	5,400	\$21,600	0	\$
11	Additional concrete sidewalk for total of 12' each side	SF	\$4.00	0	\$0	5,400	\$21,60
12	Testing	SY	\$0.90	1,889	\$1,700	0	\$
13	Payment, performance & maintenance bonds	LS	3.00%	1	\$4,549	1	\$83
	Shade tree with 4'x4' metal grate (30' on center e.s.)	EA	\$1,200.00	0	\$0	30	\$36,00
	AL COST OF STREET " R2"				\$156,187		\$64,73

A1. Water On-Site (CIP)	Unit	Cost	Quant	Total
1 36" RCCP Pipe	LF	\$165.00	0	\$0
2 16" PVC Pipe	LF	\$60.00	10,005	\$600,300
3 12" PVC Pipe	LF	\$40.00	0	S
4 36" Valve with vault	EA	\$25,000.00	0	S
5 16" Valves	EA	\$5,500.00	12	\$66,00
6 12" Valves	EA	\$2,250.00	0	\$00,000
7 6" Valves	EA	\$850.00	12	\$10.20
8 Fire hydrants	EA	\$3,000.00	12	\$36,000
9 Fittings (1 ton per 1000')	TON	\$7,500.00	10.01	\$75,03
10 Connect to existing pipe	EA	\$3,500.00	4	\$14,00
	LF	\$0.50		\$5,00
11 Trench safety			10,005	
12 Testing	<u></u>	\$2.00	10,005	\$20,01
13 Payment, performance & maint bonds	LS	3.00%	1	\$24,79
TOTAL				\$851,34
A2. Water On-Site (Public)	Unit	Cost	Quant	Total
1 16" PVC Pipe	LF	\$60.00	0	s s
2 12" PVC Pipe	LF	\$40.00	14,715	\$588,60
3 16" Valves	EA	\$5,500.00	0	\$
4 12" Valves	EA	\$2,250.00	37	\$83,25
5 6" Valves	EA	\$850.00	37	\$31,45
6 Fire hydrants	EA	\$3,000.00	37	\$111,00
7 Fittings (1 ton per 1000')	TON	\$5,000.00	14.72	\$73,57
8 Concrete encasement	LF	\$35.00	294	\$10,30
9 Connect to existing pipe	EA	\$1,500.00	6	\$9,00
10 Trench safety	LF	\$0.50	14,715	\$7,35
11 Testing	LF	\$2.00	14,715	\$29,43
12 Payment, performance & maint bonds	LS	3.00%	1	\$28,31
TOTAL	1			\$972,28
A2 Wates On Site (Decalesce)	Itali	Cent	Ourset 1	Tatal
A3. Water On-Site (Developer)	Unit	Cost	Quant	Total
1 8" PVC Pipe	LF	\$25.00	13,010	\$325,25
2 8" Valves	EA	\$2,250.00	33	\$74,25
3 6" Valves	EA	\$850.00	37	\$31,45
4 Fire hydrants	EA	\$3,000.00	37	\$111,00
5 Fittings (1 ton per 1000')	TON	\$4,000.00	13.01	\$52,04
6 Concrete encasement	LF	\$35.00	260	\$9,10
7 Connect to existing pipe	EA	\$1,500.00	4	\$6,00
8 Trench safety	LF	\$0.50	13,010	\$6,50
9 Testing	LF	\$2.00	13,010	\$26,02
10 Payment, performance & maint bonds	LS	3.00%	1	\$19,24
TOTAL				\$660,87
			0	7.1.1
B1, Sanitary Sewer Off-Site (CIP)	Units	Cost	Quant	Total
1 18" SDR 26 PVC Pipe	LF	\$85.00	7,360	\$625,60
2 5' Diameter manhole	EA	\$6,500.00	15	\$97,50
3 Concrete encasement	LF	\$45.00	147	\$6,62
4 Connect to existing manhole	EA	\$2,500.00	1	\$2,50
5 Trench safety	LF	\$0.50	7,360	\$3,68
6 Testing	LF	\$2.00	7,360	\$14,72
7 Payment, performance & maint bonds	LS	3.0%	1	\$22,51
reavinent, performance & many bonds		0.0.0		

B2.	Sanitary Sewer On-Site (CIP)	Units	Cost	Quant	Total
1	18" PVC Pipe	LF	\$65.00	2,790	\$181,350
2	12" PVC Pipe	LF	\$55.00	330	\$18,150
3	10" PVC Pipe	LF	\$40.00	0	\$0
4	8" PVC Pipe	LF	\$25.00	0	\$0
5	Concrete encasement	LF	\$35.00	62	\$2,184
6	5' Diameter manhole	EA	\$5,500.00	9	\$49,500
7	Connect to existing manhole	EA	\$1,500.00	1	\$1,500
8	Trench safety	LF	\$0.50	3,120	\$1,560
9	Testing	LF	\$2.00	3,120	\$6,240
10	Payment, performance & maint bonds	LS	3.0%	1	\$7,815
τοτ	AL				\$268,299

B3.	Sanitary Sewer On-Site (Public)	Units	Cost	Quant	Total
1	12" PVC Pipe	LF	\$55.00	2,490	\$136,950
2	10" PVC Pipe	LF	\$40.00	0	\$0
3	8" PVC Pipe	LF	\$25.00	8,785	\$219,625
4	Concrete encasement	LF	\$35.00	226	\$7,893
5	5' Diameter manhole	EA	\$5,500.00	32	\$176,000
6	Connect to existing manhole	EA	\$1,500.00	1	\$1,500
	Trench safety	LF	\$0.50	11,275	\$5,638
8	Testing	LF	\$2.00	11,275	\$22,550
9	Payment, performance & maint bonds	LS	3.0%	1	\$17,105
TOT	AL				\$587,260

B4.	Sanitary Sewer On-Site (Developer)	Units	Cost	Quant	Total
1	12" PVC Pipe	LF	\$55.00	0	\$0
2	10" PVC Pipe	LF	\$40.00	0	\$0
3	8" PVC Pipe	LF	\$25.00	3,160	\$79,000
4	Concrete encasement	LF	\$35.00	63	\$2,212
5	5' Diameter manhole	EA	\$5,500.00	9	\$49,500
6	Connect to existing manhole	EA	\$1,500.00	1	\$1,500
7	Trench safety	LF	\$0,50	3,160	\$1,580
8	Testing	LF	\$2.00	3,160	\$6,320
9	Payment, performance & maint bonds	LS	3.0%	1	\$4,203
TOT	AL				\$144,315

C.	Drainage (Multi-box Culvert Drainage along US 380)	Units	Cost	Quant	Total
1	4 barrel 8' x 3' RCB	LF	\$1,100.00	1,500	\$1,650,000
2	Storm junction box	EA	\$15,000.00	3	\$45,000
3	Wing wall at 4 barrel 8' x 3' RCB	EA	\$30,000.00	1	\$30,000
4	Rock rip rap	SY	\$85.00	80	\$6,800
5	Trench safety	LF	\$0.35	1,500	\$525
6	Testing	LF	\$1.25	1,500	\$1,875
7	Payment, performance & maint bonds	LS	3.00%	1	\$52,026
TO	TAL				\$1,786,226

D. Parking Deck Infrastructure	Total
1 PARKING DECK D1-5 LEVELS (each level 185 spaces @ \$12,000 per space)	\$13,320,000
2 PARKING DECK F1-5 LEVELS (each level 135 spaces @ \$12,000 per space)	\$9,720,000
3 PARKING DECK G1-5 LEVELS (each level 330 spaces @ \$12,000 per space)	\$23,760,000
4 PARKING DECK R1-5 LEVELS (each level 190 spaces @ \$12,000 per space)	\$13,680,000
5 PARKING DECK R2-4 LEVELS (each level 110 spaces @ \$12,000 per space)	\$6,336,000
6 CONTINGENCY (10%)	\$6,681,600
TOTAL	\$73,497,600

As of September 30, 2023

REIMBURSEMENTS								
REIMBURSEMENT NO. 1	FY 2015	\$200,749.95						
REIMBURSEMENT NO. 2	FY 2016	\$1,147,498.19						
REIMBURSEMENT NO. 3	FY 2017	\$589,347.42						
REIMBURSEMENT NO. 4	FY 2018	\$44,938.85						
REIMBURSEMENT NO. 4A	FY 2018	\$252,478.79						
REIMBURSEMENT NO. 5	FY 2019	\$46,511.71						
REIMBURSEMENT NO. 6	FY 2020	\$47,441.06						
REIMBURSEMENT NO. 7	FINAL	\$14,889.51						
REIMBURSEMENT NO. 8	FY 2022	-						
REIMBURSEMENT NO. 9	FY 2023	-						
TOTAL BILLED TO DATE		\$2,343,855.48						

CAPITAL IMPROVEMENT PLAN BUDGET

* Reimbursement No. 4 request submitted to Engineering was denied due to ineligible costs. This is accrued interest.

** Reimbursement No. 4A is payable to Longo Toyota for remaining balance for Mahard Parkway.

***Accrued interest only.

****Accrued interest for final period of 6/1/20 - 09/22/20.

*****All interest on original terminated agreement paid in full. Longo and new MSW Prosper 380, LP agreement do not require interest payments on outstanding balances.

As of September 30, 2023

ANNUAL FINANCIAL REPORT

Chapter 311.016 of V.C.T.A. requires the following information as part of the annual report on the status of the TIRZ District. Information is contained in detail on the financial statement.

1. Amount and source of revenue in the tax increment fund established for the zone:

\$ 41,676 Total Revenue

2. Amount and purpose of expenditures from the fund:

\$

41,006 Total Expenditures

3. Amount of Principal and Interest due on outstanding indebtedness is as follows:

- A. Contributions /Advances from developers— \$1,332,391.63.
- B. Bonds issued and payment schedule to retire bonds—none.

4. Tax Increment base and current captured appraised value retained by the zone:

A. Tax Increment base	and current captured a	ppraised value retaine	d for Tax Year 2022:
Taxing	Net Taxable Value	Base Year*	Captured App. Value
Jurisdiction	Tax Year	Value (with AG)	Fiscal Year
	2021	Jan. 1, 2014	2022- 2023
Town of Prosper	\$9,290,255	\$29,413	\$9,260,842
Collin County	\$9,290,255	\$29,413	\$9,260,842

B. Tax Increment base and expected captured appraised value for Tax Year 2023:

Taxing	Net Taxable Value	Base Year*	Captured App. Value
Jurisdiction	Tax Year	Value (with AG)	Fiscal Year
	2022	Jan. 1, 2014	2023-2024
Town of Prosper	\$11,104,312	\$29,413	\$11,074,899
Collin County	\$11,104,312	\$29,413	\$11,074,899

* Base Year Value as of January 1, 2014, is for Fiscal Year 2013-2014.

- 5. Captured appraised value by the municipality and other taxing units, the total amount of the tax increment received, and any additional information necessary to demonstrate compliance with the tax increment-financing plan adopted by the governing body of the municipality.
 - A. Captured appraised value shared by the municipality and other participating taxing jurisdictions received in Fiscal Year 2022-2023:

Taxing Jurisdiction	Participation Per \$100/Value	Amount of Fiscal Year 2022-2023
		Increment
Town of Prosper (70%)	\$ 0.510000	\$ 33,061
Collin County (50%)	\$ 0.152443	\$ 7,059
Total		\$ 40,120

As of September 30, 2023

ANNUAL FINANCIAL REPORT

- B. Amount of tax increment received in 2023 from the municipality and the other taxing jurisdictions based on 2021 valuations: \$ 40,120
- C. Amount of Rollback taxes for tax year 2022: \$ 0
- D. Expected appraised value shared by the municipality and other participating taxing jurisdictions to be received in Fiscal Year 2023-2024:

Taxing Jurisdiction	Participation Per \$100/Value	Amount of Fiscal Year 2023-2024
		Increment
Town of Prosper (70%)	\$ 0.510000	\$ 39,537
Collin County (50%)	\$ 0.149343	\$ 8,270
Total		\$ 47,807


E. Other information: None

As of September 30, 2023

TIRZ FUND FINANCIAL STATEMENT

	PITAL DJECTS	DEBT SERVICE		TOTAL	
Pasinning Dalanca.					
Beginning Balance: 10/1/22	\$ 24,835	\$ -	\$	24,835	
Revenues:					
Property Tax:					
Town	\$ 33,061	-	\$	33,061	
Delinquent	-	-		-	
County	7,059	-		7,059	
Property Rollback Taxes	-	-		-	
Sales Tax	-	-		-	
Impact Fees:					
Water Impact Fees	-	-		-	
Wastewater Impact Fees	-	-		-	
Thoroughfare Impact Fees	-	-		-	
380 Construction Sales Office	-	-		-	
Interest	1,556	-		1,556	
TOTAL REVENUES	\$ 41,676	\$ -	\$	41,676	
Expenditures:					
Land Purchases	\$ -	\$ -	\$	-	
Professional Services	-	-		-	
Construction/Improvements:					
Lower DB Sewer	41,006	-		41,006	
Mahard Parkway	-	-		-	
Interest Expense	-	-		-	
TOTAL EXPENDITURES	\$ 41,006	\$ -	\$	41,006	
Ending Balance:					
9/30/23	\$ 25,505	\$ -	\$	25,505	

As of September 30, 2023





TIRZ_2
Agricultural Land
Exempt Properties
Properties Not Applicable to Rollback Tax
Rollback Taxes Collected



As of September 30, 2023

REVENUES & EXPENDITURES

PAYMENT SUMMARIES

By Project:

TIRZ 2 Totals	Lower DB Sewer	Mahard Parkway						Interest	Construction Total	Totals
Amount	1,344,730.05	815,655.62	-	-	-	-	-	183,469.81	2,160,385.67	2,343,855.48
Paid	722,589.19	105,404.85	-	-	-	-	-	183,469.81	827,994.04	1,011,463.85
Remaining	622,140.86	710,250.77	-	-	-	-	-	-	1,332,391.63	1,332,391.63

By Payment Request:

		Lower DB Sewer	Mahard Parkway						Interest	
	Amount	95,345.10	105,404.85	-	-	-	-	-	-	200,749.95
Reimbursement #1 Totals	Paid	95,345.10	105,404.85	-	-	-	-	-	-	200,749.95
	Remaining	-	-	-	-	-	-	-	-	-
	Amount	1,082,892.73	64,605.46	-	-	-	-	-	-	1,147,498.19
Reimbursement #2 Totals	Paid	627,244.09	-	-	-	-	-	-	-	627,244.09
	Remaining	455,648.64	64,605.46	-	-	-	-	-	-	520,254.10
	Amount	166,492.22	393,166.52	-	-	-	-	-	29,688.68	589,347.42
Reimbursement #3 Totals	Paid	-	-	-	-	-	-	-	29,688.68	29,688.68
	Remaining	166,492.22	393,166.52	-	-	-	-	-	-	559,658.74
	Amount	-	-	-	-	-	-	-	44,938.85	44,938.85
Reimbursement #4 Totals	Paid	-	-	-	-	-	-	-	44,938.85	44,938.85
	Remaining	-	-	-	-	-	-	-	-	-
	Amount	-	252,478.79	-	-	-	-	-	-	252,478.79
Reimbursement #4A Totals	Paid	-	-	-	-	-	-	-	-	-
	Remaining	-	252,478.79	-	-	-	-	-	-	252,478.79
	Amount	-	-	-	-	-	-	-	46,511.71	46,511.71
Reimbursement #5 Totals	Paid	-	-	-	-	-	-	-	46,511.71	46,511.71
	Remaining	-	-	-	-	-	-	-	-	-
	Amount	-	-	-	-	-	-	-	47,441.06	47,441.06
Reimbursement #6 Totals	Paid	-	-	-	-	-	-	-	47,441.06	47,441.06
	Remaining	-	-	-	-	-	-	-	-	-
	Amount	-	-	-	-	-	-	-	14,889.51	14,889.51
Reimbursement #7 Totals	Paid	-	-	-	-	-	-	-	14,889.51	14,889.51
	Remaining	-	-	-	-	-	-	-	-	-

By Payments Made:

	Total Charges	PEDC Grant	2-May-2017	21-May-2019	30-Jun-2020	09/20 Int Recalc	30-Jun-21	30-Jun-22	01-Jul-23	Total Payments	Remaining Balance
Total Payment		500,000.00	153,628.50	19,958.86	16,503.80	82,047.32	13,771.06	184,548.61	41,005.70	1,011,463.85	1,332,391.63
Interest	183,469.81	-	7,026.25	19,958.86	16,503.80	82,047.32	13,771.06	44,162.52	-	183,469.81	-
Construction Costs	2,160,385.67	500,000.00	146,602.25	-	-	-	-	140,386.09	41,005.70	827,994.04	1,332,391.63