

Gun Violence in New Jersey

OVERVIEW

In an average year, 437 people die and 1,265 are wounded by guns in New Jersey. New Jersey has the 5th-lowest rate of gun violence in the US.



SOURCES:

Gun deaths: CDC, WONDER, five-year average: 2019-2023.

Gun violence trends: CDC, WONDER, 2014–2023.

Gun injuries: Everytown analysis of Healthcare Cost and Utilization Project (HCUP) data, 2020.

Cost of gun violence: Ted R. Miller and Bruce Lawrence analysis of CDC fatal injury: 2019 and HCUP nonfatal injury: 2019.

Rankings are based on the 50 states and Washington, DC, with first being highest, 51st lowest. Death and injury rankings are based on rates, economic cost rankings are based on average societal per-resident cost. Overall state gun violence rankings are calculated by adding count of gun deaths plus count of nonfatal gun injuries divided by population.

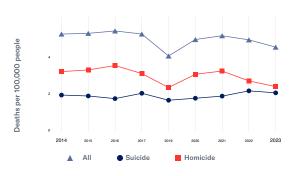
Totals do not always sum to 100% due to rounding.

EveryStat.org

Updated: May 2025

GUN DEATHS OVER TIME

In New Jersey, the rate of gun deaths decreased 13% from 2014 to 2023, compared to a 33% increase nationwide. The rate of gun suicides increased 6% and gun homicides decreased 25%, compared to a 20% increase and a 57% increase nationwide, respectively.

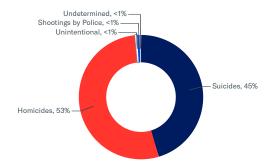


COST OF GUN VIOLENCE

New Jersey has the 3rd-lowest societal cost of gun violence in the US at \$594 per resident each year. Gun violence costs New Jersey \$5.3 billion each year, of which \$168.9 million is paid by taxpayers.

GUN DEATHS BY INTENT

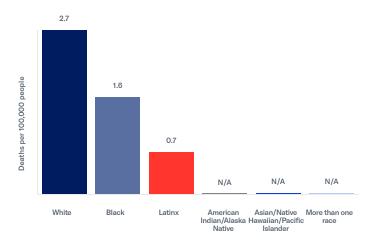
In New Jersey, 45% of gun deaths are suicides and 53% are homicides. This is compared to 56% and 40% nationwide, respectively.



GUN SUICIDES AND SUICIDE ATTEMPTS

Every year, an average of 198 people in New Jersey die by gun suicides and 13 are wounded by gun suicide attempts—a rate of 2.0 suicides and 0.1 suicide attempts per 100,000 people. New Jersey has the 3rd-lowest rate of gun suicides and gun suicide attempts in the US.

Gun Suicides By Race/Ethnicity in New Jersey



CHILDREN AND TEENS GUN DEATHS

Guns are the 3rd-leading cause of death among children and teens in New Jersey. In New Jersey, an average of 38 children and teens die by guns every year, of which 15% of these deaths are suicides and 83% are homicides. In the US, 30% of all gun deaths among children and teens are suicides and 65% are homicides.

SOURCES:

Gun suicides and gun homicides: CDC, WONDER, five-year average: 2019–2023. Homicides include shootings by police.

Gun suicide attempts and gun assaults: Everytown analysis of Healthcare Cost and Utilization Project (HCUP) data, 2020.

Children and teens gun deaths: CDC, WONDER, five-year average: 2019–2023, ages 0–19; Leading causes of death: CDC, WONDER, 2023, ages 1–19.

Intimate partner homicides: CDC, National Violent Death Reporting System, three-year average: 2020–2022.

Note: Gun violence data on EveryStat and in this fact sheet includes individuals who die or are wounded by guns and visit a hospital for care. The impact of gun violence extends far beyond those who are killed or physically injured, but data on those who witness gun violence, are threatened with a gun, or know or care for someone wounded or killed is not systematically collected at this time.

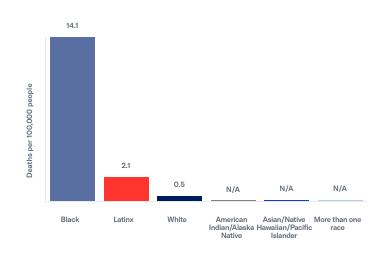
EveryStat.org

Updated: May 2025

GUN HOMICIDES AND ASSAULTS

Every year, an average of 235 people in New Jersey die by gun homicides and 540 are wounded by gun assaults—a rate of 2.8 homicides and 5.8 assaults per 100,000 people. New Jersey has the 37th-highest rate of gun homicides and gun assaults in the US. In New Jersey, 69% of all homicides involve a gun, compared to 79% nationwide.

Gun Homicides By Race/Ethnicity in New Jersey



INTIMATE PARTNER HOMICIDES

Every year, an average of fewer than 10 women are fatally shot by an intimate partner in New Jersey. 36% of female intimate partner homicide victims are killed with a gun, compared to 69% nationwide.