**CITY OF NORMAN** 

# CAPITAL IMPROVMENT PROJECTS BUDGET

FISCAL YEAR ENDING: JUNE 30, 2025 FINANCIAL PLAN - FISCAL YEAR END 2026-2029

# "I don't think you could find anyone more proud of being from Norman, Oklahoma than James Scott Bumgarner."

- Terry Bumgarner (James Garner's Nephew) -

James Scott Bumgarner was born in Norman, Oklahoma on April 7, 1928. He was born in east Norman's Denver community, which is now under Lake Thunderbird, and grew up in central Norman. He served in the U.S. Merchant Marine and U.S. Army National Guard during World War II and the Korean War, earning numerous commendations and medals. He achieved great fame over his career as an actor, appearing in over 50 theatrical films and several network television series, including starring roles in the very successful "Maverick" (1957-1962) and "The Rockford Files" (1974-1980) TV series. He was nominated for Academy Awards for his movie roles in Murphy's Romance (1985) and The Notebook (2004), and received numerous Emmy Awards for his television roles, including a Best Leading Actor Award in 1977 for The Rockford Files. In 2004, he was given the Screen Actors Guild Lifetime Achievement Award.

Garner was an avid golfer and car driver, and performed most of his own stunts in his "Rockford Car", a 1978 Pontiac Firebird (actually 3-4 speciallyequipped cars per season were used on the set of The Rockford Files), which is depicted on the cover. Many viewers considered "the car the star" of the show. Garner also drove the "pace car" in the Indianapolis 500 car race on two occasions.

Garner returned to Norman often to visit family, and in 2006, the former Front Street, running parallel to the BNSF railroad tracks in downtown Norman was named for him, along with the unveiling of a statue commemorating his "Support Your Local Sheriff" movie roles. James Garner Avenue is being extended and widened as a part of the NORMAN FORWARD program (a voter-approved, temporary ½ percent sales tax approved in 2015 for quality of life improvements throughout Norman), from Main Street north to a modern roundabout that will connect with Flood Street to form a new vehicle and pedestrian access to downtown Norman. The James Garner Avenue road project is also an extension of Legacy Trail, a widened, paved pedestrian trail adjacent to the railroad tracks throughout Norman.

The James Garner Avenue overpass of Robinson Street will feature backlit artwork commemorating "the Rockford Car" and James Garner's signature, and the middle of the roundabout will form the plinth for an attractive public art piece, "Revolutions" by Oklahoma artist Paul Bagley (pending Council approval). Architectural design drawings of the James Garner Avenue widening project are included in this document. Construction of the widened and extended James Garner Avenue is expected to be completed in the summer of 2024.

Jim Garner, née James Scott Bumgarner of Norman, Oklahoma, died on July 19, 2014 in Los Angeles, California.

# CITY OF NORMAN



# **CITY COUNCIL**

# MAYOR Larry Heikkila

Ward 1	Austin Ball	Ward 5	Michael Nash
Ward 2	Lauren Schueler	Ward 6	Elizabeth Foreman
Ward 3	Bree Montoya	Ward 7	Stephen Tyler Holman
Ward 4	Helen Grant	Ward 8	Matthew Peacock

Presented by: Darrel Pyle, City Manager

Ι

# **BUDGET & RESEARCH STAFF**

Anthony Francisco, CPFO, CTP, CPFA Finance Director

Kim Coffman, CPFIM, ACPFA Budget Manager

> Jacob Huckabaa Budget Analyst

Clint Mercer, CPA, CPFO Chief Accountant **Debbie Whitaker** Municipal Accountant III

Mindy Aynes Municipal Accountant I **Dannielle Risenhoover** Administrative Tech IV

# **OFFICE SERVICES STAFF**

Kris Wiard Print Graphics Designer II

**Cheyenne Buesing** Print Graphics Designer I

This document was prepared by the City of Norman, Finance Department and printed by City of Norman, Office Services Division. For additional information please contact: City of Norman Finance Department P.O. Box 370

# THE CITY OF NORMAN

# **OUR MISSION**

# "WORKING TOGETHER TO DELIVER EXCEPTIONAL SERVICE"

To fulfill our mission, City of Norman employees pledge themselves to these values:

# TEAMWORK

We value each other's contribution and encourage teamwork.

# CARING

We value service to others in a caring manner. We listen with a willingness to understand the needs of others. We respond in a friendly, helpful way.

# ACCOUNTABILITY

We are responsible for our work and actions.

# SERVICE

We are committed to providing exceptional service in a courteous, dependable and efficient manner.

# RESPECT

We respect our differences and treat each other with understanding and dignity.

# FAIRNESS

We seek to understand the needs of others. We strive for equity in the delivery of services and in the treatment of individuals.

# PROFESSIONALISM

We value a knowledgeable, capable and effective organization.

# RESPONSIVENESS

We value a timely response to both customer and employee.

We believe that these values are the foundation of all our endeavors to make our community a better place now and for future generations.

# FYE 2025 Capital Improvement Projects BUDGET

and

FYE 2026 - 2029 Capital Improvement Projects PLAN

City of Norman, Oklahoma PRELIMINARY



# GOVERNMENT FINANCE OFFICERS ASSOCIATION

# Distinguished Budget Presentation Award

PRESENTED TO

# City of Norman Oklahoma

For the Fiscal Year Beginning

July 01, 2023

Christophen P. Morrill

**Executive Director** 

# Executive Summary of the FYE 2025 Capital Improvement Projects Budget - By Fund

# I. Dedicated Public Safety Sales Tax Fund (15)

Revenues to this fund derive from a one-half percent (1/2%) Public Safety Sales Tax (PSST). Ordinance O-0708-32, passed in 2008 and permanently extended in 2014 by Ordinance O-1314-33, authorized the City to assess the new sales tax to increase the number of police officers and firefighters, construct two new fire stations, and fund several critical public safety needs. Revenue bonds were issued in fiscal year ending 2015 to finance three of the critical public safety needs.

# II. Community Development Block Grant Fund (21)

The Community Development Fund is a Special Revenue Fund established to account for the resources allocated to Community Development Block Grant (CDBG), the HOME Partnership Program, and other funds from the U.S. Department of Housing & Urban Development (HUD). Revenues to this fund derive from Federal Government grants. The City will advance the funds and the grant program will reimburse the City based on regularly filed claims. During FYE 25 there are two capital projects totaling \$140,000.

# III. Special Grants Fund (22)

Revenues to this fund derive from contributions, gifts of cash, or other assets from another government or non-profit agency to and used for a specific purpose. They are budgeted as received.

# IV. Room Tax Fund (23)

The Room Tax Fund is a Special Revenue Fund established to account for a tax on the gross revenues of hotel and motel establishments. Fifteen percent (15%) of Room Tax revenue is budgeted for Parks Development. There is one project in FYE 25 totaling \$250,000.

# V. Public Transportation Fund (27)

The Public Transportation and Parking Fund is a Special Revenue Fund established to account for revenue to fund operations, maintenance, and other expenses associated with the City of Norman's public transportation system. Revenue is derived from grants from the Federal Transit Administration (FTA) and the Oklahoma Department of Transportation; the Public Transit Sales Tax; advertising; and a contribution from the Norman Regional Health System.

# VI. Water Fund (31)

Capital projects are funded through user fees, bonds, loans and grants. Funding for capital projects in FYE 25 totals\$14,053,000. Project expenses from the Water Fund included are for the Water Distribution System (\$4,130,000), Water Wells (\$773,000), and the Water Treatment Plant (\$9,150,000) in FYE 25. Significant impact on the operating budget is expected. Most of the impact cannot be quantified at this time. However, it is estimated that annual payments for water rights will impact the operating budget, as wells are constructed, by approximately \$11,000 per well per year. These wells will produce approximately 300,000 gallons each, which will generate potential revenue of \$124,000/well/year at \$1.14/1,000 gallons.

# VII. Water Reclamation Fund (32)

Funding for these projects are wastewater user fees, revenue bonds, and project specific grants. Capital project expenses for 2 projects in FYE 25 are \$3,800,000.

# VIII. Sewer Maintenance Fund (321)

The Sewer Maintenance Fund is an enterprise fund established October 1, 2001, to account for revenues from the \$5 per month Sewer System Maintenance Rate (SMR). It is used to account for all expenditures related to major maintenance of the water reclamation system (capital improvement projects accomplished through contracts with private construction vendors), primarily for rehabilitation of neighborhood sewer lateral lines. Four pay-as-you-go capital projects are funded in FYE 25 in the amount of \$5,880,000. Replacement of deteriorated sewer lines should decrease infiltration and inflow into the collection system, reducing treatment costs and line maintenance costs.

# IX. New Development Excise Tax Fund (322)

The New Development Excise Tax Fund, established October 1, 2001, accounts for revenues and capital project expenditures from excise tax levied and collected on new development (including developments of tax-exempt property owners) to be served by the City's water reclamation system. Revenues are used for constructing improvements to wastewater collection, conveyance and treatment facilities. These are for new growth (full build-out) related wastewater capital projects, including interceptor improvements and north side wastewater treatment plant environmental impact studies, as required by the Environmental Protection Agency (EPA) as part of the permitting process.

# X. Sanitation Fund (33)

The Sanitation Fund is an enterprise fund used to account for the operations associated with solid waste collection and disposal in the City of Norman. There is one project valued at \$600,000 in FYE 25.

# XI. Capital Fund (50)

Seventy percent (70%) of one percent (0.7%) of sales tax is set aside for capital improvements. Those projects approved for construction with this funding are accounted for in the Capital Improvements Fund. Capital Sales Tax revenue is projected to be \$17.5 million in FYE 25. Bond projects will use \$14,657,029 of GOB. \$300,000 is anticipated to be available from earned interest.

## **Capital Outlay**

By Council policy, 27% of the capital sales tax revenue is dedicated for capital outlay. In FYE 25, the amount of \$4,255,378 will be transferred to the General Fund for capital outlay and \$66,186 will be transferred to the Westwood Fund (29).

#### **Street Maintenance**

Street maintenance continues to be a high priority. Revenue dedicated for street improvements by formula is 20% of the capital sales tax. In FYE 25, \$2,852,877 is budgeted for alley repair, asphalt and concrete pavement maintenance, asphalt paver patch, crack seal, force account drainage materials, and rural road improvements. In FYE 25 an additional \$89,340 is transferred to the General Fund for Storm Water Drainage Labor. A significant amount of street maintenance, not included here, is funded in the GOB projects listed below.

## **Maintenance of Existing Facilities**

Maintenance of existing facilities is to preserve existing facilities and prevent/postpone need for major capital expenditures. Historically, revenue dedicated for facility maintenance by formula is 5% of the capital sales tax projections. Due to an increase in square footage maintained by the City, Council chose to increase this variable in the formula to 7% in FYE 24. This will be offset by reducing the general contingency amount to 5%. In FYE 25, \$1,225,877 is proposed for 18 individual projects.

## **Other Capital Projects**

Other capital project expenses include \$6,599,520 for projects, \$1,295,180 for salaries & benefits and \$23,552 for Services & Maintenance. Major project categories include Transportation (\$3,629,520), Buildings and Grounds (\$435,000), Parks and Recreation (\$110,000) and Stormwater (\$2,450,000).

## Information Technology Infrastructure

In FYE 25, the City Manager is proposing a change in formula dedicating approximately 5% of Capital Sales Tax revenue for Information Technology Infrastructure. In FYE 25, two projects totaling \$875,000 are proposed.

## **GOB Projects – 2012**

On August 18, 2012, voters approved \$42,575,000 in major street and bridge projects. Property tax is the authorized funding source. Some of these expenses have been approved in amendments to the Budget. There are no requests in FYE 25.

# GOB Projects - 2019

On April 2, 2019, voters approved \$72,000,000 in transportation improvement projects. General obligation bonds will be sold with a property tax as the funding source. There is \$6,695,159 in expenses programmed for FYE 25, with the remaining program scheduled from FYE 26 to beyond 5 years

# GOB Projects - 2021

On April 6, 2021, voters approved \$27,000,000 in street maintenance projects as a continuance of the 2016 street maintenance program. General obligation bonds have been sold with a property tax as the funding source. There are projects valued at \$5,496,854 scheduled for FYE 25.

# **GOB Projects - 2023**

On October 10, 2023, voters approved \$50,000,000 in bridge maintenance projects. General obligations bonds will be sold with property tax as the funding source. There is a total of \$2,465,016 in expenses programmed for FYE 25, with the remaining program scheduled from FYE 26 to beyond 5 years.

Capital projects will affect the General Fund operating budget. Facility/infrastructure improvements and replacements are built to higher standards, and should reduce maintenance expenses, increase efficiency and increase safety (i.e. the Maintenance of Existing Facilities set-aside, Building Maintenance Projects, etc.). However, there will be a gradual but cumulative demand to maintain more traffic control facilities, buildings and parks in future years.

# XII. Norman Forward Sales Tax Fund (51)

NORMAN FORWARD is a citizen-initiative to renovate, expand, construct and fund Quality of Life projects, such as multiple recreational facilities, libraries, parks, athletic venues, public art, trails, swim complexes and other quality of life projects throughout Norman. This one half of one percent (1/2%) 15-year temporary sales tax increase to fund Norman Forward Quality of Life Projects was approved by voters on October 13, 2015 and was effective January 1, 2016. Some of the projects will be funded on a pay as you go basis. Some of the projects are of greater costs, and therefore require borrowing funds through general obligation bonds. In FYE 25, \$730,000 of pay-go funds were appropriated for 2 projects. The individual projects' impacts on the operating budget may be significant because they are new and expanded facilities

# XIII. Park Land and Development Fund (52)

The Park Land and Development Fund is a Special Revenue Fund established for the purpose of accounting for Park Land fees as identified in Ordinance Number O-7576-21 dated January 1976. Typically, projects appear before Council for budgeting when sufficient development occurs to warrant improvements and sufficient funds collected to pay for the improvements. There are no projects scheduled for FYE 25

# XIV. University North Park Tax Increment Finance District Fund (57)

The purpose of the University North Park TIF (TIF #2) is to facilitate development and improvements in the University North Park Area, in accordance with the Oklahoma Constitution and Local Development Act. City Council and property owners identified projects to fund. There are no scheduled projects for FYE 25.

# XV. Center City Tax Increment Finance District Fund (58)

The CCFBC was adopted by the City Council on May 23, 2017 to codify the goals and objectives of the Center City Vision. The City Council adopted the Norman Center City Project Plan and Tax Increment Finance District No. 3 on December 19, 2017 (O-1718-27), for the purpose of stimulating the development contemplated by the Center City Formbased Code (CCFBC), and promoting smart development practices in the Center City Area. There are currently no new projects scheduled for FYE 25.

# XVI. Arterial Road Recoupment Fund (78)

The Arterial Road Recoupment Fund's purpose is to act as a revolving fund to match private funds in constructing arterial roads, in an effort to prevent dangerous gaps. As land is developed, developers are required to construct or fund the widening of the adjacent arterial roads that serve their subdivision. Because it is rare that all adjacent land develops at the same time, the resulting scenario is unimproved road segments, or gaps. In effect, the directional lanes would be two lanes, then one lane, then two lanes, such that dangerous driving conditions occur. The intent is that development pay its way when it (recoupment district) develops. Initial funding of this program was from the Capital Fund. Future revenues will reimburse this fund as a revolving source for this program. In FYE 25, no new project budgets are scheduled.

# **Table of Contents**

Overview	1
Designated Public Safety Sales Tax Fund 15	
Assumptions	б
Fund Summary	7
Project Table	8
Community Development Block Grant Fund 21	
Assumptions	9
Fund Summary	10
Project Table	11
Project Sheets	12
Special Revenue Fund 22	
Assumptions	14
Fund Summary	15
Project Table	16
Room Tax Fund 23	
Assumptions	17
Fund Summary	18
Project Table	19
Project Sheets	20
Public Transportation Fund 27	
Assumptions	21
Fund Summary	22
Project Table	23
Water Fund 31	
Assumptions	24
Fund Summary	25
Project Table	26
Project Sheets	27
Water Reclamation Fund 32	
Assumptions	38
Fund Summary	39
Project Table	40
Project Sheets	41
Sewer Maintenance Fund 321	
Assumptions	43
Fund Summary	44
Project Table	45
Project Sheets	46
New Development Excise Tax Fund 322	
Assumptions	50
Fund Summary	51
Project Table	52
Sanitation Fund 33	
Assumptions	53
Fund Summary	54
Project Table	55
Project Sheets	56
Captial Fund 50	
Assumptions	57
Fund Summary	59
Project Table	60
Project Sheets	64

# Norman Forward Sales Tax Fund 51

Assumptions	139
Fund Summary	140
Project Table	141
Project Sheets	142
Park Land and Development Fund 52	
Assumptions	144
Fund Summary	145
Project Table	146
Univeristy North Park TIF Fund 57	
Assumptions	147
Fund Summary	148
Project Table	149
Center City TIF Fund 58	
Assumptions	150
Fund Summary	151
Project Table	152
Arterial Road Recoupment Fund 78	
Assumptions	153
Fund Summary	154
Project Table	155
Appendix	156
Project Requests	

Glossary of Terms and Acronyms

# OVERVIEW



# **OVERVIEW OF THE CAPITAL IMPROVEMENTS PLAN**

### 1. <u>PLANNING</u>

The <u>Capital Improvements Plan</u> (CIP) is the schedule established by the City of Norman that identifies the major improvement projects and schedules them to fit its fiscal capabilities for five years into the future. Annual reviews are made of the capital improvement projects budget and plan, and the plan is extended one year, to maintain a six-year schema.

<u>Capital Projects</u> generally cost more than \$10,000, are relatively fixed or permanent in nature and have an expected life of more than five years. Such projects consist of the construction of a new, expanded or improved tangible asset, which is physically fixed. Major projects normally require more than one fiscal year to complete. Contracted services for design, land acquisition, utility relocations and construction may be required. Examples include land purchase, new buildings, building additions, street improvements, utility line improvements, parks and playgrounds, and major drainage channel improvements.

<u>Capital Outlay</u>, on the other hand, is an expenditure directed towards maintaining or purchasing new or replacing tangible assets which themselves have expected life spans of one to five years. Expenses are generally one-time and occur within a single budget year. Examples include the purchase of vehicles and equipment.

The CIP maintains a multi-year time frame. Information is updated annually in conjunction with the budget process. Prior years' actual project expenditures are included. The first year shown is the budget for the active fiscal year. The second year is the next fiscal year, for which an official annual budget is being prepared. The remaining four years are projections of anticipated revenues and expenses based on estimated needs and priorities.

Capital projects originate at virtually any point in time and from a variety of sources. Any citizen, organization, Board or Commission may submit requests to Council at any time. Also, special studies and master plans for various city services (such as wastewater, water, parks and recreation, or transportation) culminate at various times, usually resulting in recommended capital projects, including operating impact, scheduling, and revenue sources. If Council determines sufficient need and/or funds exist, then the Capital Budget and/or Plan may be amended. Otherwise, the annual planning and budgeting process begins in the Fall of each year.

#### 2. **BUDGETING**

The Capital Improvements Budget follows the Oklahoma Municipal Budget Act. The budget is organized by Fund, which is described throughout this document. This is a multi-year program, identifying total project expenses related to a particular project. Past actual expenses are included, however, the first single year is the active fiscal year. After the end of this fiscal year, both the encumbered and unencumbered budgeted amounts automatically roll into the following fiscal year's budget to maintain funding continuity, until the projects are individually closed. The second single year is the additional new funding for the upcoming fiscal year's budget. The remaining years constitute a plan.

The Municipal Budget Act authorizes optional (effective July 1, 2006) nonfiscal budgeting for capital expenses. "Encumbrances for funds whose sole purpose is to account for grants and capital projects and/or any unexpended appropriation balances may be considered nonfiscal and excluded from the budget by the governing body, but shall be reappropriated to the same funds, accounts and for the same purposes for the successive fiscal year, unless the grant, project or purpose is designated or declared closed or completed by the governing body." (11 O.S., Section 17-206, D.). In other words, once appropriated, a budget (encumbered and unencumbered balances) could automatically carry over from one fiscal year to the next until that project is either completed, its budget spent, or the project declared closed. It would no longer be necessary for Council to reconcile and reappropriate unencumbered fund balances for capital project accounts, but only to declare when a grant, project or purpose is closed or completed. This policy was adopted by Council beginning with the FYE 2010 budget.

The Capital Improvement Project Funding Process: During the Fall, Council and Staff begin reviewing the status of capital project implementation and the need to incorporate adjustments or amendments to policy, priorities, scope or costs. Typically Council holds this initial review in November. A first draft proposal for a new CIP is prepared for Council's consideration and comment in February. In response, revisions are prepared and a fiscally responsible multi-year plan is prepared. Additional Council study sessions are held during March, April and May for recommendations and adjustments from City Staff. Two public hearings are then held at regularly scheduled Council meetings, and the final decision for which projects to appropriate funds goes to Council and the City Manager. When adopted in June, the first year becomes the fiscal year budget and the remaining years constitute the projected Capital Improvements Plan.

#### 3. <u>IMPLEMENTATION</u>

With City approval and/or funding available, project managers pursue the necessary steps to implement the approved projects. Typically there are four implementation stages. Design of the improvement is accomplished by a qualified professional and requires proper selection procedures (this may be staff or consultant). Right-of-way acquisition must provide fair treatment of the owner's rights and use of public funds, and sometimes involves hiring of consultant services. Utility relocations involve both City and non-city owned "public" and private facilities and requires coordination of work space and scheduling. Finally, facility construction requires fair selection of contractors, traffic management, inspections, and approvals throughout the period of construction.

When projects anticipate outside funding (such as grants, transportation matching funds, private donations) there are additional requirements of the City. Outside revenues usually are limited to certain types of expenses, with the City responsible for the remainder. Schedules and

costs are affected by such things as the availability of grants, results of plan reviews, differing construction standards, and specific property acquisition procedures.

#### 4. 2025 LAND USE AND TRANSPORTATION PLAN POLICY

General Policies were determined through an extensive citizen participation process and Council action; and documented in the long range general plan for the City. The overall GOAL is to implement City Council public service policies as defined in the <u>2025 PLAN</u> adopted by Council. It also serves as the basis for infrastructure master plans (i.e., water, wastewater, drainage, parks, et. al).

- a. In summary, the 2025 PLAN establishes the following goals related to capital improvements:
  - Goal 1 Affirmatively and responsibly manage the location of growth in Norman based on available public services and environmental suitability of the land for development.
  - Goal 2 Utilize the provision of infrastructure in supporting and influencing growth into areas most suitable for development.
  - Goal 3 Encourage and support diversified housing types and densities in order to serve different income levels, family structures and ownership.
  - Goal 4 Enhance the quality of economic growth in the City by attracting high technology-related industries that have low environmental impacts.
  - Goal 5 Retain the distinct character of rural Norman and protect the environmentally sensitive Little River Drainage Basin.
  - Goal 6 Develop and maintain a greenbelt system for Norman.
  - Goal 7 Continue efforts to promote the enhancement and stability of the core area.
- b. Land use patterns (industrial parks/corridors, commercial nodes, neighborhood units, tourist commercial nodes, suburban large lot development, etc.) designated in the <u>2025 PLAN</u>, as well as environmental and natural resource protection, topography, geology and geography, shall determine design, capacities and location of facilities.
- c. Specific capital projects in the <u>2025 PLAN</u> shall be considered for programming, subject to the most current review and priorities of City Council.
- d. Utility System Master Plans (i.e., Water, Wastewater, Drainage, Parks, Greenways, et al) shall be utilized to designate the provision of all major City of Norman utility systems in advance of demand, based on projected population, innovative practices, and the Development Sector concept (drainage sub-basins).
- e. All available funding sources shall be used to provide basic public utility services, including utility districts, grants and loans, general obligation bonds, revenue bonds, private participation, intergovernmental agreements, tax increment financing districts, et al.

#### 5. GENERAL PROGRAMMING ASSUMPTIONS

The following assumptions also affect the Capital Improvements Plan:

- a. The City will have enough of the right kind of personnel to accomplish approved projects or effectively manage contractors.
- b. Priorities will change periodically based on programming factors such as available funding, emergency situations, shifts in City policies or strategies, regional or national economics, unforeseen opportunities, incorrect assumptions, project scope, federal or state regulations.
- c. The purpose of projects significantly affects the timing of construction. Factors influencing timing of a project include any of the following:
  - community activity external to capital program management land development requiring city services, peak hour demand on the water system;
  - federal or state regulations EPA and ODEQ wastewater treatment effluent standards;
  - emergencies special events, storms, drought, infrastructure failure; and
  - physical dependence of one project on another sewage collection lines dependent on interceptors, and sewer/water lines under streets that are both scheduled for improvement.
- d. Projects that started in a phased manner are high priority for continued funding. The first priority in this category are those being funded by general obligation or revenue bonds, because the funds must be spent within a specified time period after sale and there is an obligation to the voters and higher governments to finish these as soon as practical.
- e. The Capital Projects Plan shall act as a guide and shall be annually reviewed, updated, and incorporated into Capital Budgets.
- f. Once Council approves budgets, the funds will remain as commitments unless Council acts otherwise or the projects are closed.
- g. Cost under-runs will be determined, as individual projects are closed. Project managers make written requests to:

- Declare when a project has been completed, and
- Release unused funds for other uses by closing them.
- h. Project budget transfers shall follow the City's Account Transfer Manual.
- i. The CIP will primarily be a "pay-as-you-go" (PAYGO) effort incorporating debt financing and private funds as appropriate.
- j. Enterprise Funds shall finance related capital projects. If revenues are insufficient, it may be necessary to request voters to increase user fees and/or authorize revenue bonds.
- k. The Capital Fund (funded by 70% of one percent (0.7%) sales tax) will pay for capital project needs which are not associated with enterprise revenues or which require supplemental funding.
- 1. Each year, the Capital Budget will attempt to include funds for capital needs of all related services.
- m. The completion of arterial streets with existing paving gaps shall be a high priority, and scheduled within the Arterial Road Recoupment Fund when possible.
- n. A sound financial program to maintain and upgrade existing section line roads shall be included.
- o. The future impact on the operating budget is an important consideration when evaluating capital projects because it may be necessary to adjust those funds. Operating budget impact comments are included on each project sheet. In most instances, it is difficult to predict the dollar impact, so the following general categories are used: "positive" (will either generate some revenue to offset expenses or will reduce operating costs), "negligible" (operating expenses will increase no more than about \$10,000 per year), "slight" (operating expenses will increase between about \$10,000 per year), "moderate" (operating expenses will increase more than about \$100,001 per year).

#### 6. <u>AMENDMENTS</u>

In order for the five-year <u>Capital Improvement Plan</u> to remain a useful guide for public and private investment, it is necessary that it be flexible. City Council is the only body that can amend the CIP. Major reasons for amendments include the following:

- a. Change of Council policy,
- b. Annual budgeting process,
- c. Rescheduling approved projects,
- d. Adding new projects,
- e. Deleting projects,
- f. Changing the scope of approved projects,
- g. Changing financial assumptions or revenue projections, or
- h. Changing the 2025 LAND USE AND TRANSPORTATION PLAN.

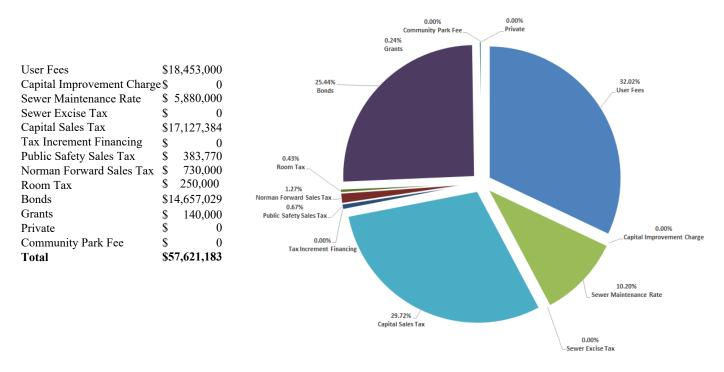
All amendments shall be justified by incorporating:

- a. Detailed project description,
- b. Justification; and
- c. Funding

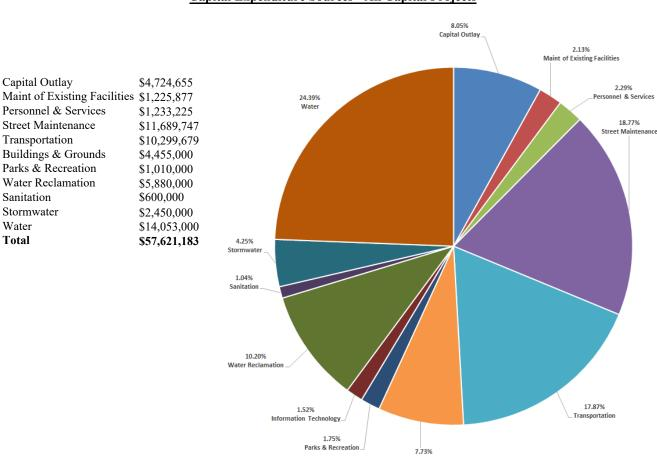
#### 7. <u>FYE 25 CAPITAL IMPROVEMENTS PROJECTS BUDGET</u>

The FYE 25 CIP includes revenues from several sources and expenditures for various purposes. The first chart illustrates sources of revenues expected in FYE 25 for spending on capital improvement projects. The second chart illustrates expenses for capital projects. This chart reflects anticipated revenues from all sources that are available in FYE 25 for capital projects. Most revenue sources are earmarked for specific purposes and are not available for anything else. Only revenues needed to meet FYE 25 needs are shown, but are not typically equal for any given fiscal year. User Fees provides the greatest proportion of revenue for capital projects at 32.02%, followed by Capital Sales Tax at 29.72%, and then Bonds at 25.44%.

### Sources of Revenue - All Capital Projects



Due to the nature of capital projects, expenses may not occur in the year proposed, and balances may be carried forward, because most project expenses occur over several fiscal years. However, this chart represents new budget requests for FYE 25 only. The greatest shares are proposed for Water at 24.39%, followed by Street Maintenance at 18.77%, and then by Transportation at 17.87%.



# Capital Expenditure Sources - All Capital Projects

4

**Buildings & Grounds** 

Capital Outlay for non-enterprise related services are funded from the Capital Sales Tax in Fund 50. By policy, Council annually designates 27% of the projected new Capital Sales Tax revenue. Enterprise related capital outlay expenses are funded with enterprise sources.

In FYE 25, the largest portion of Capital Outlay Expenditures is for Fleet/Vehicles at 49.96% followed by Public Safety equipment at 20.65%, and other equipment at 14.82%. Expenditures for capital outlay from the Capital Fund in FYE 25 include the following:

Computer related equipment	\$ 534,002	11.29%
Public Safety equipment**	\$ 976,449	20.65%
Fleet/Vehicles***	\$ 2,362,460	49.96%
Other equipment	\$ 700951	14.82%
Furniture/Appliances/Fixtures	\$ 12,500	0.26%
Undesignated outlay	\$ 142,022	3.00%
Total	\$ 4,728,384	100.00%

Notes:

\*\*\* Fleet/Vehicles includes police & fire fleet

\*\* Computer includes police and fire pcs

Photo courtesy of Visit Norman

# PUBLIC SAFETY SALES TAX FUND

# CAPITAL IMPROVEMENTS PLAN

# PUBLIC SAFETY SALES TAX FUND – 15

# ASSUMPTIONS

- 1. This fund accounts for the proceeds of a specific revenue source that is legally restricted to expenditure for specific purposes.
- 2. Revenue is received in the form of a one-half percent (1/2%) special sales tax.
- 3. Projects are expected to be completed within a designated amount of time.
- 4. There are no proposed projects in FYE 25.

SALES IAX
UEDICA I ED P
FUND 15

		FYE 23 ACTUAL		FYE 24 ADOPTED	ш	FYE 24 ESTIMATED	РК	FYE 25 PRELIMINARY	Ē	FYE 26 PROJECTED	۵.	FYE 27 PROJECTED	R	FYE 28 PROJECTED
1 Beginning Fund Balance	÷	9,203,485	\$	2,215,026	φ	7,770,413	φ	0	φ	0	φ	(0)	φ	(0)
<ul> <li>2</li> <li>3</li> <li>4</li> <li>5</li> <li>5</li> <li>5</li> <li>6</li> <li>6</li> <li>7</li> <li>7</li> <li>7</li> <li>7</li> <li>7</li> <li>7</li> </ul>	<b>↔</b>	12,062,397 1,928,454 259,164	\$	12,675,272 1,854,351 50,000	φ	12,675,272 1,854,351 50,000	÷	12,928,778 1,909,982 50,000	\$	13,187,353 1,967,281 50,000	\$	13,451,100 2,026,299 50,000	φ.	13,720,122 2,087,088 50,000
8 Subtotal	<b>6</b>	14,250,015	÷	14,579,623	\$	14,579,623	÷	14,888,760	÷	15,204,634	÷	15,527,399	÷	15,857,210
9 10 I/F Transfer - General Fund 11 I/F Transfer - Capital Fund 12 SRO Reimbursement - NPS		- - 664,814		- - 698,055		1,429,532 476,511 698,055		212,216 70,739 732,957		1,398,167 466,055 769,605		328,922 109,641 808,086		- - 848,490
14 Subtotal 15	÷	664,814	\$	698,055	φ	2,604,098	φ	1,015,912	ø	2,633,827	÷	1,246,649	ъ	848,490
16 Total Revenue	φ	14,914,829	↔	15,277,678	θ	17,183,721	θ	15,904,672	θ	17,838,462	φ	16,774,048	φ	16,705,700
1/ 18 Expenditures:														
<ol> <li>Salary / Benefits</li> <li>Supplies/Materials</li> </ol>	θ	10,170,103 551,146	θ	10,688,556 613,719	ŝ	11,154,780 762,094	φ	11,741,528 699,584	ŝ	12,328,604 706,580	\$	12,945,034 713,646	θ	13,592,286 720,782
21 Services/Maintenance		249,783 427 862		372,018 667 931		412,254 672 245		307,543 387 258		310,618 395 003		313,724 402 903		316,861 410 961
		282,241		2,423,714		5,254,560		383,770		1,705,093		-		
24 Capital Projects		2,789				-		•						
		2,369,839		- 2,381,075		2,381,075		2,384,989		- 2,392,564		- 2,398,741		
2/ 28 Subtotal	<del>6</del>	16,354,976	<del>ه</del>	17,147,013	l so	24,954,134	ь С	15,904,672	φ	17,838,462	с Ф	16,774,048	ь С	15,040,890
29 30 Audit Adjustments		(7,075)		-		-		-		-		-		-
32 Subtotal	<b>в</b>	(7,075)	с. С	1	с Ф		φ	1	φ	1	÷		ъ	-
33 34 Total Expenditures	<b>в</b>	16,347,901	с <del>о</del>	17,147,013	÷	24,954,134	φ	15,904,672	φ	17,838,462	÷	16,774,048	÷	15,040,890
36 Net Expenditures	÷	16,347,901	\$	17,147,013	φ	24,954,134	φ	15,904,672	ø	17,838,462	÷	16,774,048	ф	15,040,890
38 Net Difference	÷	(1,433,072)	÷	(1,869,335)	φ	(7,770,413)	φ	0	ø	(0)	÷	(0)	ъ	1,664,810
40 Ending Fund Balance	φ	7,770,413	φ	345,691	φ	0	φ	0	φ	(0) \$	φ	(0)	φ	1,664,810
42 Reserves: 43 Reserved for encumbrances 44 Reserve for Bond Proceeds - 16 Issue 45 Reserved for PSST activities	\$		θ	- 54,974 290,717	÷		φ	- 3,048,574 (3,048,574)	÷	- 3,048,574 (3,048,574)	\$		÷	- 3,048,574 (1,383,764)
47 Total Reserves	<del>ଜ</del>	7,770,413	<del>پ</del> ا	345,691		0 \$	<del>پ</del> ا	0 \$	<del>ب</del> ا	\$	⇔ ∥ ∥	\$ (0)	φ ¦	1,664,810

				Fu	nd 15								
Account Number	Project Number	Project Name	-	YE 2024 ised Budget	FYE 2025 Preliminary		FYE 2026	F١	YE 2027	FYE 2028	FY	Æ 2029	BEYOND 5 YEARS
ond Funde	ed Expendit	ures											
15695523	BP0029	Emergency Communications Center		4,317,126		-	-		-		-	-	
	Sul	ototal Bond Expenditures	\$	4,317,126	\$	- 9	; -	\$		\$	- \$	- \$	
	ded Expend												
156651/13	ET0004			1 185 622	_		_		_			_	_
15665143 15-	FT0004	litures Fire Apparatus Replacement Capital Outlay		4,185,622 2,423,714	- 383,7	0	- 1,705,093		-	-		-	-
	FT0004 FT	Fire Apparatus Replacement		1 1 -	- 383,7 -	70	-		- - -			-	- -
15-	FT	Fire Apparatus Replacement Capital Outlay	\$	1 1 -	,		1,705,093	\$	- - -	-	\$		- - -

# Public Safety Sales Tax Project Table



Photos courtesy of Visit Norman

# CDBG FUND

# CAPITAL IMPROVEMENTS PLAN

# **COMMUNITY DEVELOPMENT BLOCK GRANT FUND – 21**

# ASSUMPTIONS

- 1. This fund accounts for the proceeds of a specific revenue source that is legally restricted to expenditure for specific purposes.
- 2. Revenue is received in the form of special grant reimbursement for capital projects.
- 3. There are two projects for FYE 25 totaling \$140,000.

# COMMUNITY DEVELOPMENT - FUND 21

		FYE 23 ACTUAL	A	FYE 24 ADOPTED	E	FYE 24 STIMATED	PR	FYE 25 ELIMINARY
1 Beginning Fund Balance	\$	3,946,059	\$	3,946,059	\$	3,634,875	\$	3,634,875
2 3 Revenues								
4 Other Revenues	\$	2,181	\$	-	\$	-	\$	-
5 Grant Revenue		839,857		941,659		1,765,782		941,659
6 Home Grant Revenue 7 Emergency Shelter		575,246 (5,756)		458,765		1,355,451		458,765
8 CDBG CV		310,084				137,801		
9 CDBG CV2		469,037		-		136,223		-
10 COC Planning Grant		-		-		-		-
11 ARPA						1,226,908		
12 I/F Transf - Capital		-		-		-		-
13 14 Total Revenue	\$	2,190,649	\$	1,400,424	\$	4,622,165	\$	1,400,424
14 Total Revenue	Ф 	2,150,045	Ф 	1,400,424	J 	4,022,105	ۍ 	1,400,424
16 Expenditures								
17 Community Development 18	\$	6,225	\$	-	\$	76,825		-
18 Community Development 19		(995)		-		30,435		
19 Community Development 20		7,948		-		246,032		
20 Community Development 21		21,178				27,004		-
21 Community Development 22		28,770		-		38,357		
22 CDBG Housing 22 23 Community Development 23		53,381 297,112		-		239,747 70,000		
24 CDBG Public Svs 23		41,412				56,772		-
25 CDBG Housing 23		388,457				38,951		-
26 FY16 Home Grant				-		8,274		-
27 Community Development 24				187,850		327,850		
28 CDBG Housing 24				419,689		419,689		
29 CDBG Public Svs 24				334,120		194,120		100 510
30 Community Development 25								180,540
31 CDBG Housing 25 32 CDBG Public Svs 25								165,000 453,220
33 CDBG Neighborhood Initiatives 25								455,220
34 FY17 Home Grant		-		-		-		-
35 FY18 Home Grant		58,691						
36 FY19 Home Grant		208,804		-				
37 FY20 Home Grant		283,435				29,519		-
38 FY21 Home Grant		1,444				414,654		
39 FY23 Home Grant 40 FY24 Home Grant		20,024		469 766		444,239		-
40 F 124 Home Grant 41 FY25 Home Grant				458,765		458,765		458,765
42 Emergency Shelter Grant		-		-		-		430,703
43 Accruals/Adjustments		320,196		-		-		-
44 COC Planning Grant		-		-		-		-
45 CDBG-CV		310,084				137,801		-
46 CDBG-CV2		455,667				136,223		
47 ARPA						1,226,908		
48 49 Subtotal	\$	2,501,833	\$	1,400,424	\$	4,622,165	\$	1,400,424
50 I/F Transf - Capital	Ψ	2,301,035	Ψ	1,400,424	Ψ	4,022,105	ų	1,400,424
51								-
52 Total Expenditures	\$	2,501,833	\$	1,400,424	\$	4,622,165	\$	1,400,424
53								
54 Net Difference	\$	(311,184)	\$	-	\$	-	\$	-
55 56 Ending Fund Balance	\$	3,634,875	\$	3,946,059	\$	3.634.875	\$	3,634,875
50 Ending Fund Dalance 57	Ψ ====	3,034,075	Ψ ====	5,540,055	Ψ ====	3,034,075	Ψ ====	5,054,075
58 Reserves:								
59 Reserve for Contingency		3,634,875		3,946,059		3,634,875		3,634,875
60								
61 Total Reserves		3,634,875		3,946,059		3,634,875		3,634,875
						=		

# Community Development Block Grant Project Table Fund 21

Acct No	Project Number	Project Name	FYE 2024 Revised Budget	FYE 2025 Preliminary	FYE 2026	FYE 2027	FYE 2028	FYE 2029	BEYOND 5 YEARS
21240297	GC0072	CDBG Land Acquisition RFPs	25,000	-	-	-	-	-	-
21240007	GC0080	Original Townsite Street Improvements B19	246,032	-	-	-	-	-	-
21240011	GC0084	Senior Center Kitchen Rehabilitation	45,186	-	-	-	-	-	-
21240011	GC0085	Non-Profit Rehabilitation B-20	1,817	-	-	-	-	-	-
21240023	GC0091	Senior Center Kitchen Rehab FYE 23	70,000	-	-	-	-	-	-
21240303	GC0094	Affordable Rental Housing - ARPA	1,226,908	-	-	-	-	-	-
21240027	GC0095	FY 24 Habitat Acquisition	40,000	-	-	-	-	-	-
21240028	GC0096	FY 24 NHA Land Acquisition	200,615	-	-	-	-	-	-
21240029	GC-	FYE 25 Habitat Acquisition	-	40,000	-	-	-	-	-
21240027	GC-	FYE 25 NHA Land Acquisition	-	100,000	-	-	-	-	-
		TOTAL CDBG FUND 21 PROJECTS	\$ 1,855,558	\$ 140,000	\$-	\$-	\$-	\$ -	\$-



# **City of Norman** Capital Improvement Project Sheet Fiscal Year Ending 2025

Project Title:	FYE 25 Habitat Acquisition	Project Type:	Transportation w/ St or Fedl Funds
Project Category:		Project Number:	GC
Department:	Planning	Account Number:	21240031 - 46101
Manager:	Lisa D. Krieg	Begin & End Dates:	7/1/2024 <sub>To</sub> 6/30/2025
Ward(s):		Life Expectancy:	

# Detailed Project Description:

Funding provided by the Community Development Block Grant Program within the B24 - Fifth Year Action Plan for Acquisition of Property by Rose Rock Habitat for Humanity, Inc. Property acquisition may include nonresidential or residential property to be utilized for affordable housing.

# : Expenditure Schedule Through Account 21240031 - 46101 by Fiscal Year:

Account & Object	Total ALL Fiscal Years	Actual Prior Years	Budget FYE 2024	FYE 2025	FYE 2026	FYE 2027	FYE 2028	FYE 2029	Beyond 5 Years
46201 - DESIGN	\$0								
46001 LAND	\$150,000	\$70,000	\$40,000	\$40,000					
46701 UTILITIES	\$0								
46101 CONST	\$0								
46301 MATLS	\$0								
TOTAL	\$150,000	\$70,000	\$40,000	\$40,000	\$0	\$0	\$0	\$0	\$0

Pub Wks Utils Parks
If Yes, Please Specify Which Sources: 12



# **City of Norman** Capital Improvement Project Sheet Fiscal Year Ending 2025

Project Title:	FYE 25 NAHC Acquisition	Project Type:	Transportation w/ St or Fedl Funds
Project Category:		Project Number:	GC
Department:	Planning	Account Number:	21240031 - 46101
Manager:	Lisa D. Krieg	Begin & End Dates:	7/1/2024 To 6/30/2025
Ward(s):		Life Expectancy:	

# **Detailed Project Description:**

Funding provided by the Community Development Block Grant Program within the B24 - Fifth Year Action Plan for Acquisition of Property by Norman Affordable Housing Corporation. Property acquisition may include nonresidential or residential property to be utilized for affordable housing.

# : Expenditure Schedule Through Account <sup>21240031</sup> - <sup>46101</sup> by Fiscal Year:

Account & Object	Total ALL Fiscal Years	Actual Prior Years	Budget FYE 2024	FYE 2025	FYE 2026	FYE 2027	FYE 2028	FYE 2029	Beyond 5 Years
46201 - DESIGN	\$0								
46001 LAND	\$780,515	\$480,000	\$200,515	\$100,000					
46701 UTILITIES	\$0								
46101 CONST	\$0								
46301 MATLS	\$0								
TOTAL	\$780,515	\$480,000	\$200,515	\$100,000	\$0	\$0	\$0	\$0	\$0

<b>Operating Impact:</b>	Negligible	,	Fund(s) I	mpacted			
This Project Needs A	ssistance From:	Bldg Maint	IT	Pub Wks	Utils	Parks	
Reimbursable Accourt	<u>nt?</u>						
Is This Project Funded *Project includes multiple ci			ce? No		, Please Sj h Sources		

# SPECIAL REVENUE FUND



# CAPITAL IMPROVEMENTS PLAN

# **SPECIAL REVENUE FUND - 22**

# ASSUMPTIONS

- 1. This fund accounts for the proceeds of specific revenue sources that are legally restricted to expenditure for specific purposes.
- 2. Revenues are received in the form of special grants for capital projects. Local match is typically budgeted in the fund that is its source.
- 3. Projects are typically completed within a short amount of time and future programming is rare.
- 4. Agencies approve grants at various times throughout the year.
- 5. Council will be presented with proposals as projects and funding becomes available in the future.

### SPECIAL GRANTS - FUND 22

			FYE 23 ACTUAL	A	FYE 24 DOPTED	E	FYE 24 STIMATED	PR	FYE 25 ELIMINARY
	eginning Fund Balance	\$	135,186	\$	2,458,226	\$	6,085,571	\$	6,085,571
2 3 R	evenues								
	Okla. Highway Grant-DRE Training	\$	-	\$	-	\$	-	\$	-
	County Court DUI Fines		16,192		-		-		21,316
	Safe Oklahoma Grant		1,690,147		1.010		-		
	SHPO/CLG Grant		8,647 86,162		1,016		19,391 36,213		-
	Emergency Management Planning Grant Homeland Security		00, 102		-		48,538		-
	Traffic & Alcohol Enforcement		(15,566)		-		40,000		-
	Jag Grant		73,416		-		57,782		-
	DOJ BJA Grant				-				
	Traffic Control		8,333		-		378,548		
	ACOG Fleet Conversion				-		306,000		-
	Sutton Wilderness		25,500		-		85,700		
15	FTA Grant - Elec Bus		672,169		-		2,322,904		
16	FTA Grant - Charging Stations		11,195		-		284		
17	Wash Facility ARPA		456,106		-		350,140		
18	Midway Drive Drainage		135,337		-		52,163		
19	Imhoff Creek Stabilization				-		3,000,000		
	The Vinyard Detention Drainage		170,559		-		499,634		
	I/F Transf - Capital		5,701,588		-		-		-
	I/F Transf - GF		31,247		-		-		-
	Other Revenue/audit accruals		-		-		-		-
	Firehouse Art Center Grant						325,000		-
	VOCA Grant		26,272		55,561		127,050		-
	BOR Grant		-						
	Arts & Humanities - ARPA		-						
	Business Incubator ARPA		1,000,000		-		-		
	Affordable Housing ARPA		558,762		-		-		
	EOC - ARPA		787,321		-		9,162,679		
	Incentives - ARPA		4 002 400		-		-		
	Social Services - ARPA		1,893,160		-		5,654,216		
	12th & Highmeadows Dr.						1,630,683		
	Tree Matching Grant		017 711				10,000		
32	Interest income		217,711						
32 33	Subtotal	s	12 554 250	c	EC 577	\$	24.055.025	\$	21 216
33 34	Subiolai	Ф Ф	13,554,258	\$	56,577	ð	24,066,925	ð	21,316
35	Total Revenue	\$	13,554,258	\$	56,577	\$	24,066,925	\$	21,316
36	Total Revenue	ų.	13,334,230	ф.	50,511	Ŷ	24,000,525	Ŷ	21,510
	xpenditures								
	DUI Enforcement	\$	2,639	\$		\$	-	\$	21,316
	Safe Oklahoma Grant	ų	59,464	ų	-	•		Ψ	21,510
	SHPO/CLG Grant		8,407		1,016		19,391		
	Homeland Security		-				48,538		-
	Traffic & Alcohol Enforcement		10,175		-				-
	Audit Adj/Encumbrances		779,080				-		-
	Jag Grant		52,301		-		57,782		-
45	DOJ BJA Grant		-		-		-		
46	Emergency Management Planning Grant		75,654		-		36,213		
17	Traffic Control		24,333				378,548		-
18	ACOG Fleet Conversion				-		306,000		-
19	FTA Grant - Elec Bus		647,500		-		2,322,904		
50	FTA Grant - Charging Stations		32,200		-		284		
	Wash Facility ARPA		456,107		-		350,140		
	Midway Drive Drainage		135,337		-		52,163		
	Imhoff Creek Stabilization ARPA				-		3,000,000		
	The Vinyard Detention Drainage		170,559		-		499,634		
	Emergency Management Grant				-				-
	Sutton Wilderness		25,500		-		85,700		
	Firehouse Art Center Grant		00.070		-		325,000		-
	VOCA Grant		26,272		55,561		127,050		-
	Stormwater Quality Grant		-		-		-		
	Arts & Humanities - ARPA		-		-		-		
	EOC - ARPA		787,321		-		9,162,679		
	Incentives - ARPA		-		-		-		
	Business Incubator ARPA		1,000,000		-		-		
	Affordable Housing ARPA		558,762		-		5,654,216		
	Social Services ARPA		1,893,160		-		1 620 692		
	12th & Highmeadows Dr. Tree Matching Grapt						1,630,683		
65	Tree Matching Grant						10,000		
55 56	Subtotal	\$	6 744 774	\$	56,577	\$	24,066,925	\$	21,316
	F Transf - Capital	Ŷ	6,744,771 859,102	Ŷ	50,577	J.	24,000,020	φ	21,310
57 1/ 58	i manar- Capitar		000,102		-		-		-
50 59	Total Expenditures	\$	7,603,873	\$	56,577	\$	24,066,925	\$	21,316
70	Total Experiatorea	9	1,000,010	Ψ	50,511	4	24,000,020		21,310
	et Difference	\$	5,950,385	\$	_	\$	_	\$	
72	Direction Ce	ð	3,350,305	φ	-	9	-		-
	nding Fund Balance	\$	6,085,571	\$	2,458,226	\$	6,085,571	\$	6,085,571
74	anang i unu Dalance	ې ===	0,000,071	ې ====	2,+30,220	ہ ===	5,005,571	ə ===	5,003,071
	eserved for County DUI Program	\$	388,937	\$	375,384	\$	388,937	\$	388,937
	inreserved	Ŷ	4,909,313	Ŷ	2,082,842	9	5,696,634	Ŷ	5,696,634
76 U 77		-	4,303,313		2,002,042		5,050,054		3,030,034
	otal Reserves	\$	6,085,571	\$	2,458,226	\$	6,085,571	\$	6,085,571

#### Special Revenue Fund Project Table Fund 22

Acct No	Project Number	Project Name	FYE 2024 Revised Budget	FYE 2025 Preliminary	FYE 2026	FYE 2027	FYE 2028	FYE 2029	BEYOND 5 YEARS
			EXPEND	ITURES					
22695523	BG0083	Emergency Operations Center ARPA	9,162,679	-	-	-	-	-	-
22550480	BG0085	Bus Stops, New	120,000	-	-	-	-	-	-
22550480	BG0086	City Hall Electric Vehicle Charging Station	186,000	-	-	-	-	-	-
22596688	BG0087	Traffic Management Center PayGo	378,548						
22590303	BG0260	Northbase Ph2 Vehicle Wash Facility	350,146						
22595528	DR0020	The Vinyeard Detn Draing	499,633	-	-	-	-	-	-
22592214	DR0022	Norman Midway Drive Project Scoping	31,447	-	-	-	-	-	-
22592214	DR0023	Norman Flood Warning System Development	20,715	-	-	-	-	-	-
22595303	DR0062	Imhoffe Creek Stabilization	3,000,000						
22790074	PC0025	Sutton Wilderness Rec Trails Grant	85,700	-	-	-	-	-	-
22796638	PR0026	Firehouse Art Center Addition	325,000	-	-	-	-	-	-
22799966	PR0212	Tree Program Matching Funds	10,000	-	-	-	-	-	-
22590079	TR0051	12th Ave NE & High Meadows	1,630,682	-	-	-	-	-	-
		TOTAL SPECIAL REVENUE FUND 22 PROJECTS	\$\$ 15,800,550	\$-	\$ -	\$ -	\$ -	\$ -	\$ -



Jim Bumgarner (James Garner) and a childhood friend, Pud Jackson, standing just east of where his statue is now, in downtown Norman, OK.

photo courtesy of Scott Bumgarner (nephew)

# ROOM TAX FUND

# CAPITAL IMPROVEMENTS PLAN

# **ROOM TAX FUND - 23**

# ASSUMPTIONS

- 1. The referendum of July 15, 1980 authorized collection and delineated disbursement of a 4% Hotel/Motel Room Tax. Approximately 25% of the Room Tax Revenues (net of Administrative Fees) are specifically to be used for visible, image enhancing projects. April 2, 2013 Voters authorized increasing the Room Tax rate to 5%. This amount was reduced to 4% in FYE 18 due to budgetary constraints.
- 2. There is one scheduled project in FYE 25 totaling \$250,000.

	-	FYE 23 ACTUAL	A	FYE 24 ADOPTED	ш	FYE 24 ESTIMATED	ЯЧ	FYE 25 PRELIMINARY	Ē	FYE 26 PROJECTED	₫	FYE 27 PROJECTED	Ĩ	FYE 28 PROJECTED
1 Beginning Fund Balance	ь	811,443	φ	529,926	<del>ب</del>	1,018,206	φ	925,378	φ	805,048	ø	1,293,369	φ	1,807,516
3 Revenues 4 Taxes 5 Interest/Investment Income 6 I/F Transf - Westwood Fund 7 Bond Proceeds - 2021 Note	\$	2,209,338 17,022 -	\$	3,439,166 2,500	\$	3,439,166 2,500	\$	3,718,750 2,500	\$	3,830,313 2,500	Ŷ	3,945,222 2,500	\$	4,063,579 2,500
o Total Operating Revenues	ь	2,226,360	ø	3,441,666	\$	3,441,666	ъ	3,721,250	φ	3,832,813	ø	3,947,722	φ	4,066,079
12 Administration 13 Arts & Humanities	ŝ	86,815 412.500	θ	137,667 826.000	θ	137,667 826.000	θ	148,750 892.500	÷	153,313 919.875	Ф	157,909 947.453	θ	162,643 975.859
				175,000		183,249		250,000				•		
15 Conventions/Visitor Bureau 16 UE Transf - Norman Forward Fund		901,250		1,958,000		1,958,000		2,119,688		1,839,750		1,894,906		1,951,718
		428,122 10.765		429,578 -		- 429,578 -		430,642 -		431,554 -		433,306 -		434,897 -
20 Total Expenditures	÷	2,019,597	÷	3,526,245	÷	3,534,494	φ	3,841,580	ф	3,344,492	φ	3,433,574	÷	3,525,117
22														
23 Net Difference 24	\$	206,763	φ	(84,579)	ا ھ	(92,828)	φ	(120,330)	φ	488,321	φ	514,148	φ	540,962
25 Ending Fund Balance	÷	1,018,206	θ	445,347		925,378	÷	805,048	÷	1,293,369	÷	1,807,516	÷	2,348,478
zo 27 Reserves:														
28 Reserved for Administration 29 Reserved for Arts & Humanities	φ	(10,765) 140.383	ф	1 17 997	θ	-	θ	141 008	÷	100 141 008	Ф	100 141 008	φ	100 141 008
30 Reserved for Parks & Rec.		258,799		348,335		471,972		684,455		1,172,776		1,686,923		2,227,885
31 Reserved for Conv. & Tourism		629,788		79,015		313,024		(20,415)		(20,415)		(20,414)		(20,415)
32 Total Reserves	ь	1,018,205	φ	445,347	ۍ ا	925,378	φ	805,148	÷	1,293,469	ъ	1,807,616	÷	2,348,578

**ROOM TAX - FUND 23** 

#### Room Tax Fund Project Table Fund 23

Acct No	Project Number	Project Name	FYE 2024 Revised Budget	FYE 2025 Preliminary	FYE 2026	FYE 2027	FYE 2028	FYE 2029	BEYOND 5 YEARS
			EXPENDITU	RES					
23798815	RT0008	12th Avenue Tennis Court Renovation	870	-	-	-	-	-	-
23798814	RT0087	Sooner Theatre Seat Replace & Interiors (match)	39	-	-	-	-	-	-
23796627	RT0090	Historic Museum Parking	4,843	-	-	-	-	-	-
23793364	RT0091	Westwood Tennis Center Improvements	155,308	250,000	-	-	-	-	-
23794442	RT0092	Westwood Park Masterplan	25,000	-	-	-	-	-	-
		TOTAL ROOM TAX FUND 23 PROJECTS	\$ 186,060	\$ 250,000	\$-	\$-	\$-	\$-\$	-



Project Title:	Westwood Tennis Center Improvements	Project Type:	Parks & Recreation
Project Category:	Parks and Recreation	Project Number:	RT0091
Department:	Parks and Recreation	Account Number:	23793364
Manager:	Josh Holman	Begin & End Dates:	7/1/2023 To 6/30/2030
Ward(s):	8	Life Expectancy:	25 Years

#### **Detailed Project Description:**

Since the addition of the new 2-court indoor facility was completed as part of the NORMAN FORWARD program, there has been an increase in year-round activity at the Westwood Tennis Facility. Also, there has been an increase in participation in Pickleball, which is a modified version of tennis played on the same courts, just in a smaller area around the net. Due to the increased activity, the court surfaces must be kept playable, which requires regular re-surfacing by qualified tennis court construction contractors. This is the only way to keep us qualified to host US Tennis Association (USTA) events. We have started a project to re-surface all of the outdoor courts over the current and the next fiscal years. We also need to replace the old incandescent court light fixtures on the oldest courts with modern LED box fixtures, add walkways to connect the pro shop to the courts west of the building, add a drinking fountain inside of the pro shop, and improve the site furnishings and drainage around the facility. Future phases of work would include the consturction of either 4 outdoor pickleball courts east of the tennis courts or to build an indoor pickleball facility in that space--both of which would increase the year-round usage of the facility. These types of projects will likely be included as part of the Westwood Park Master Plan budgeted in FYE2024, and being completed at the time of this budget request. Keeping the courts playable and sanctioned is the focus of this work.

: Expenditure Sc	hedule Thr	ough Accou	nt 23793364	by F	iscal Year:				
Account & Object	Total ALL Fiscal Years	Actual Prior Years	Budget FYE 2024	FYE 2025	FYE 2026	FYE 2027	FYE 2028	FYE 2029	Beyond 5 Years
46201 - DESIGN	\$0								
46001 LAND	\$0								
46701 UTILITIES	\$0								
46101 CONST	\$400,000		\$150,000	\$250,000					
46301 MATLS	\$0								
TOTAL	\$400,000	\$0	\$150,000	\$250,000	\$0	\$0	\$0	\$0	\$0

Operating	Impact
Operating	Impact.

Negligible

Capital Fund

If funding allows, we propose this project be a Room Tax project, as has already been done for the first two years of funding. Otherwise, we will request the ongoing improvements be approved via Capital Fund. Whichever fund is identified, the court resurface needs to be done ASAP, to avoid being dropped from USTA consideration.

This Project Needs Assistance From:	Bldg Maint	IT	Pub Wks	Utils	Parks
Reimbursable Account?					
Is This Project Funded From More Tha	n One Sourc	e? No	If Yes	s, Please Sp	pecify

\*Project includes multiple city funds or State and Federal funds.

# Photo courtesy of Visit Norman

# PUBLIC TRANSPORTATION FUND

# CAPITAL IMPROVEMENTS PLAN

# **PUBLIC TRANSPORTATION FUND - 27**

# ASSUMPTIONS

- 1. This fund accounts for the proceeds of specific revenue sources that are legally restricted to expenditure for specific purposes.
- 2. No projects are scheduled for FYE 25. Council will be presented with proposals as projects and funding become available in the future.

Public Transportation & Parking Fund (27)

		FYE 23 ACTUAL	1	FYE 24 ADOPTED	ü	FYE 24 ESTIMATED	PRE	FYE 25 PRELIMINARY	Ч	FYE 26 PROJECTED	РК	FYE 27 PROJECTED	ЯЧ	FYE 28 PROJECTED
1 Beginning Fund Balance	φ	1,535,769	ŝ	0	ф	508,504	ф	164,250	ŝ	337,618	φ	0	φ	0
Ϋ́	φ	- 13,872 13,872 3,003,173 292,897	φ.	- 12,000 2,360,933 150,000	\$	- 12,000 2,360,933 150,000	\$	- 12,000 2,360,933 207,400	φ	- 12,000 2,360,933 207,400	θ	- 12,000 2,360,933 207,400	\$	- 12,000 2,360,933 207,400
8 Grant Revenue - Other 9 Sales Tax 10 Use Tax Parking Fees 11 Misc 12 Interest Income		450,000 3,015,600 482,113 62,500 32,382		3,168,818 472,633 50,000		3,168,818 472,633 - 50,000		3,232,194 491,539 300,000 50,000		3,296,838 511,200 306,000 50,000		3,362,775 531,648 312,120 50,000		3,430,031 552,914 318,362 50,000
13 14 Subtotal	θ	7,352,537	φ	6,214,384	\$	6,214,384	φ	6,654,066	\$	6,744,371	φ	6,836,876	φ	6,931,640
15 16 I/F Transf - General Fund 17 I/F Transf - Capital Fund	θ	2,872,484 -	θ	615,694 -	\$	3,060,134 -	\$		\$	76,947 -	φ	425,591 -	θ	437,267 -
19 Total Revenue	\$	10,225,021	s S	6,830,078	ь С	9,274,518	φ	6,654,066	s S	6,821,318	φ	7,262,467	φ	7,368,907
<ul> <li>21 Expenditures</li> <li>22 Salaries &amp; Benefits</li> <li>23 Supplies &amp; Materials</li> <li>24 Services &amp; Maintenance</li> <li>25 Internal Service</li> <li>26 Capital Equipment</li> <li>27 Capital Projects</li> <li>28 Audit adjustments</li> </ul>	\$	799,929 438,400 4,138 4,138 1,325,851 1,325,851 1,325,851 1,22,410 1,076,499	θ	816,486 463,631 4,883,912 36,050 630,000	θ	816,486 488,218 6,100,316 36,050 2,177,702	θ	884,634 365,844 5,130,592 77,128 22,500	<del>0</del>	928,866 369,502 5,181,898 78,671 600,000	θ	975,309 373,197 5,233,717 80,244 600,000	⇔	1,024,074 376,929 5,286,054 81,849 600,000
20 30 Subtotal	φ	7,971,010	ŝ	6,830,079	ф	9,618,772	φ	6,480,698	ф	7,158,937	ф	7,262,467	φ	7,368,907
31 22 I/F Transf - General Fund 33 I/F Transf - Capital Fund	<del>လ လ</del>	3,101,276 180,000	\$	·	<del>ഗ</del> ഗ		\$		\$		ŝ		ŝ	
35 Total Expenditures 36 36	\$	11,252,286	s S	6,830,079	ь С	9,618,772	φ	6,480,698	s S	7,158,937	φ	7,262,467	\$	7,368,907
37 Net Difference 38	÷	(1,027,265)	θ	(1)	θ	(344,254)	θ	173,368	φ	(337,618)	φ	(0)	φ	0
39 Ending Fund Balance	φ	\$ 508,504	φ	\$ (0)	\$	164,250	φ	\$ 337,618	\$	\$	φ	0	φ	0
41 Reserves 42 43 Unreserved	\$	- 508,504	Ś	- -	÷	- 164,250	Ś	- 337,618	Ś	' 0	φ	' 0	φ	' 0
45 Total Reserves	<del>ю</del>	\$	φ	(0) \$		\$	φ	\$ 337,618 ==========	<del>6</del>	0 \$	φ	0	φ	0 \$

### Public Transportation & Parking Fund Project Table

Acct No	Project Number Project Name	FYE 2024 Revised Budget	FYE 2025 Preliminary	FYE 2026	FYE 2027	FYE 2028	FYE 2029	BEYOND 5 YEARS
		EXPEND	ITURES					
27590078	BG0084 North Base EV Charger - FTA	284				-	-	-
	TOTAL TRANSIT FUND 27 PROJEC	TS \$ 284	\$-	\$ -	\$ -	\$ -	ş -	\$ -



Photo courtesy of Visit Norman

# WATER FUND

# CAPITAL IMPROVEMENTS PLAN

# WATER FUND - 31

# ASSUMPTIONS

- 1. The primary basis for project selection and priorities include:
  - Water Master Plan recommendations,
  - Maintenance records,
  - Size all lines under 6" should be replaced to provide pressures for adequate fire flows and the ability to connect standard 6" fire hydrants and meet State Health Department Standards,
  - Infrastructure projects nearby all water projects should be coordinated with street projects so as not to cause damage to recently improved streets and duplication of work,
  - Age and materials older lines are generally constructed of substandard materials or are deteriorating, and should be replaced with materials meeting current standards, and
  - Demand all lines less than 6" serving more than four houses are very critical and should be higher priority.
  - Studies and Reports (i.e. Water system Computer Modeling, Arsenic Study, WTP Engineering Study, et al)
- 2. There should be a balance of improvements to all parts of the water system. Each year there should be improvements to supply, transmission, treatment, distribution, feeder lines and storage of potable water.
- 3. Staffing level and equipment capabilities in the Line Maintenance Division will not increase or decrease and present abilities to replace lines will remain stable. This division can currently install lines up to 8" in diameter.
- 4. All Projects will be scheduled on a PAYGO basis until and unless the voters approve revenue bonds.
- 5. Revenues from the Capital Improvements Charge (CIC) shall be used for water line replacement and construction of new lines.
- 6. Voters approved a water rate increase on September 12, 1995 to fund additional wells and distribution lines.
- 7. Voters approved an incremental water rate increase on May 10, 1999 for high volume residential users to promote water conservation and pay for increased water supply beyond the resources available.
- 8. On March 7, 2006, the voters approved a water rate hike to fund an increase in water capacity and enhanced maintenance at the water treatment plant, as well as new treatment units to reduce taste and odor problems. Cost overruns are shown as Pay-Go expenses.
- 9. New funding for eleven pay-go projects are included for funding in FYE 25 totaling \$14,053,000.

# WATER - Fund 31

		FYE 23 ACTUAL		FYE 24 ADOPTED	ш	FYE 24 ESTIMATED	РК	FYE 25 PRELIMINARY	Ľ.	FYE 26 PROJECTED	ä	FYE 27 PROJECTED	۵.	FYE 28 PROJECTED
1 Beginning Fund Balance	Ф	32,465,109	ŝ	4,694,259	φ	33,831,700	ŝ	5,133,195	Ś	1,264,777	ю	925,599	ŝ	1,414,963
<ul> <li>A Coperating Revenues:</li> <li>4 Enterprise Fund Fees/Chgs</li> <li>5 Connection Fee</li> <li>6 Capital Improvement Charge</li> <li>7 Cost Allocation</li> </ul>	\$	23,358,646 705,688 1,589,833 805,976	\$	21,696,400 832,320 1,421,791 832,425	<b>в</b>	24,696,400 832,320 1,421,791 832,425	¢	30,000,000 848,966 1,436,009 841,392	\$	30,600,000 865,946 1,450,369 849,806	Ś	31,212,000 883,265 1,464,873 858,304	\$	31,836,240 900,930 1,479,522 866,887
9 Total Operating Revenues	\$	26,460,143	69	24,782,936	¢9	27,782,936	ŝ	33,126,367	ŝ	33,766,121	÷	34,418,442	69	35,083,579
10 Operating Expenditures: 12 Salaries / Benefits 13 Supplies / Materials 14 Internal Services / Maintenance 15 Internal Services 16 Cost Allocations 17 Employee Turnover Savings	θ	4,806,985 3,196,972 2,728,961 319,666 1,959,021	\$	5,069,774 3,352,012 3,374,667 3,374,667 2,187,651 (76,047)	\$	5,088,774 3,484,305 3,473,799 401,240 2,187,651 (76,047)	\$	5,412,415 5,412,415 3,536,083 3,381,334 407,875 2,263,000 (81,186)	ю	5,683,036 3,571,444 3,415,147 416,033 2,285,630 (85,246)	ф	5,967,188 3,607,158 3,449,299 4,249,299 2,308,486 (89,508)	\$	6,265,547 3,643,230 3,483,792 3,483,792 432,840 (93,983) (93,983)
18 19 Total Operating Expenditures	\$	13,011,605	ø	14,309,297	s s	14,559,722	ŝ	14,919,521	ŝ	15,286,044	¢	15,666,976	ø	16,062,997
20 21 Net Operating Revenue	69	13,448,538	69	10,473,639	\$	13,223,214	69	18,206,847	ŝ	18,480,077	¢	18,751,465	69	19,020,582
2.2. 2.4 Interest Income 2.5 Other Misc. Revenue 2.6 Revenue Bond Proceeds 2.7 Grant Revenue	θ	799,873 435,789 -	69	120,000 - -	\$	120,000 - 15,000,000 2,000,000	\$	120,000 - -	ю	120,000 - -	\$	120,000 - -	69	120,000 - -
9 Total Other Revenues	69	1,235,662	ŝ	120,000	ŝ	17,120,000	ŝ	120,000	ŝ	120,000	ŝ	120,000	ŝ	120,000
30 31 Other Expenditures: 32 Audit Accruals/Adj/Encumbrances 33 Master Conservancy Debt 34 Deht Service - 151 Issue	\$	127,502 264,829 1 480 034	\$	334,884 1 476 119	Ś	334,884 1 476 119	ю	334,315 1 486 619	ŝ	333,797 1 491 319	ф	263,200 740 275	\$	263,200
		770,060 1,994,641		771,732 1,996,641		771,732 1,996,641		767,071 1,996,641		772,129		771,742 1,996,641		771,075 1,996,641
		889,508 1,973 6,158,406 254,452		893,025 139,184 8,112,000		893,025 139,184 34,504,468 2,282,267		893,455 728,600 14,053,000		892,585 1,176,487 10,473,000		890,415 1,170,065 10,715,000		889,745 1,163,158 13,944,000
41 Capital Projects - 22 Issue 42 Capital Equipment 43 I/F Transf- General Fund 44 I/F Transf- Capital Fund		172,987 1,203,217 -		351,175 1,126,436 -		14,999,980 516,983 1,126,436		393,115 1,542,448 -		230,000 1,573,297 -		230,000 1,604,763 -		230,000 1,636,858
45 Total Other Expenditures 47	φ	13,317,609	ŝ	15,201,196	φ	59,041,719	ŝ	22,195,264	ŝ	18,939,255	ю	18,382,101	ŝ	20,894,677
46 Net Revenues (Expenditures) 49	θ	1,366,591	ю	(4,607,557)	ю	(28,698,505)	ю	(3,868,417)	ю	(339,178)	ф	489,364	69	(1,754,095)
50 Ending Fund Balance	\$	33,831,700	\$	86,701	¦ ی	5,133,195	s	1,264,777	69	925,599	s	1,414,963	\$	(339,131)
Reserves Reserve for Operations Reserve for Encumbrances	\$	1,040,928 4,098,016	\$	1,144,744	\$	1,164,778 - -	\$	1,193,562	\$	1,222,884	Ф	1,253,358	\$	1,285,040
<ol> <li>Reserve for born Projects - to issue</li> <li>Reserve for Bond Projects - 22 Issue</li> <li>Reserve for Capital</li> <li>Reserve (Deficit) Surplus</li> </ol>		3,834,880 14,999,980 15,259,440 (5,461,550)		1,57,2,459 20 12,296,250 (14,926,772)		1,012,019 - 15,259,440 (12,903,642)		1,012,019 - (17,102,454)		1,512,519 - 17,257,067 (19,166,971)		1,012,019 - 20,528,100 (21,979,114)		1,012,019 - 27,112,200 (30,348,990)
o Total Reserves	ω	\$ 33,831,700	\$	\$ 86,701	\$	5,133,195	s.	\$ 1,264,777	φ	\$ 925,599	\$	1,414,963	\$	(339,131)

25

#### Water Fund Project Table Fund 31

Acct No	Project Number	Project Name	FYE 2024 Revised Budget	FYE 2025 Preliminary	FYE 2026	FYE 2027	FYE 2028	FYE 2029	BEYOND 5 YEARS
			EXF	ENDITURES					
24002200	14/4 0 4 7 0	WATER DISTRIBUTION SYSTEM	000 500						
31993360 31993395	WA0173 WA0201	Master Meters Installation Backflow Prevention Program	322,529 63,215	-			-	-	-
31993360	WA0239	WL Improvements: Segment D 24" Phase 4	2,223,315	-		1,500,000	-	-	-
31996683 31996683	WA0240	Water Line Replacement: 24th NE: Robinson to Alameda	77,696	-	-	-	-	-	-
31993360	WA0242 WA0246	Water Line Replacement: Robinson- 24th NW to WTP Water Line Replacement: Parsons Addition	4,245,751 1,018,644	2,000,000	500,000	-	4,500,000	4,500,000	-
31999942	WA0240 WA0337	Asset Management Plan	121,500				_	-	
31995521	WA0338	Water Line Replacement: Classen/Flood, Highway 9 to Indian Hill	2,893,027	400,000	5,270,000	3,340,000	5,050,000	6,840,000	-
31996683 31993360	WA0339 WA0348	Water Line Replacement: Sooner Mall Corporate Addition Utilities	58,217 151,200	-			-	-	
31993360	WA0349	Water Line Improvements-Segment B (24th NE: Robinson to Teci	324,900			100,000	443,000	-	-
31993361	WA0351 WA0352	Water Meter Automatic Metering Infrastructure (AMI) WL Replacement Southlake Addition	3,796,315	-			-	-	-
31996683 31996683	WA0352 WA0353	Water Line Replacement: Jenkins Replacement	2,818,807 1,140,942	-			-	-	-
31996683	WA0354	Water Line Replacement: Porter Replacement	13,540	-			-	-	-
31995521 31993395	WA0363 WA0365	Water Line Replacement: Fire Hydrant and Valve Replacements GIS As-Built Linking	259,658 90,075	100,000	100,000	100,000	100,000	100,000	-
31993346	WA0371	Crest Place - FY22 Urban SVC WL	104,000				-	-	-
31993346	WA0372 WA0373	Blessing Court FY22 Urban SVC WL	16,000	-			-	-	-
31993346 31993346	WA0373 WA0377	Jackson DR - FY22 Urban SVC WL Morren Dr - Urban SVC WL	55,000 66,000				-	-	-
31996683	WA0379	Water Line Replacement: Danfield -B/w Brookhaven	810,000	-		-	-	-	-
31993360	WA0380	Water Line Replacement: Tecumseh, 24th Ave NW to Journey Pa	5,028,400	-			-	-	-
31993346 31993346	WA0381 WA0383	Urban Service Area Waterlines FY 23 Urban Service Area Waterlines FY 24	218,013 262,000				-	-	-
31996684	WA0384	Lead Service Line Inventory and Replacement	1,550,000	1,150,000	400,000	1,150,000	650,000	500,000	-
31993388	WA0385	Water Studies for Comp Plan	480,000	-		· -	-	-	-
31993360	WA0386	42" WL Emergency Repair	150,000	-			-	-	-
31-	WA-	Westwood Estates Water Line Replacement	-	180,000		1,950,000		-	-
31- 31-	WA- WA-	Urban Service Area Water Line Projects Carter Water Line Replacement		120,000	203,000 1,500,000		242,000	250,000	250,000
31-	WA-	Water Line Replacement Hall Park Phase 2		120,000	1,000,000	1,162,000	_	-	
31-	WA-	Water Line Replacement Flood Avenue				500,000		-	
31-	WA-	Water Line Replacement: 24th NE Lindsey-Beaumont	-	-		· -	959,000	-	-
31-	WA-	Water Line Replacemen: Alameda, 24th NE To Carter	-	-			-	-	8,330,000
31- 31-	WA- WA-	Water Line Replacement West Main: Berry-Interstate Dr	-	-		-	-	1,530,000	6,040,000
31-	WA-	Royal Oaks Water Line Replacement Water Line Maintenance Plan: 40 Year Duration		180,000	2,000,000			-	- 133,250,000
		Subtotal Water Distribution System Projects \$	28,358,744	\$ 4,130,000	\$ 9,973,000	\$ 9,985,000	\$ 13,944,000	\$ 13,720,000	\$ 147,870,000
	WA	WATER TOWERS Water Tower - New SE Tower					-		3,500,000
31993345	WA0182	Water Tower - Lindsey Tower	350,000	-			-	-	-
31993345	WA0294 WA0364	Water Tower- Hall Park Tower	100,000	-			-	956.000	-
31993354 31993345	WA0384 WA0382	Water Tower - Boyd Tower Water Tower - Robinson Tower	376,500 7,500	773,000		230,000		856,000	-
		Subtotal Water Tower Projects \$	834,000	\$ 773,000	\$-	\$ 230,000	\$-	\$ 856,000	\$ 3,500,000
		WATER WELL IMPROVEMENTS							
31993345	WA0212	Water Well: 2015 Water Wells & Lines (paygo)	198,476				-	-	-
31993345	WA0235	Water Well: 2015 Well Field Development (paygo)	136,141			·		-	-
		Subtotal Water Well and Distribution System Projects \$	334,617	\$ -	\$ -	ş -	\$ -	\$ -	\$ -
31993398	WA0214	WATER TREATMENT PLANT WTP Well Field Blending	1,447,454	7,000,000					
31999939	WA0248	WTP Fiber Expansion	55,000	-			-	-	-
31999939	WA0249	WTP SCADA Improvements	897	150,000			-	-	-
31999939 31999939	WA0291 WA-	WTP Improvement Phase 1 WTP Improvement Phase 2B	129,638	- 2,000,000			-	-	-
31995521	WA0329	New Building for Line Maintenance (match)	1,978,154	-,,			-	-	-
31993395 31993395	WA0359 WA0360	Corrosion Control Study	175,000 113,749	-		-	-	-	-
31993395	WA0360 WA0362	Cyber & Physical Security Assessment (Split 50/50 between 031/ WTP Sludge Disposal Study	100,000	-			-	-	2,000,000
31993395	WA0370	WTP: Solar Array	24,500	-			-	-	-
31993395 31993395	WA0375 WA-	WTP: Clarifier 1 and 2 rehab	424,421	-		500,000	-	-	-
31993395	WA-	Update Wate Supply Plan Lake Thunderbird Augmentation	-	-		. 500,000	-	12,536,200	87,188,800
31993395	WA0376	WTP: Filter 1-4 Influent Pipe rehab	80,000	-	500,000		-	-	
		Subtotal WTP Other Projects \$	4,528,813	\$ 9,150,000	\$ 500,000	\$ 500,000	ş -	\$ 12,536,200	\$ 89,188,800
		URBAN SERVICE AREA WATER LINES							
31993346	WA0332	Stinson St: Jenkins Ave to George Ave	78,000	-		· -	-	-	-
31993346 31993346	WA0340 WA0341	Hunting Horse Tr: Wyandotte Wy - 1010 Hunting Horse Tr Kiowa Way: Hunting Horse Tr to dead end cul de sac	- 29,000	-			-	-	
31993346	WA0342	W. Brooks St: Berry Rd to Wylie Rd	103,000				-	-	-
		Subtotal Urban Service Area Water Line Projects \$	210,000	\$ -	\$-	\$-	\$-	\$-	\$-
0400005 · ·	M/* 00 · -	HOT SOILS WATER LINE REPAIR PROGRAM							
31993344 31993344	WA0346 WA0347	Crail Dr: 36th Ave NW to Astor Dr Buckingham Dr: Brownwood Ln to Bridgeport Rd	50,000 50,000	-			-	-	
		Subtotal Hot Soils Water Line Repair Program \$	100,000		\$ -	\$ -	\$ -	\$ -	\$ -
		SUBTOTAL PAYGO WATER PROJECTS \$	34,366,174	\$ 14,053,000	\$ 10,473,000	\$ 10,715,000	\$ 13,944,000	\$ 27,112,200	\$ 240,558,800
		WATER BOND PROJECTS							
31993345	WB0212	2015 Water Wells and Supply Lines (2 MGD)	2,282,267				-	-	-
31999938 31999361	WB0291 WB0351	WTP: Phase 2 Improvements WaterMeters, Advance Infrastr-Bond	40,160 14,999,980	-		-	-	-	-
		Subtotal Bond Expenses for 2006 Water Bond Projects \$		\$-	\$-	\$-	\$-	\$ -	\$ -
		TOTAL ALL WATER FUND 31 PROJECTS \$	51,688,581	\$ 14,053,000	\$ 10,473,000	\$ 10 715 000	\$ 13,944,000	\$ 27,112,200	\$ 240,558,800



Project Title:	Robinson Waterline: 24th NW to WTP	Project Type:	Water
Project Category:	Water Line Replacement	Project Number:	WA0242
Department:	Utilities	Account Number:	31996683
Manager:	Nathan Madenwald	Begin & End Dates:	7/1/2019 <sub>To</sub> 6/30/2028
Ward(s):	3, 4, 6, and 8	Life Expectancy:	50

## **Detailed Project Description:**

Water Distribution Projects: The proposed water distribution system improvements are broken out by location and assume that funding will be pro-rated between development related and maintenance related needs. Line replacements are generally required due to age, material type and the current state of deterioration. Existing users are expected to pay for maintenance related costs while increasing the size of a waterline is a development related cost to be paid by connection fees or impact fees. Costs are pro-rated by comparing the internal area of the existing pipe to the area of the enlarged pipe. This additional project funding, along with previously allocated funds, should completely fund the next phase of the 30-inch water line along Robinson Avenue from 24th Avenue NE to just west of 12th Avenue NE.

: Expenditure Sc	hedule Thr	ough Accou	nt 31996683	by F	iscal Year:				
Account & Object	Total ALL Fiscal Years	Actual Prior Years	Budget FYE 2024	FYE 2025	FYE 2026	FYE 2027	FYE 2028	FYE 2029	Beyond 5 Years
46201 - DESIGN	\$1,478,000	\$689,041	\$288,959		\$500,000				
46001 LAND	\$826,000	\$99,565	\$726,435						
46701 UTILITIES	\$0								
46101 CONST	\$17,848,000	\$3,617,642	\$3,230,358	\$2,000,000		\$9,000,000			
46301 MATLS	\$0								
TOTAL	\$20,152,000	\$4,406,248	\$4,245,752	\$2,000,000	\$500,000	\$9,000,000	\$0	\$0	\$0

<b>Operating Impact:</b>	Negligible
--------------------------	------------

This Project Needs Assistance From:	Bldg Maint	IT	Pub Wks	Utils	Parks		
Reimbursable Account?							
Is This Project Funded From More Tha *Project includes multiple city funds or State and I		<u>e?</u> No		, Please Sj h Sources			



Project Title:	WL Replacement: Classen/Flood WL	Project Type:	Water
Project Category:	Water Line Replacement	Project Number:	WA0338
Department:	Utilities	Account Number:	31995521
Manager:	Nathan Madenwald	Begin & End Dates:	7/1/2019 <sub>To</sub> 6/30/2030
Ward(s):	8	Life Expectancy:	50

### **Detailed Project Description:**

Water Distribution Projects: The proposed water distribution system improvements are broken out by location and assume that funding will be pro-rated between development related and maintenance related needs. Line replacements are generally required due to age, material type and the current state of deterioration. Existing users are expected to pay for maintenance related costs while increasing the size of a waterline is a development related cost to be paid by connection fees or impact fees. Costs are pro-rated by comparing the internal area of the existing pipe to the area of the enlarged pipe.

Classen/James Garner/Flood from Highway 9 to Indian Hills Road: Project will replace 25,700 LF 16" cast iron waterlines with 16" PVC waterlines along Classen from Highway 9 to Lindsey, then along the James Garner/BNSF RR to Robinson, then along Flood to Tecumseh Road. Project will also replace 12,200 LF 12" DIP waterlines with 12" PVC from Franklin to Well #20 just north of Indian Hills Road.

Account & Object	Total ALL Fiscal Years	Actual Prior Years	Budget FYE 2024	FYE 2025	FYE 2026	FYE 2027	FYE 2028	FYE 2029	Beyond 5 Years
46201 - DESIGN	\$1,746,000	\$50,672	\$95,328	\$400,000	\$240,000	\$360,000	\$600,000		
46001 LAND	\$1,186,000		\$116,000		\$480,000	\$220,000	\$370,000		
46701 UTILITIES	\$0								
46101 CONST	\$21,086,000	\$177,301	\$2,678,699		\$4,550,000	\$2,760,000	\$4,080,000	\$6,840,000	
46301 MATLS	\$0								
TOTAL	\$24,018,000	\$227,973	\$2,890,027	\$400,000	\$5,270,000	\$3,340,000	\$5,050,000	\$6,840,000	\$0

#### : Expenditure Schedule Through Account 31995521 by Fiscal Year:

Oı	perating	Impact:	
	Jeraeing	impact.	

Negligible

	<u> </u>						
This Project Needs Assistance From:	Bldg Maint	IT	Pub Wks	Utils	Parks		
Reimbursable Account?							
Is This Project Funded From More Tha *Project includes multiple city funds or State and J		<u>e?</u> No		, Please Sp n Sources:			



Project Title:	Fire Hydrant and Valve Replacement Project	Project Type:	Water
Project Category:	Water Line Maintenance	Project Number:	WA0363
Department:	Utilities	Account Number:	31995521
Manager:	Scott Aynes	Begin & End Dates:	7/1/2023 <sub>To</sub> 6/30/2030
Ward(s):	All	Life Expectancy:	50

## **Detailed Project Description:**

This is an annual maintenance project to replace age related fire hydrants and isolation valves within the distribution system on an needed basis. Unneeded funds to be returned to the Water Fund (031) balance at the end of each fiscal year. Location of replacement assets to be determined on a case by case basis. Funds will purchase new fire hydrants, valves, water line fittings and aggregate materials for related asset replacements.

#### : Expenditure Schedule Through Account 31995521 by Fiscal Year:

Account & Object	Total ALL Fiscal Years	Actual Prior Years	Budget FYE 2024	FYE 2025	FYE 2026	FYE 2027	FYE 2028	FYE 2029	Beyond 5 Years
46201 - DESIGN	\$0								
46001 LAND	\$0								
46701 UTILITIES	\$0								
46101 CONST	\$0								
46301 MATLS	\$889,000	\$129,342	\$259,658	\$100,000	\$100,000	\$100,000	\$100,000	\$100,000	
TOTAL	\$889,000	\$129,342	\$259,658	\$100,000	\$100,000	\$100,000	\$100,000	\$100,000	\$0

**Operating Impact:** 

Positive

Main replacement will reduce reactive repairs	s required by Line Maintenance.
Bldg Maint     IT       This Project Needs Assistance From:     IT	Pub Wks Utils Parks
Reimbursable Account?	
Is This Project Funded From More Than One Source? No *Project includes multiple city funds or State and Federal funds.	If Yes, Please Specify Which Sources: 29



Project Title:	Lead Service Line Inventory and Replacem	Project Type:	Water
Project Category:	Water Service Lines	Project Number:	WA0384
Department:	Utilities	Account Number:	31995521
Manager:	Nathan Madenwald	Begin & End Dates:	7/1/2023 <sub>To</sub> 6/30/2030
Ward(s):	All	Life Expectancy:	50

## **Detailed Project Description:**

The recent Lead and Copper Rule Revision will require new measures for utilities to comply with the rule. Specifically included within this proposed funding are 1) Inventory of approximately 5,000 service lines, 2) Distribution of pitchers to 20,000 locations, and 3) testing of 20,000 locations resulting from any disturbance. Costs for the inventory continue until completed. Reduced costs for the pitchers and testing are proposed in later years since the Advanced Water Metering project will be completed.

# : Expenditure Schedule Through Account <sup>31995521</sup> by Fiscal Year:

Account & Object	Total ALL Fiscal Years	Actual Prior Years	Budget FYE 2024	FYE 2025	FYE 2026	FYE 2027	FYE 2028	FYE 2029	Beyond 5 Years
46201 - DESIGN	\$0								
46001 LAND	\$0								
46701 UTILITIES	\$0								
46101 CONST	\$4,400,000		\$900,000	\$500,000	\$1,000,000	\$1,000,000	\$500,000	\$500,000	
46301 MATLS	\$1,750,000		\$650,000	\$650,000	\$150,000	\$150,000	\$150,000		
TOTAL	\$6,150,000	\$0	\$1,550,000	\$1,150,000	\$1,150,000	\$1,150,000	\$650,000	\$500,000	\$0

O	perating	Impact:	
~	of weining		

Negligible

This Project Needs Assistance From:	Bldg Maint I	T Pu	b Wks	Utils	Parks	 	
Reimbursable Account?							
Is This Project Funded From More Tha		No		Please Spe Sources:	cify		



Project Title:	Westwood Estates Water Line Repl	Project Type:	Water
Project Category:	Water Line Maintenance	Project Number:	WAXXXX
Department:	Utilities	Account Number:	
Manager:	Peter Wolbach	Begin & End Dates:	7/1/2024 <sub>To</sub> 6/30/2026
Ward(s):	2	Life Expectancy:	50

# **Detailed Project Description:**

Existing water lines within the Westwood Estates Subdivision are ductile iron lines older than 50 years in age. These lines have experienced increased rates of leaks and failures and warrant replacement. The project includes approximately 7650 linear feet of 6 and 8-inch water lines.

#### : Expenditure Schedule Through Account by Fiscal Year:

Account & Object	Total ALL Fiscal Years	Actual Prior Years	Budget FYE 2024	FYE 2025	FYE 2026	FYE 2027	FYE 2028	FYE 2029	Beyond 5 Years
46201 - DESIGN	\$180,000			\$180,000					
46001 LAND	\$0								
46701 UTILITIES	\$0								
46101 CONST	\$1,950,000				\$1,950,000				
46301 MATLS	\$0								
TOTAL	\$2,130,000	\$0	\$0	\$180,000	\$1,950,000	\$0	\$0	\$0	\$0

**Operating Impact:** 

Positive

Proactive replacement will reduce reactive maintenance by City staff.								
This Project Needs Assistance From:	Bldg Maint	IT	Pub Wks	Utils	Parks			
Reimbursable Account?								
Is This Project Funded From More Than One Source? No *Project includes multiple city funds or State and Federal funds.				, Please Sj h Sources				



Project Title:	Carter Water Line Replacement	Project Type:	Water
Project Category:	Water Line Maintenance	Project Number:	WAXXXX
Department:	Utilities	Account Number:	
Manager:	Kenneth Giannone	Begin & End Dates:	7/1/2024 <sub>To</sub> 6/30/2026
Ward(s):	4	Life Expectancy:	50
() ui u(0):		1 /	

# **Detailed Project Description:**

Existing water lines within the Carpenter Subdivision and along N Carter Avenue are cast iron lines older than 50 years in age. These lines have experienced increased rates of leaks and failures and warrant replacement. The project includes approximately 5,200 linear feet of 6, 8, and 12-inch water lines.

#### by Fiscal Year: : Expenditure Schedule Through Account

Account & Object	Total ALL Fiscal Years	Actual Prior Years	Budget FYE 2024	FYE 2025	FYE 2026	FYE 2027	FYE 2028	FYE 2029	Beyond 5 Years
46201 - DESIGN	\$120,000			\$120,000					
46001 LAND	\$0								
46701 UTILITIES	\$0								
46101 CONST	\$1,500,000				\$1,500,000				
46301 MATLS	\$0								
TOTAL	\$1,620,000	\$0	\$0	\$120,000	\$1,500,000	\$0	\$0	\$0	\$0

**Operating Impact:** 

Positive

Proactive replacement will red	uce react	ive ma	lintenanc	e by Cit	y staff.		
This Project Needs Assistance From:	Bldg Maint	IT	Pub Wks	Utils	Parks		
Reimbursable Account?							
Is This Project Funded From More That *Project includes multiple city funds or State and F				, Please Sp h Sources			



Project Title:	Royal Oaks Water Line Replacement	Project Type:	Water
Project Category:	Water Line Maintenance	Project Number:	WAXXXX
Department:	Utilities	Account Number:	
Manager:	Peter Wolbach	Begin & End Dates:	7/1/2024 <sub>To</sub> 6/30/2026
Ward(s):	6	Life Expectancy:	50

## **Detailed Project Description:**

Existing water lines within the Royal Oaks Subdivision east of the pond are ductile iron and were generally constructed in the 1980s. These lines have experienced increased rates of failure and warrant replacement. The project includes approximately 8,000 linear feet of 6 and 8-inch water lines.

#### : Expenditure Schedule Through Account by Fiscal Year:

Account & Object	Total ALL Fiscal Years	Actual Prior Years	Budget FYE 2024	FYE 2025	FYE 2026	FYE 2027	FYE 2028	FYE 2029	Beyond 5 Years
46201 - DESIGN	\$180,000			\$180,000					
46001 LAND	\$0								
46701 UTILITIES	\$0								
46101 CONST	\$2,000,000				\$2,000,000				
46301 MATLS	\$0								
TOTAL	\$2,180,000	\$0	\$0	\$180,000	\$2,000,000	\$0	\$0	\$0	\$0

**Operating Impact:** 

Positive

Proactive replacement will reduce reactive ma	aintenance by City staff.
Bldg Maint     IT       This Project Needs Assistance From:     IT	Pub Wks Utils Parks
Reimbursable Account?	
Is This Project Funded From More Than One Source? No *Project includes multiple city funds or State and Federal funds.	If Yes, Please Specify Which Sources: 33



Project Title:	Water Tower Maint: Robinson Tower	Project Type:	Water
Project Category:	Water Towers	Project Number:	WA0382
Department:	Utilities	Account Number:	31993345
Manager:	Kenneth Giannone	Begin & End Dates:	7/1/2024 <sub>To</sub> 6/30/2026
Ward(s):	8	Life Expectancy:	15
Ward(s):	8	Life Expectancy:	

## **Detailed Project Description:**

To continue to store drinking water in a safe environment, water towers must be continually maintained. Water tower inspection and resurfacing occurs on an approximate 10 year cycle; the Robinson Water Tower located at 435 W. Robinson was last coated in July 2006. During resurfacing, structural defects or deterioration will be rehabilitated in order to extend the life of the tower.

#### : Expenditure Schedule Through Account 31993345 by Fiscal Year:

Account & Object	Total ALL Fiscal Years	Actual Prior Years	Budget FYE 2024	FYE 2025	FYE 2026	FYE 2027	FYE 2028	FYE 2029	Beyond 5 Years
46201 - DESIGN	\$105,500		\$7,500	\$98,000					
46001 LAND	\$0								
46701 UTILITIES	\$0								
46101 CONST	\$675,000			\$675,000					
46301 MATLS	\$0								
TOTAL	\$780,500	\$0	\$7,500	\$773,000	\$0	\$0	\$0	\$0	\$0

Operating	Impact:
Operating	impact.

Negligible

Fund 31

This Project Needs Assistance From:	Bldg Maint	IT	Pub Wks	Utils	Parks		
Reimbursable Account?							
Is This Project Funded From More That *Project includes multiple city funds or State and				, Please Sj h Sources	•		



Project Title:	Well Field Blending	Project Type:	Water
Project Category:	Water Treatment Plant	Project Number:	WA0214
Department:	Utilities	Account Number:	31993398
Manager:	Rachel Croft	Begin & End Dates:	7/1/2015 <sub>To</sub> 6/30/2026
Ward(s):	All	Life Expectancy:	40

## **Detailed Project Description:**

The groundwater system currently includes wells, pumps and water lines that convey water to the distribution system to serve our customers. No treatment currently occurs to the groundwater including no disinfection or the addition of a disinfectant residual. Additionally, naturally occurring minerals are present within the Garber Wellington Aquifer and have Maximum Contaminant Levels set by the EPA that could require future treatment processes to be added.

This project includes multiple efforts to modify the well system to increase the available well flow to the water system and improved water quality by completing piping modifications and construction of a centralized facility within the groundwater well field to initially provide disinfection and disinfectant residual but include sufficient space to allow for future treatment processes to be added.

Account & Object	Total ALL Fiscal Years	Actual Prior Years	Budget FYE 2024	FYE 2025	FYE 2026	FYE 2027	FYE 2028	FYE 2029	Beyond 5 Years
46201 - DESIGN	\$1,470,001	\$235,437	\$1,234,564						
46001 LAND	\$0								
46701 UTILITIES	\$0								
46101 CONST	\$7,107,000	\$1,531	\$105,469	\$7,000,000					
46301 MATLS	\$937,500	\$830,078	\$107,422						
TOTAL	\$9,514,501	\$1,067,046	\$1,447,455	\$7,000,000	\$0	\$0	\$0	\$0	\$0

# : Expenditure Schedule Through Account <sup>31993398</sup> by Fiscal Year:

Operating	Impact
Operating	impact:

Fund 31

Additional staff time will be necessary to operate and maintain the facility which will increase operating costs but staff time will lessen by improving water quality and reducing the potential for water quality events.

This Project Needs Assistance From:	Bldg Maint		Pub Wks	Utils	Parks
Reimbursable Account?					
Is This Project Funded From More Tha	n One Sourc	e? No		s, Please Sp	

Negligible



Project Title:	WTP SCADA Improvements	Project Type:	Water
Project Category:	Water Treatment Plant	Project Number:	WA0249
Department:	Utilities	Account Number:	31999939
Manager:	Rachel Croft	Begin & End Dates:	7/1/2017 <sub>To</sub> 6/30/2025
Ward(s):	All	Life Expectancy:	10

## **Detailed Project Description:**

Past improvements have been completed to upgrade the Water Treatment Plant SCADA system but additional upgrades are necessary to keep the systems current and provide for improved maintenance of the systems, ongoing system security, and increased data accessibility and functionality for City staff.

# : Expenditure Schedule Through Account <sup>31999939</sup> by Fiscal Year:

Account & Object	Total ALL Fiscal Years	Actual Prior Years	Budget FYE 2024	FYE 2025	FYE 2026	FYE 2027	FYE 2028	FYE 2029	Beyond 5 Years
46201 - DESIGN	\$0								
46001 LAND	\$0								
46701 UTILITIES	\$0								
46101 CONST	\$204,999	\$54,102	\$897	\$150,000					
46301 MATLS	\$0								
TOTAL	\$204,999	\$54,102	\$897	\$150,000	\$0	\$0	\$0	\$0	\$0

<b>Operating Impact:</b>	Negligible		Fund 31					
This Project Needs A	ssistance From:	Bldg Maint		Pub Wks	Utils	Parks		
Reimbursable Accourt	<u>nt?</u>							
Is This Project Funded			<u>ce?</u> No		s, Please Sp h Sources	•		

\*Project includes multiple city funds or State and Federal funds.



Project Title:	WTP Phase 2B Improvements	Project Type:	Water
Project Category:	Water Treatment Plant	Project Number:	WAXXXXX
Department:	Utilities	Account Number:	
Manager:	Rachel Croft	Begin & End Dates:	7/1/2024 <sub>To</sub> 6/30/2026
Ward(s):	All	Life Expectancy:	40

## **Detailed Project Description:**

The Phase 2 Water Treatment Plant Improvements were successfully completed and including construction of chemical systems, ozone, disinfection, control building addition, new storage building and additional site improvements necessary for the project. This project will further improve the plant by completing minor improvements to better facilitate the operation of the Phase 2 systems. Specifically included are:

1. Modification and addition of sampling facilities within the ozone basin;

2. New water chiller system to provide cooler water for ozone generator heat dissipation and onsite sodium hypochlorite generation; and

3. Additional salt tank for improved deliveries of salt used for the onsite sodium hypochlorite system.

<u>: Expenditure Sc</u>	<u>hedule Thr</u>	ough Accou	nt	by F	iscal Year:				
Account & Object	Total ALL Fiscal Years	Actual Prior Years	Budget FYE 2024	FYE 2025	FYE 2026	FYE 2027	FYE 2028	FYE 2029	Beyond 5 Years
46201 - DESIGN	\$0								
46001 LAND	\$0								
46701 UTILITIES	\$0								
46101 CONST	\$2,000,000			\$2,000,000					
46301 MATLS	\$0								
TOTAL	\$2,000,000	\$0	\$0	\$2,000,000	\$0	\$0	\$0	\$0	\$0

**Operating Impact:** 

Additional staff time will be necessary to operate and maintain the facility which will increase operating costs but staff time will lessen by improving water quality and reducing the potential for water quality events.

Fund 31

This Project Needs Assistance From:	Bldg Maint		Pub Wks	Utils	Parks
Reimbursable Account?					
Is This Project Funded From More Tha	n One Sourc	e? No	If Yes	, Please Sp	pecify

*Project includes	multiple city	funds or	State and	Federal	funds.
1 10jeet merudeo	manuple eng	rundo or	otute una	reactai	runuo.

Negligible




Photo courtesy of Visit Norman

# WATER RECLAMATION FUND

# CAPITAL IMPROVEMENTS PLAN

# WATER RECLAMATION FUND – 32

# ASSUMPTIONS

- 1. Primary factors affecting project selection and priorities include:
  - Compliance with EPA administrative orders,
  - Relative impact on other parts of the sanitary sewerage system,
  - Maintenance history and service calls,
  - Inspections,
  - Wastewater Master Plan recommendations,
  - Accessibility,
  - Relative location downstream or upstream in the system, and
  - Coordination with nearby infrastructure projects.
- 2. Fund 32 is the Norman Utilities Authority Wastewater Reclamation Facility Fund that accounts for revenues associated with existing customers and ongoing accounts.
- 3. A 25 member, Council-appointed, Implementation Committee, will prioritize improvements to both the interceptors and the treatment plant with the assistance of staff. For interceptors, the committee might consider the following factors:
  - Sales tax funded project scope should be appropriate to allow funding on a "pay-as-you-go" basis.
  - Those interceptor segments shown to be most severely overloaded under the existing wastewater loading should be most highly rated. Similarly, those becoming overloaded under an obligated loading would have a higher priority than one becoming overloaded under full build-out. Expressed differently, those interceptors needing only a small increase in capacity to meet full build-out demands would have a higher priority than interceptors needing a large increase in capacity.
  - Downstream interceptor segments should generally be of higher priority than upstream segments. Interceptor projects in separate drainage basins can occur simultaneously as they are not interdependent.
  - Since excise tax funding is expected to lag behind sales tax funding, interceptor segments that are the same size under both the obligated and the full build-out scenarios might be funded first. Generally, this implies the service area is close to being fully developed, or a portion of the existing flow will be diverted to the proposed northern wastewater treatment plant.
  - Parallel interceptors might have a lower priority than a replacement interceptor might since additional rights-of-way may need to be acquired for parallel interceptors. Right-of-way/easement acquisition often delays project start-up.
  - The new interceptors serving existing customers in the Lift Station D service area must be timed to come on-line concurrently with the proposed northern wastewater treatment plant. Design and right-of-way acquisition for these interceptors might have a high priority while construction might be delayed several years.
- 4. In FYE 2015 Council approved transferring the sewer line maintenance operations out of the Sewer Line Maintenance Fund into the Water Reclamation Fund in order to better track the collection and distribution of the \$5 per month sewer maintenance fee.
- 5. Funding for two projects is scheduled in FYE 25 totaling \$3,800,000.

		FYE 23 ACTUAL	A	FYE 24 ADOPTED	Ë	FYE 24 ESTIMATED	РК	FYE 25 PRELIMINARY	Ę	FYE 26 PROJECTED	Ę	FYE 27 PROJECTED	РК	FYE 28 PROJECTED
1 Beginning Fund Balance	φ	8,543,627	¢	403,589	φ	7,333,700	¢	5,856,882	φ	2,188,351	ъ	(1,057,116)	ъ	(3,684,628)
3 Operating Revenues: 4 Enterprise Fund Fees/Chgs 5 Capital Improvement Charge	φ	11,856,258 998,378	Ф	11,773,639 849,216	Ф	11,773,639 849,216	Ф	12,200,000 857,708	\$	12,200,000 866,285	φ	12,200,000 874,948	ŝ	12,200,000 883,698
7 Total Operating Revenues	φ	12,854,636	÷	12,622,855	ф	12,622,855	ф	13,057,708	Ф	13,066,285	ф	13,074,948	ъ	13,083,698
<ul> <li>Operating Expenditures:</li> <li>Salaries and Benefits</li> <li>Supplies and Materials</li> <li>Services and Maintenance</li> <li>Internal Services</li> <li>Cost Allocations</li> <li>Employee Turnover Savings</li> </ul>	\$	4,136,225 762,157 1,483,474 264,453 1,998,829	\$	3,847,024 745,728 1,600,367 300,811 2,205,987 (57,705)	φ	3,847,024 778,523 1,689,713 300,811 2,205,987 (57,705)	\$	4,189,832 776,441 1,544,277 290,909 2,300,118 (62,847)	\$	4,399,324 784,205 1,559,720 296,727 2,323,119 (65,990)	\$	4,619,290 792,047 1,575,317 302,662 2,346,350 (69,289)	\$	4,850,254 799,968 1,591,070 2,369,814 (72,754)
17 Total Operating Expenditures	\$	8,645,138	÷	8,642,212	φ	8,764,353	÷	9,038,730	÷	9,297,105	ф	9,566,377	ф	9,847,067
19 Net Operating Revenue	φ	4,209,498	÷	3,980,643	÷	3,858,502	Ф	4,018,979	÷	3,769,180	ф	3,508,571	ф	3,236,630
2.1 2.1 Other Revenues: 2.2 Interest Income 2.3 Bond Proceeds/Grant Reimb. 2.4 Misc. Revenue/Cost Allocation	\$	136,411 - 812,500	\$	50,000 -	ю	50,000 5,000,000 -	\$	50,000	\$	50,000 -	θ	50,000 - -	\$	50,000 -
26 Total Other Revenues	φ	948,911	ŝ	50,000	φ	5,050,000	φ	50,000	ŝ	50,000	ŝ	50,000	φ	50,000
2 29 Other Expenditures: 30 Audit Accruals/Adjustments 31 Debt Service-14 SRF Note 32 Debt Service-24 SRF Note 33 Capital Projects 34 Capital Equipment 35 I/F Transf - General Fund 36	\$	(304,953) 2,255,293 3,692,498 132,685 592,813		2,257,294 - 1,325,000 68,500 615,334		2,257,294 - 212,569 648,834		2,257,294 54,216 3,800,000 1,016,000 610,000		2,257,294 177,353 4,020,000 610,000		2,257,294 283,790 3,035,000 610,000		1,129,897 283,923 242,000 610,000
37 Total Other Expenditures	¢	6,368,336	÷	4,266,128	φ	10,385,321	÷	7,737,510	÷	7,064,647	ф	6,186,084	÷	2,265,820
39 Net Revenues (Expenditures) 40	φ	(1,209,927)	φ	(235,484)	φ	(1,476,818)	ф	(3,668,531)	φ	(3,245,466)	ф	(2,627,512)	ф	1,020,810
41 Ending Fund Balance	φ	7,333,700	۳ ال	168,105	<del>с</del> я	5,856,882	<del>ю</del>	2,188,351	با ا	(1,057,116)	\$	(3,684,628)	\$ 	(2,663,818) ========
<ul> <li>43 Reserves</li> <li>44 Reserve for Encumbrances</li> <li>45 Reserve for Operations</li> <li>46 Reserve for Capital</li> <li>47 Reserve (Deficit) Surplus</li> </ul>	\$	1,852,317 691,611 2,319,400 2,470,372	θ	- 691,377 2,319,400 (2,842,672)	θ	- 701,148 2,319,400 2,836,334	\$	723,098 1,949,250 (483,997)	θ	- 743,768 1,259,000 (3,059,884)	φ	- 765,310 371,000 (4,820,938)	φ	- 787,765 500,000 (3,951,583)
49 Total Reserves	υ Β Β Β Β Β Β Β Β Β Β Β Β Β Β Β Β Β Β Β	7,333,700	\$	168,105 \$	φ	5,856,882	φ	2,188,351	φ	(1,057,116)	φ	\$ (3,684,628)	\$	(2,663,818)

WASTEWATER - FUND 32

#### Water Reclamation Fund Project Table Fund 32

Acct No	Project Number	Project Name	FYE 2024 Revised Budget	FYE 2025 Preliminary	FYE 2026	FYE 2027	FYE 2028	FYE 2029	BEYOND 5 YEARS
			EXPENDITU	RES					
32-	WW-	Water Reclamation Facility Upgrades	-	2,000,000	-	2,000,000	-	-	-
32-	WW-	WRF Drying Bed	-	-	170,000	-	-	-	-
32-	WW-	Westside Lift Station Roof	-	-	-	-	55,000	-	-
32-	WW-	WestWRF Main Control Buidling Roof	-	-	-	-	-	-	360,000
32999942	WW0173	WRF Environmental Services Building Roof	-	-	-	-	55,000	-	-
32999942	WW0177	WW Conn Fee/Excise Tax Assessment	13,551	-	-	-	-	-	-
32993394	WW0205	WRF Non-Potable Reuse System	314,289	-	-	-	-	-	3,700,000
32993363	WW0312	Sludge Co-Composting	21,874	-	-	1,035,000	-	-	-
32990048	WW0317	WRF Re-Use Pilot Study	383,824	-	-	-	-	-	-
32999911	WW0318	WRF Storage Building	35,932	-	850,000	-	-	-	-
32999911	WW0319	WRF Septage Receiving Station	800	-	-	-	-	500,000	-
32999911	WW0323	WRF Blower Building Roof Replacement	-	-	-	-	132,000	-	-
32999911	WW0325	WRF Main Control Building Renovation	151,785	-	3,000,000	-	-	-	-
32999911	WW0326	Centrifuge Replacement	3,249,374	-	-	-	-	-	-
32995521	WW0329	Line Maintenance Building (match)	1,937,709	-	-	-	-	-	-
32999911	WW0331	WRF Solar Array	87,481	-	-	-	-	-	-
32999911	WW0332	Aeration Basin Turbo Blower Replacement	820,000	1,800,000	-	-	-	-	-
32999911	WW0336	Digester 3 Roof Replacement	250,000	-	-	-	-	-	-
		TOTAL WATER RECLAMATION FUND 32 PROJECTS	\$ 7,266,619	\$ 3,800,000	\$ 4,020,000	\$ 3,035,000	\$ 242,000	\$ 500,000 \$	4,060,000



Project Title:	Water Reclamation Facility Upgrades	Project Type:	Water Reclamation
Project Category:	Water Reclamation Facility	Project Number:	ww
Department:	Utilities	Account Number:	
Manager:	Peter Wolbach	Begin & End Dates:	7/1/2024 <sub>To</sub> 6/30/2028
Ward(s):	All	Life Expectancy:	25

#### **Detailed Project Description:**

The Water Reclamation Facility had a project completed in 2017 to significantly upgrade the plant but there were still many components that were unable to be addressed as part of that project plus regular, ongoing uprades will be need for any wastewater facility to keep it operating efficiently and within permit limits.

1. Inspection, rehabilitation, and coating of two secondary clarifiers that were installed in 1999.

2. Inspection, rehabilitation, and coating of a secondary pump station with two wet wells. Additionally, rewiring of pumps and drains will be fixed.

3. Inspection, rehabilitation, and coating of two sludge wet wells and associated drain valves to properly convey sludge to thickening units.

4. Modifications to reclaimed water system to reduce the need for potable water at the facility.

5. Replacement of fine screens for Westside Lift Station.

6. Upgrading of PLCs used to control equipment within the WRF to ensure proper security and operations.

Funding may be insufficient to complete all of this work in FYE2025 but additional work will be completed in later years as additional funding comes available. Work will be prioritized based on level and consequence of failure.

: Expenditure Sc	hedule Thre	ough Accou	nt	by F	iscal Year:				
Account & Object	Total ALL Fiscal Years	Actual Prior Years	Budget FYE 2024	FYE 2025	FYE 2026	FYE 2027	FYE 2028	FYE 2029	Beyond 5 Years
46201 - DESIGN	\$400,000			\$200,000		\$200,000			
46001 LAND	\$0								
46701 UTILITIES	\$0								
46101 CONST	\$3,600,000			\$1,800,000		\$1,800,000			
46301 MATLS	\$0								
TOTAL	\$4,000,000	\$0	\$0	\$2,000,000	\$0	\$2,000,000	\$0	\$0	\$0

<b>Operating Impact:</b>	Negligible		WRF Fur	nd- 32				
This Project Needs A	ssistance From:	Bldg Maint		Pub Wks	Utils	Parks		
Reimbursable Accou	nt?							
Is This Project Funded	l From More Tha	n One Sou	rce? No		s, Please Sj h Sources	•		

\*Project includes multiple city funds or State and Federal funds.



Project Title:	Aeration Basin Turbo Blower Replcmnt	Project Type:	Water Reclamation
Project Category:	Water Reclamation Facility	Project Number:	WW0332
Department:	Utilities	Account Number:	32999911
Manager:	Nathan Madenwald	Begin & End Dates:	7/1/2021 <sub>To</sub> 6/30/2024
Ward(s):	All	Life Expectancy:	20

## **Detailed Project Description:**

This project will include construction costs associated with the replacement of two turbo blowers installed in the recently WRF upgrades but never met project specifications. The equipment and materials will be provided by the manufacturer at their cost.

Additionally, this project will include two replacement centrifugal blowers that are near the end of their useful life.

				- [ -					
Account & Object	Total ALL Fiscal Years	Actual Prior Years	Budget FYE 2024	FYE 2025	FYE 2026	FYE 2027	FYE 2028	FYE 2029	Beyond 5 Years
46201 - DESIGN	\$40,000	\$40,000							
46001 LAND	\$0								
46701 UTILITIES	\$0								
46101 CONST	\$2,580,000	\$280,000	\$500,000	\$1,800,000					
46301 MATLS	\$0								
TOTAL	\$2,620,000	\$320,000	\$500,000	\$1,800,000	\$0	\$0	\$0	\$0	\$0

#### : Expenditure Schedule Through Account 32999911 by Fiscal Year:

<b>Operating Impact:</b>	High		Fund(s) I	mpacted				
This Project Needs A	ssistance From:	Bldg Maint	IT	Pub Wks	Utils	Parks		
Reimbursable Accourt	<u>nt?</u>							
Is This Project Funded			ce? No		, Please Sp h Sources			

Photo courtesy of Visit Norman

# SEWER MAINTENANCE FUND

H

# CAPITAL IMPROVEMENTS PLAN

# **SEWER MAINTENANCE FUND – 321**

# ASSUMPTIONS

- 1. Primary factors affecting project selection and priorities include:
  - Compliance with EPA administrative orders,
  - Relative impact on other parts of the sanitary sewerage system,
  - Maintenance history and service calls,
  - Inspections,
  - Wastewater Master Plan recommendations,
  - Accessibility,
  - Relative location downstream or upstream in the system, and
  - Coordination with nearby infrastructure projects.
- 2. New sources of revenue were approved by voters on August 14, 2001 became effective October 1, 2001 and are:
  - Sewer Maintenance (Fund 321) \$5 per month, sewer service maintenance rate charged to each residence, apartment, business or mobile home receiving sewer service in the City; to be used for establishing an upgraded sewer maintenance program and not to pay debt service.
- 3. A 25 member, Council-appointed, Implementation Committee, will prioritize improvements to both the interceptors and the treatment plant with the assistance of staff. For interceptors, the committee might consider the following factors:
  - Sales tax funded project scope should be appropriate to allow funding on a "pay-as-you-go" basis.
  - Those interceptor segments shown to be most severely overloaded under the existing wastewater loading should be most highly rated. Similarly, those becoming overloaded under an obligated loading would have a higher priority than one becoming overloaded under full build-out. Expressed differently, those interceptors needing only a small increase in capacity to meet full build-out demands would have a higher priority than interceptors needing a large increase in capacity.
  - Downstream interceptor segments should generally be of higher priority than upstream segments. Interceptor projects in separate drainage basins can occur simultaneously as they are not interdependent.
  - Since excise tax funding is expected to lag behind sales tax funding, interceptor segments that are the same size under both the obligated and the full build-out scenarios might be funded first. Generally, this implies the service area is close to being fully developed, or a portion of the existing flow will be diverted to the proposed northern wastewater treatment plant.
  - Parallel interceptors might have a lower priority than a replacement interceptor might since additional rights-of-way may need to be acquired for parallel interceptors. Right-of-way/easement acquisition often delays project start-up.
  - The new interceptors serving existing customers in the Lift Station D service area must be timed to come on-line concurrently with the proposed northern wastewater treatment plant. Design and right-of-way acquisition for these interceptors might have a high priority while construction might be delayed several years.
- 4. In FYE 2015 Council approved transferring the sewer line maintenance operations out of the Sewer Line Maintenance Fund into the Water Reclamation Fund in order to better track the collection and distribution of the \$5 per month sewer maintenance fee.
- 5. Three projects are scheduled for funding in FYE 25 totaling \$5,880,000.

Sewer Maintenance - Fund 321

		FYE 23 ACTUAL	۸	FYE 24 ADOPTED	Ш	FYE 24 ESTIMATED	РК	FYE 25 PRELIMINARY	РЧ	FYE 26 PROJECTED	R	FYE 27 PROJECTED	Н	FYE 28 PROJECTED
1 Beginning Fund Balance	φ	13,991,321	ф	1,886,283	φ	17,390,640	ф	3,851,676	ф	1,048,902	ф	4,054,183	ф	7,087,664
2 3 Operating Revenues: 4 Sewer Maintenance Rate	φ	3,225,049	÷	3,123,871	ф	3,123,871	÷	3,155,110	÷	3,186,661	÷	3,218,528	÷	3,250,713
5 6 Total Operating Revenues 7	ø	3,225,049	¢	3,123,871	ъ	3,123,871	¢	3,155,110	¢	3,186,661	¢	3,218,528	ŝ	3,250,713
8 Operating Expenditures: 9 Salaries and Benefits 10 Supplies and Materials 11 Services and Maintenance 12 Internal Services	\$	87,116 1,905 1,281	Ф	91,883 3,082 4,725 1,031	\$	91,883 3,082 4,725 1,031	θ	67,303 4,513 3,525 2,543	Ф	70,668 4,558 3,560 2,594	θ	74,202 4,604 3,596 2,646	θ	77,912 4,650 3,632 2,699
14 Total Operating Expenditures	φ	90,302	φ	100,721	ø	100,721	ф	77,884	ŝ	81,380	ф	85,047	ф	88,892
15 16 Net Operating Revenue	φ	3,134,747	φ	3,023,150	φ	3,023,150	ф	3,077,226	φ	3,105,281	ф	3,133,481	ф	3, 161,821
18 Other Revenues: 19 Interest Income 20 Misc. Revenue 21 Transfer from Excise Tax Fund	θ	295,349 (648) 623,000	\$	1 1	ф	1 1	\$		÷	1 1	\$	1 1	\$	1 1
22 Total Other Revenues	÷	917,701	÷	-	ь	-	÷	-	÷	-	÷	-	÷	-
24 25 26 Other Expenditures: 27 Capital Projects 28 I/F Transf - Capital Fund 29 Audit Accruals/Adjustments	\$	653,129 -	\$	2,800,000	<del>.</del>	16,562,114	φ	5,880,000	\$	100,000	φ	100,000	φ	100,000
31 Total Other Expenditures	÷	653,129	÷	2,800,000	φ	16,562,114	ф	5,880,000	ф	100,000	ф	100,000	ф	100,000
32 Total Revenues	÷	4,142,750	¢	3,123,871	ь	3,123,871	÷	3,155,110	¢	3,186,661	¢	3,218,528	¢	3,250,713
35 Total Expenditures	ф	743,431	s	2,900,721	ø	16,662,835	÷	5,957,884	s	181,380	÷	185,047	ø	188,892
37 Net Revenues (Expenditures)	φ	3,399,319	ŝ	223,150	φ	(13,538,964)	ŝ	(2,802,774)	ŝ	3,005,281	ŝ	3,033,481	ŝ	3,061,821
39 Ending Fund Balance	φ	\$	φ	\$ 2,109,433		\$ 3,851,676 ===============	φ	\$ 1,048,902 =============	φ	\$ 4,054,183 =============	φ	\$    7,087,664 ===========	φ	\$ 10,149,485 ===========

#### Sewer Maintenance Fund Project Table Fund 321

Acct No	Project Number	Project Name	FYE 2024 Revised Budget	FYE 2025 Preliminary	FYE 2026	FYE 2027	FYE 2028	FYE 2029	BEYOND 5 YEARS
			EXPENDIT	URES					
32190048	WW0091	Replace Lift Station D Force Main-Phase 2	1,021,499	-	-	-	-	-	-
32190048	WW0174	Bishop Interceptors (match)	2,570,000	-	-	-	-	-	-
32193338	WW0178	SS Aerial Crossing: HWY 9 & OliverWood	384,033	-	-	-	-	-	-
32199974	WW0248	SS Emergency Repairs	552,499	100,000	100,000	100,000	100,000	100,000	-
32193338	WW0316	Sewer Maint Projects FY18	2,759,265	-	-	-	-	-	-
32193338	WW0321	Sewer Maint Projects FY19	5,737,603	-	-	-	-	-	-
32190048	WW0328	Brookhaven Creek Interceptors	450,000	-	-	-	-	-	-
32193338	WW0330	12th Ave NE Manhole Replacements	188,115	-	-	-	-	-	-
32193338	WW0334	Sewer Maint Projects FYE 2022	2,620,000	800,000	-	-	-	-	-
32192236	WW0335	Sewer Lift Station Rehab: Ashton Grove	45,100	-	-	-	-	-	-
32193338	WW0337	Sewer Maint Projects FYE 2024	150,000	4,900,000	-	-	-	-	-
32192236	WW0338	Sewer Lift Station Rehab: Sutton Place	60,000	-	-	-	-	-	-
32192236	WW0339	Healthplex Lift Station SCADA Improve	20,000	-	-	-	-	-	-
32192236	WW-	Sewer Lift Station Rehab - Sutton Place	-	80,000	-	-	-	-	-
	тот	AL SEWER MAINTENANCE FUND 321 PROJECTS	\$\$ 16,558,114	\$ 5,880,000	\$ 100,000	\$ 100,000	\$ 100,000	\$ 100,000	\$ -



Project Title:	Sanitary Sewer Emergency Repairs	Project Type:	Water Reclamation
Project Category:	Line Maintenance	Project Number:	WW0248
Department:	Utilities	Account Number:	32199974
Manager:	Scott Aynes	Begin & End Dates:	7/1/2002 <sub>To</sub> 6/30/2050
Ward(s):	All	Life Expectancy:	50 years

### **Detailed Project Description:**

This is an annual project to perform emergency repairs of sanitary sewer lines by outside contractor on an as-needed basis. Location of repairs to be determined on a case by case basis when repairs are beyond the scope of Sewer Line Maintenance staff due to depth, location or manpower restrictions.

#### : Expenditure Schedule Through Account 32199974 by Fiscal Year:

Account & Object	Total ALL Fiscal Years	Actual Prior Years	Budget FYE 2024	FYE 2025	FYE 2026	FYE 2027	FYE 2028	FYE 2029	Beyond 5 Years
46201 - DESIGN	\$0								
46001 LAND	\$0								
46701 UTILITIES	\$0								
46101 CONST	\$1,907,016	\$854,516	\$552,500	\$100,000	\$100,000	\$100,000	\$100,000	\$100,000	
46301 MATLS	\$0								
TOTAL	\$1,907,016	\$854,516	\$552,500	\$100,000	\$100,000	\$100,000	\$100,000	\$100,000	\$0

<b>Operating Impact:</b>	Negligible		321					
This Project Needs A	ssistance From:	Bldg Maint	IT	Pub Wks	Utils	Parks		
Reimbursable Accou	nt?							
Is This Project Funded *Project includes multiple c			<u>ce?</u> No		s, Please Sj h Sources	•		



Project Title:	Sewer Maintenance Project FY 2022	Project Type:	Water Reclamation
Project Category:	Sanitary Sewer Replacements	Project Number:	WW0334
Department:	Utilities	Account Number:	32193338
Manager:	Peter Wolbach	Begin & End Dates:	7/1/2021 <sub>To</sub> 6/30/2026
Ward(s):	2 and 8	Life Expectancy:	50 years

#### **Detailed Project Description:**

In 2001, the citizen's of Norman approved a Sewer Maintenance Fee of \$5 per month per household to be deposited in the Sewer Maintenace Fund 321. New projects are funded annually with funding utilized for design, inspection and construction activities which will repair or replace our aging sewer collection system including sewer lines and lift stations. ORIGINAL SCOPE

Annual rehabilitation project is generally bounded by Westridge Terrace to the west, W. Boyd St. to the North, Wiley Road to the East, and Lindsey Street to the south. Additional lines may be added by staff if funding is available. Repair to or replacement of about 21,100 feet of sewer is needed in the project area, subject to adjustments by staff due to unforeseen system operational considerations. Alternates may be bid, but are not identified yet.

#### REVISED SCOPE

Based on current system condition and frequency of maintenance by staff, the location of this project is being changed to cover two different areas: 1. Lines north of Dakota Street and east of Fairway Drive up to the golf course; and

2. Lines between Stubbeman Avenue and Porter Avenue and generally north of Mimosa Drive.

These areas include approximately 18,200 linear feet.

The portion originally programmed for FYE 2022 has been moved to FYE 2027.

#### : Expenditure Schedule Through Account 32193338 by Fiscal Year:

Account & Object	Total ALL Fiscal Years	Actual Prior Years	Budget FYE 2024	FYE 2025	FYE 2026	FYE 2027	FYE 2028	FYE 2029	Beyond 5 Years
46201 - DESIGN	\$120,000		\$120,000						
46001 LAND	\$30,000		\$30,000						
46701 UTILITIES	\$0								
46101 CONST	\$3,270,000		\$2,470,000	\$800,000					
46301 MATLS	\$0								
TOTAL	\$3,420,000	\$0	\$2,620,000	\$800,000	\$0	\$0	\$0	\$0	\$0

**Operating Impact:** 

]

Positive

Replacement of old lines will r	educe the	freque	ency of m	aintena	ince.		
This Project Needs Assistance From:	Bldg Maint	IT	Pub Wks	Utils	Parks		
Reimbursable Account?							
s This Project Funded From More Than One Source? No *Project includes multiple city funds or State and Federal funds.				, Please Sp 1 Sources:			



Sewer Maintenance Project FY 2024	Project Type:	Water Reclamation
Sanitary Sewer Replacements	Project Number:	WW0337
Utilities	Account Number:	32193338
Peter Wolbach	Begin & End Dates:	7/1/2023 <sub>To</sub> 6/30/2026
1	Life Expectancy:	50 years
	Sewer Maintenance Project FY 2024 Sanitary Sewer Replacements Utilities Peter Wolbach 1	Sanitary Sewer Replacements     Project Number:       Utilities     Account Number:       Peter Wolbach     Begin & End Dates:

#### **Detailed Project Description:**

In 2001, the citizen's of Norman approved a Sewer Maintenance Fee of \$5 per month per household to be deposited in the Sewer Maintenace Fund 321. New projects are funded annually with funding utilized for design, inspection and construction activities which will repair or replace our aging sewer collection system including sewer lines and lift stations. ORIGINAL SCOPE

Annual rehabilitation project, generally bounded by Main to the North, Imhoff Creek to the west, W. Boyd to the south and Wylie to the East. Additional lines may be added by staff if funding is available. Repair to or replacement of about 18,800 feet of sewer is needed in the project area, subject to adjustments by staff due to unforeseen system operational considerations. Alternates may be bid, but are not identified yet. REVISED SCOPE

Based on current system condition and frequency of maintenance by staff, the location of this project is being changed to cover This project will now replace the sewer lines generally located east of 12th Avenue NE, north of Lindsey, south of Alameda and west of Grill Avenue. These areas include approximately 27,750 linear feet.

Account & Object	Total ALL Fiscal Years	Actual Prior Years	Budget FYE 2024	FYE 2025	FYE 2026	FYE 2027	FYE 2028	FYE 2029	Beyond 5 Years
46201 - DESIGN	\$120,000		\$120,000						
46001 LAND	\$30,000		\$30,000						
46701 UTILITIES	\$0								
46101 CONST	\$4,900,000			\$4,900,000					
46301 MATLS	\$0								
TOTAL	\$5,050,000	\$0	\$150,000	\$4,900,000	\$0	\$0	\$0	\$0	\$0

# : Expenditure Schedule Through Account <sup>32193338</sup> by Fiscal Year:

Operating	Impact
Operating	impact:

Positive

Replacement of old lines will r	educe the	e frequ	ency of m	naintena	ance.		
This Project Needs Assistance From:	Bldg Maint	IT	Pub Wks	Utils	Parks		
Reimbursable Account?							
Is This Project Funded From More Than One Source? No *Project includes multiple city funds or State and Federal funds.				, Please Sj h Sources			



ewer Lift Station Rehab - Sutton Place	Project Type:	Water Reclamation
ne Maintenance	Project Number:	WWXXXX
tilities	Account Number:	32192236
ared Mattern	Begin & End Dates:	7/1/2024 <sub>To</sub> 6/30/2025
	Life Expectancy:	20 years
r	ne Maintenance	ne Maintenance Project Number: ilities Account Number: red Mattern Begin & End Dates:

## **Detailed Project Description:**

This is an annual project to rehabilitate lift stations and associated appurtenances; funds remaining at end of fiscal year are returned to fund balance. Design life of a lift station is twenty years; future projects to be determined based on need. FYE 25 project is to rehabilitate pumps, valves and electrical control panels at the Park Hill Lift Station.

#### : Expenditure Schedule Through Account 32192236 by Fiscal Year:

Account & Object	Total ALL Fiscal Years	Actual Prior Years	Budget FYE 2024	FYE 2025	FYE 2026	FYE 2027	FYE 2028	FYE 2029	Beyond 5 Years
46201 - DESIGN	\$0								
46001 LAND	\$0								
46701 UTILITIES	\$0								
46101 CONST	\$20,000			\$20,000					
46301 MATLS	\$60,000			\$60,000					
TOTAL	\$80,000	\$0	\$0	\$80,000	\$0	\$0	\$0	\$0	\$0

Negligible **Operating Impact:** 

Increases reliability of lift station	on.						
This Project Needs Assistance From:	Bldg Maint	IT	Pub Wks	Utils	Parks		
Reimbursable Account?							
Is This Project Funded From More Than One Source? No *Project includes multiple city funds or State and Federal funds.				, Please Sj h Sources			

# JAMES GARNER SEVER NEW DEVELOPMENT FUND

# CAPITAL IMPROVEMENTS PLAN

# NEW DEVELOPMENT EXCISE TAX FUND -322

# ASSUMPTIONS


- 1. Primary factors affecting project selection and priorities include:
  - Compliance with EPA administrative orders,
  - Relative impact on other parts of the sanitary sewerage system,
  - Maintenance history and service calls,
  - Inspections,
  - Wastewater Master Plan recommendations,
  - Accessibility,
  - Relative location downstream or upstream in the system, and
  - Coordination with nearby infrastructure projects.
- 2. New sources of revenue were approved by voters on August 14, 2001 and became effective October 1, 2001:
  - New Development Excise Tax (Fund 322) an excise tax on new residential and commercial development to be served by the sewer system. This revenue is to be used for future improvements and expansion to the city's wastewater system. The amount generated is dependent on growth, but is anticipated to be \$2 million per year. Projects will be funded primarily Pay Go and debt financed as needed.
- 3. A 25 member, Council-appointed, Implementation Committee, will prioritize improvements to both the interceptors and the treatment plant with the assistance of staff. For interceptors, the committee might consider the following factors:
  - Sales tax funded project scope should be appropriate to allow funding on a "pay-as-you-go" basis.
  - Those interceptor segments shown to be most severely overloaded under the existing wastewater loading should be most highly rated. Similarly, those becoming overloaded under an obligated loading would have a higher priority than one becoming overloaded under full build-out. Expressed differently, those interceptors needing only a small increase in capacity to meet full build-out demands would have a higher priority than interceptors needing a large increase in capacity.
  - Downstream interceptor segments should generally be of higher priority than upstream segments. Interceptor projects in separate drainage basins can occur simultaneously as they are not interdependent.
  - Since excise tax funding is expected to lag behind sales tax funding, interceptor segments that are the same size under both the obligated and the full build-out scenarios might be funded first. Generally, this implies the service area is close to being fully developed, or a portion of the existing flow will be diverted to the proposed northern wastewater treatment plant.
  - Parallel interceptors might have a lower priority than a replacement interceptor might since additional rights-of-way may be required for parallel interceptors. Right-of-way/easement acquisition often delays project start-up.
  - The new interceptors serving existing customers in the Lift Station D service area must be timed to come on-line concurrently with the proposed northern wastewater treatment plant. Design and right-of-way acquisition for these interceptors might have a high priority while construction might be delayed several years.
- 4. There are no projects scheduled for FYE 25.

**NEW DEVELOPMENT - FUND 322** 

		FYE 23 ACTUAL	∢	FYE 24 ADOPTED	Ш	FYE 24 ESTIMATED	РН	FYE 25 PROJECTED	РК	FYE 26 PROJECTED	đ	FYE 27 PROJECTED	đ	FYE 28 PROJECTED
1 Beginning Fund Balance	s	6,679,569	¢	4,568,028	φ	5,100,288	ъ	1,288,042	¢	854,900	φ	421,759	φ	(6,011,383)
2 Dperating Revenues: 4 Excise Tax - Residential 5 Excise Tax - Commercial	θ	876,983 160,729	φ	1,100,000 300,000	ŝ	1,100,000 300,000	φ	1,100,000 300,000	ф	1,100,000 300,000	φ	1,100,000 300,000	φ	1,100,000 300,000
7 Total Operating Revenues	\$	1,037,712	¢	1,400,000	¢	1,400,000	¢	1,400,000	¢	1,400,000	÷	1,400,000	φ	1,400,000
<ul> <li>Total Operating Expenditures</li> </ul>	\$	-	ф	-	¢		¢		¢	-	÷		φ	
11 Net Operating Revenue	\$	1,037,712	¢	1,400,000	¢	1,400,000	¢	1,400,000	¢	1,400,000	÷	1,400,000	φ	1,400,000
12 13 Other Revenues: 14 Interest Income	θ	125,492	¢	70,000	\$	70,000	es e	70,000	÷	70,000	÷	70,000	÷	70,000
15 16 Total Other Revenues	θ	125,492	φ	70,000	φ	70,000	φ	70,000	ф	70,000	ф	70,000	φ	70,000
18 Other Expenditures: 18 Debt Service - 09 SRF 20 Debt Service - 14 SRF 21 Capital Projects 22 Transfer to Maint. Fund	θ	351,334 1,547,556 220,595 623,000	Ф	353,085 1,550,056 2,000,000	Ф	353,085 1,550,056 3,379,105	÷	353,085 1,550,056 -	ф	353,085 1,550,056 -	Ф	353,085 1,550,056 6,000,000	Ф	353,085 776,279
24 Total Other Expenditures	φ	2,742,485	Ś	3,903,141	Ś	5,282,246	ъ	1,903,141	φ	1,903,141	÷	7,903,141	ø	1,129,364
25 26 Net Revenues (Expenditures)	\$	(1,579,281)	¢	(2,433,141)	¢	(3,812,246)	¢	(433,141)	¢	(433, 141)	¢	(6,433,141)	¢	340,636
28 Ending Fund Balance	<u>ه</u>	5,100,288	ω	2,134,886	φ	1,288,042	φ	854,900	φ	421,759	φ	(6,011,383)	φ	(5,670,746)

# New Development ExciseTax Fund Project Table Fund 322

Acct No	Project Number	Project Name	FYE 2024 Revised Budget	FYE 2025 Preliminary	FYE 2026	FYE 2027	FYE 2028	FYE 2029	BEYOND 5 YEARS
			EXPENDIT	URES					
32290048	WW0174	Bishop Creek Interceptors	139.700	-	-	-	-	-	1.791.700
32290048	WW0179	WW Master Plan	629,405	-	-	-	-	-	-
32290048	WW0308	SE Lift Station Payback	902,000	-	-	6,000,000	-	-	-
32299911	WW0326	WRF Dewatering Centrifuge Replacement	1,331,600	-	-	-	-	-	-
32290048	WW0328	Brookhaven Creek Interceptors	100,000	-	-	-	-	-	2,181,500
32290722	WW0348	Corporation Addition Utilities	276,400	-	-	-	-	-	-
32290722	WW-	4.5 MGD North WRF	-	-	-	-	-	-	50,200,000
	T	OTAL NEW DEVELOPMENT EXCISE FUND 322 PROJECTS	\$ 3,379,105	ş -	\$ -	\$ 6,000,000	\$ -	\$ - \$	54,173,200



# SANITATION FUND

# CAPITAL IMPROVEMENTS PLAN

# **SANITATION FUND - 33**

# ASSUMPTIONS

- 1. All Projects are scheduled on a pay-go basis and cannot be funded until and unless the voters approve a revenue rate increase and/or revenue bonds.
- 2. Revenues from the Sanitation Fees shall be used for construction of new facilities or maintenance of existing facilities.
- 3. One project is scheduled for funding in FYE 25 in the amount of \$600,000.

**SANITATION - FUND 33** 

		FYE 23 ACTUAL	4	FYE 24 ADOPTED	FYE 24 ESTIMATED	FYE 25 PRELIMINARY	RY	FYE 26 PROJECTED	FYE 27 PROJECTED	FYE 28 PROJECTED
1 Beginning Fund Balance	φ	14,770,036	ф	6,386,020	\$ 12,267,716	\$ 4,207,683	83	\$ 2,188,335	\$ 1,494,022	\$ 710,485
<ul> <li>2 Operating Revenues:</li> <li>4 Enterprise Fund Fees/Chgs</li> <li>5 Other Revenue</li> </ul>	φ	16,961,456 643,596		16,114,940 230,883	\$ 16,114,940 230,883	16,405,009 233,192	92 92	16,700,299 235,524	17,000,904 237,879	17,306,920 240,258
o 7 Total Operating Revenues o	ь	17,605,052	с Ф	16,345,823	\$ 16,345,823	\$ 16,638,201	5	\$ 16,935,823	\$ 17,238,783	\$ 17,547,178
o Operating Expenditures: 10 Salaries / Benefits 11 Supplies / Materials	<del>ф</del>	5,342,427 1.486.253	\$	4,993,698 1.449.065	\$ 4,886,633 1.456,454	\$ 5,321,631 1.482.365	 31 65	\$ 5,587,713 1.497.189	\$ 5,867,098 1.512.161	\$ 6,160,453 1.527.283
12 Services / Maintenance 13 Internal Services 14 Cost Allocations		4,354,123 1,089,893 1 800 452		4,922,470 1,191,946 2 116 952	4,927,412 1,191,946 2,116,952	5,193,569 1,115,110 2,230,010	69 10	5,245,505 1,137,412 2,262,318	5,297,960 1,160,160 2 284 941	5,350,940 1,183,363 2 307 790
	φ	14,172,148	l s	14,674,131	\$ 14,579,397	\$ 15,352,594	5   5	\$ 15,730,137	\$ 16,122,320	\$ 16,529,829
1/ 18 Net Operating Revenue	\$	3,432,904	<del>ه</del>	1,671,692	\$ 1,766,426	\$ 1,285,607	- 20	\$ 1,205,686	\$ 1,116,463	\$ 1,017,349
19 20 Other Revenue: 21 Interest Income 22 Bond/Grant Proceeds	\$	256,257	φ	300,000	- 300,000	- 300'000 \$	8'	\$ 300,000	300,000	300,000
23 24 Total Other Revenue 25	φ	256,257	φ	300,000	\$ 300,000	\$ 300,000	   8	\$ 300,000	\$ 300,000	\$ 300,000
26 Other Expenditures: 27 Audit Accruals/Adjustments 28 Capital Equipment 31 Capital Projects 33 I/F Transfer - Capital Fund	÷	166,433 3,431,514 2,593,534	\$	3,479,713 850,000	\$ 7,088,121 3,038,338	\$ 3,004,955 600,000	55 00	\$ 2,200,000 -	\$ 2,200,000	\$ 2,200,000
35 Total Other Expenditures	θ	6,191,481	φ	4,329,713	\$ 10,126,459	\$ 3,604,955	55	\$ 2,200,000	\$ 2,200,000	\$ 2,200,000
37 Net Revenues (Expenditures) 38	ю	(2,502,320)	ю	(2,358,021)	\$ (8,060,033)	\$ (2,019,348)	48)	\$ (694,314)	\$ (783,537)	\$ (882,651)
39 Ending Fund Balance 40	\$ 	12,267,716	<del>ہ</del> ‼	4,027,999	\$ 4,207,683 ====================================	\$    2,188,335 ============	35 ==	\$ 1,494,022 ====================	\$    710,485 ====================================	\$ (172,166) ===================================
<ul> <li>41 Reserves</li> <li>42 Reserve for Operations</li> <li>43 Reserve for Capital</li> <li>44 Reserve (Deficit) Surplus</li> </ul>	θ	1,133,772 2,480,991 8,652,953	\$	1,173,930 2,551,239 302,831	<pre>\$ 1,166,352 2,480,991 560,340</pre>	<ul> <li>\$ 1,228,208</li> <li>2,200,000</li> <li>(1,239,873)</li> </ul>	08 00 73)	<pre>\$ 1,258,411 2,200,000 (1,964,389)</pre>	<ul> <li>\$ 1,289,786</li> <li>2,200,000</li> <li>(2,779,301)</li> </ul>	<pre>\$ 1,322,386 2,200,000 (3,694,552)</pre>
46 Total Reserves	\$ \$	12,267,716	<del>ن</del> ه ا	4,027,999	\$ 4,207,683 ==========	\$    2,188,335 ==========		\$    1,494,022 ============	\$    710,485 ==========	\$ (172,166)

# Sanitation Fund Project Table Fund 33

Acct No	Project Number	Project Name	FYE 2024 Revised Budget	FYE 2025 Preliminary	FYE 2026	FYE 2027	FYE 2028	FYE 2029	BEYOND 5 YEARS
			E	XPENDITURES					
33999975	SA0005	Transfer Station Renovation	1,979,629	-	-	-	-	-	-
33999975	SA0012	Household Hazardous Waste Facility	105,125	-	-	-	-	-	-
33999975	SA0014	Compost Area Pad Improvements	196,388	-	-	-	-	-	-
33999975	SA0019	Compost Facility Scale House	365,794	-	-	-	-	-	-
33999975	SA0021	New Sanitation Facility	160,575	-	-	-	-	-	-
33999975	SA0022	West Norman Recycle Center	98,950	-	-	-	-	-	-
33999975	SA0024	Sanitation Storage Building	50,000	600,000	-	-	-	-	-
33999975	SA0025	Sanitation Cost of Service Study	60,000	-	-	-	-	-	-
33999975	WW0312	WRF Class A Sludge Improvements	21,874	-	-	-	-	-	-
	1	OTAL SANITATION FUND 33 PROJECTS	\$ 3,038,335	\$ 600,000	\$-	\$	\$-	\$-	\$-

Project Title:	Sanitation Storage Facility	Project Type:	Sanitation
Project Category:	Building and Grounds	Project Number:	SA0024
Department:	Utilities	Account Number:	33999975
Manager:	Nathan Madenwald	Begin & End Dates:	7/1/2023 <sub>To</sub> 6/30/2025
Ward(s):	7	Life Expectancy:	40


# **Detailed Project Description:**

Determine the need for a new storage facility for the Sanitation Division within the yard area near the recently constructed Sanitation Container Maintenance Building by completing a study to confirm need and determine location of a building.

# : Expenditure Schedule Through Account <sup>33999975</sup> by Fiscal Year:

Account & Object	Total ALL Fiscal Years	Actual Prior Years	Budget FYE 2024	FYE 2025	FYE 2026	FYE 2027	FYE 2028	FYE 2029	Beyond 5 Years
46201 - DESIGN	\$50,000		\$50,000						
46001 LAND	\$0								
46701 UTILITIES	\$0								
46101 CONST	\$600,000			\$600,000					
46301 MATLS	\$0								
TOTAL	\$650,000	\$0	\$50,000	\$600,000	\$0	\$0	\$0	\$0	\$0

<b>Operating Impact:</b>	Positive		Sanitatio	n Fund				
This Project Needs As	ssistance From:	Bldg Maint		Pub Wks	Utils	Parks		
Reimbursable Accour	nt?							
Is This Project Funded *Project includes multiple ci			<u>:ce?</u> No		, Please Sp h Sources:			



Pictured left to right, brothers: Jack Bumgarner, Jim Bumgarner (James Garner), and Charles Bumgarner.

(Photo courtesy of Terry Bumgarner, James Garner's nephew)

# CAPITAL FUND

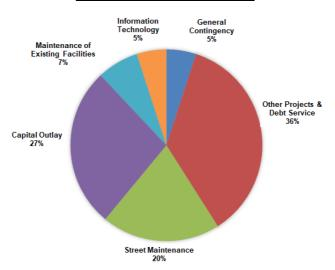
# CAPITAL IMPROVEMENTS PLAN

# **CAPITAL FUND – 50**

# ASSUMPTIONS

- 1. Capital Fund revenues are primarily received from 70% of one percent of sales tax (0.7%), per referendum of September 1976. Their purpose is to finance General Fund related capital needs. Revenue amounts are projected to increase at annual growth rates based on trend line analysis.
- New capital sales tax revenue will be generally allocated as follows: 5% General Contingency – reserved for inflation and unanticipated needs; (changed from 7% in FYE 24). 7% Maintenance of Existing Facilities – preventive maintenance needs; (changed from 5% in FYE 24). 5% Information Technology Infrastructure - major hardware and software updates (Proposed addition in FYE 25). 27% Capital Outlay – major equipment such as vehicles and computer hardware; 20% Street Maintenance – life extending treatments to public streets and drainage ways, one street crew and one drainage crew; and (proposed change from 25% in FYE 25)

36% Pay-As-You-Go (PAYGO) projects not eligible for an enterprise fund revenues, Debt Service for the 1992 General Obligation Bonds, transfer to Arterial Road Recoupment Fund and salaries for city personnel working on capital projects.



# Allocation of New Sales Tax

- 3. Until a Drainage Utility is created for future funding of storm water drainage projects, such projects will be funded from capital sales tax revenues.
- 4. As feasible, the City will pursue funding from all eligible sources (such as the State and Federal governments, as well as private interests), when pursuing street and intersection improvements and it is assumed they will participate at the eligible funding levels.
- 5. Park development projects will be phased on a PAYGO basis, using city funds, private contributions, and Federal or state assistance. Park Development Fees (Fund 52) will also be available for construction of Community and Neighborhood Parks.
- 6. It is assumed that improvements and expansion of existing neighborhood parks is more important than acquiring and constructing new neighborhood facilities, unless it involves undeveloped neighborhood parks in areas with growing demand for services. Further, land desired for future community park and open space needs should be acquired at the earliest possible date in order to preserve it from being otherwise developed.
- 7. The City will explore the option of selling bonds to advance major projects, due to a lack of other available revenues.

- 8. Periodically, the private sector participates in project expenses through impact fees.
- 9. See Figures in the Appendix and individual project sheets for locations of specific projects.
- 10. Beginning in FYE 08, the Capital Fund began subsidizing the Westwood Fund by means of transfers. These funds are spent on capital projects and capital equipment. In FYE 24, \$75,897 is proposed for Golf Course equipment.
- 11. The Electorate approved a sales tax for public safety (referred to herein as Public Safety Sales Tax, PSST) on May 13, 2008 and an extension of the PSST on April 1, 2014, earmarking part of the proceeds for construction, equipping and staffing of two new fire stations and other police and fire related capital purposes. These have been included in the capital budget as Fire Station 8, Fire Station 9 and the Smalley Center. The sales taxes will be transferred from the General Fund to the Capital Fund at the rate of expenditures.
- 12. In previous years, the Capital Fund paid for personnel working on capital projects by transferring from the Capital Fund to nonenterprise funds. Beginning in FYE 2012, salaries and benefits will be paid directly from the Capital Fund. Personnel include: 2 CIP Engineers, 1 Traffic Engineer, 2 Capital Project Managers, a Staff Engineer, 25% of an Engineering Assistant, 50% of the Storm Water Program Manager, 70% of a Park Planner I, 60% of a Park Planner II, 80% of a Construction Inspector 50% of a Construction Inspector, 80% of Utility Coordinator, and 15% of a Parks Manager. Two new capital project engineers were added in FYE 17.
- In August, 2012 a General Obligation Bond referendum was approved (\$42,575,000) for street maintenance program. Some of these were previously partially funded with Capital Sales Tax. The Pay-Go funding will be reallocated to other needs as Council reviews specific projects.
- 14. In April, 2016 a General Obligation Bond referendum was approved (\$25,360,000) for continuation of the previous street maintenance program with additional street locations. This was funded with a temporary property tax.
- 15. In April, 2019 a General Obligation Bond referendum was approved (\$72,000,000) for transportation projects. This is funded with a temporary property tax.
- 16. On April 6, 2021 a General Obligation Bond referendum was approved (\$27,000,000) for continuation of the previous (2016) street maintenance program with additional street locations and the addition of a preventative maintenance program. This is funded with a temporary property tax.
- 17. On October 10, 2023 a General Bond referendum was approved (\$50,000,000) for bridge maintenance projects. This is funded with a temporary property tax.

# **CAPITAL FUND - 50**

	FYE 23 ACTUAL		FYE 24 ADOPTED	E	FYE 24 ESTIMATED	PF	FYE 25 RELIMINARY	P	FYE 26 ROJECTED	P	FYE 27 ROJECTED	PF	FYE 28 ROJECTED
1 Beginning Fund Balance	\$ 67,372,713	\$	25,614,314	\$	86,069,956	\$	26,006,915	\$	38,208,770	\$	31,303,467	\$	30,107,602
2 3 Revenues: 4 Sales Tax 5 Interest/Investment Income 6 GO Bond Interest Income 7 Donations/Other	\$ 16,887,357 495,455 1,131,172 66,176	\$	17,169,150 400,000 300,000 -	\$	17,169,150 400,000 300,000	\$	17,512,533 400,000 300,000	\$	17,862,784 400,000 300,000	\$	18,220,039 400,000 300,000	\$	18,584,440 400,000 300,000
8 9 Subtotal	\$ 18,580,160	\$	17,869,150	\$	17,869,150	\$	18,212,533	\$	18,562,784	\$	18,920,039	\$	19,284,440
10 I/F Transf - CDBG Fund 11 I/F Transf - Special Grants Fund 12 I/F Transf - General Fund 13 I/F Transf - Water Fund 14 I/F Transf - Sewer Maint. Fund	- 859,102 164,901 - -		- 1,391,635		- - 1,391,635 -		-				-		-
<ul> <li>15 I/F Transf - Sanitation Fund</li> <li>16 I/F Transf - Transit &amp; Parking Fund</li> <li>17 Bond Proceeds</li> </ul>	- 180,000 39,500,000		-		- - 16,000,000		26,000,000		-		-		-
18 19 Total Revenue	\$ 59,284,163	\$	19,260,785	\$	35,260,785	\$	44,212,533	\$	18,562,784	\$	18,920,039	\$	19,284,440
20 21 Expenditures:	 												
<ol> <li>Salary and Benefits</li> <li>Services and Maintenance</li> <li>Capital Outlay (Transfer)</li> <li>Street Maintenance</li> <li>Capital Projects (See Detail)</li> <li>Maintenance of Facilities</li> </ol>	\$ 1,410,498 2,211 4,097,763 3,075,933 7,791,760 265,437	\$	1,311,545 16,877 4,635,671 2,302,877 6,940,585 819,086	\$	1,418,610 16,877 11,948,898 3,282,412 33,882,574 984,308	\$	1,295,180 23,552 4,255,378 2,852,877 6,599,520 2,100,877	\$	1,359,939 23,788 4,822,952 3,320,357 4,640,033	\$	1,427,936 24,025 4,919,411 2,302,877 4,005,000	\$	1,499,333 24,266 5,017,799 2,302,877 3,595,000
<ol> <li>Paygo (Bond Projects )</li> <li>New Bond Projects - 15 - 2012 Vote</li> <li>New Bond Projects - 18 - ERP</li> <li>New Bond Projects - 19A - 2016 Vote</li> <li>New Bond Projects - 19B - 2019 Vote</li> <li>New Bond Projects - 20A - 2008 Vote</li> </ol>	973,714 223,893 4,764,771 3,120,007 4,771,074		-		- 737,659 - 11,275,622 1,413,710		_,		-		-		-
34         New Bond Projects - 21 - 2021 Vote           35         New Bond Projects - 23A - 2019 Vote           36         New Bond Projects - 23B - 2021 Vote           37         New Bond Projects - 24A - 2023 Vote           38         Bond Issue Cost	3,202,008		5,009,718 7,184,742 257,467		6,064,481 20,066,089 3,523,400		2,210,192 6,695,159 3,286,662 2,465,016		10,679,657		7,167,017		- 4,396,865 -
<ul><li>39 Debt Service</li><li>40 Audit Accruals/Adj/Encumbrances</li></ul>	(78,682)		-		71,693 -		-		-		-		-
Subtotal     Subtotal     I/F Transf - GF (Storm Water Drainage Labor)     I/F Transf - Special Grant Fund	\$ 34,512,901 81,034 5,701,588	\$	28,478,568 85,085	\$	94,686,333 85,085	\$	31,784,413 89,340	\$	24,846,725 93,807	\$	19,846,266 98,497	\$	16,836,139 103,422
45 I/F Transf - PSST Fund	-		-		476,511		70,739		466,055		109,641		-
<ol> <li>I/F Transf - Westwood - Golf</li> <li>I/F Transf - Transit &amp; Parking Fund</li> </ol>	- 291,397 0		75,897		75,897		66,186		61,500		61,500		61,500
49 50 Total Expenditures	\$ 40,586,920	\$	28,639,550	\$	95,323,826	\$	32,010,678	\$	25,468,087	\$	20,115,904	\$	17,001,061
51 52 Net Difference	\$ 18,697,243	\$	(9,378,765)	\$	(60,063,041)	\$	12,201,855	\$	(6,905,303)	\$	(1,195,865)	\$	2,283,379
53 54 Ending Fund Balance 55	\$ 86,069,956	\$	16,235,549	\$	26,006,915	\$	38,208,770	\$	31,303,467	\$	30,107,602	\$	32,390,981
56 Reserves:											911,002		929,222
57 General Contingency 58 Reserve for Bond Proceeds - 15 - 2012 Vote 59 Reserve for Bond Proceeds - 12 - 500	1,182,115 -		858,458		1,201,841 -		875,627		893,139 -		911,002		929,222
<ul><li>59 Reserve for Bond Proceeds - 18 - ERP</li><li>60 Reserve for Bond Proceeds - 19A - 2016 Vote</li></ul>	-		-		-		-		-		-		-
61 Reserve for Bond Proceeds - 19B - 2019 Vote 62 Reserve for Bond Proceeds - 20A - 2008 Vote	11,275,622 1,413,710		-		-		-		-		-		-
63 Reserve for Bond Proceeds - 21 - 2021 Vote	10,625,706		-		2,210,192		-		-		-		-
<ul> <li>Reserve for Bond Proceeds - 23A - 2019 Vote</li> <li>Reserve for Bond Proceeds - 23B - 2021 Vote</li> <li>Reserve for Bond Proceeds - 24A - 2023 Vote</li> <li>Reserve for Bond Proceeds - 24A - 2023 Vote</li> <li>Reserve for Encumbrances</li> </ul>	26,463,281 13,728,400 - 13,682,824		5,276,616 13,242,533		6,397,192 10,205,000 16,000,000		25,702,033 6,918,338 13,534,984 26,000,000		15,022,376 6,918,338 13,534,984 26,000,000		7,855,359 6,918,338 13,534,984 26,000,000		3,458,494 6,918,338 13,534,984 26,000,000
68 Available for New Projects	7,698,298		- (3,142,058)		(10,007,310)		(34,822,212)		- (31,065,370)		- (25,112,081)		- (18,450,057)
69 70 Total Reserves	\$ 86,069,956	\$ ===	16,235,549	\$	26,006,915	\$ 	38,208,770	\$ ===	31,303,467	\$ ===	30,107,602	\$ ====	32,390,981

Acct N	lo Projec	t Project Name	FYE 2024 Revised Budget	FYE 2025 Preliminary	FYE 2026	FYE 2027	FYE 2028	FYE 2029	BEYOND 5 YEARS
50930194		Approximately 27% by Formula) Capital Outlay (27% of Capital Sales Tax) OUTLAY	4,635,671 \$ 4,635,671	4,255,378 \$ 4,255,378 \$	4,822,952 4,822,952 \$	4,919,411 <b>4,919,411   \$</b>	5,017,799 5,017,799 \$	5,118,155 <b>5,118,155</b>	-
II. STREET N		ANCE (Approximately 20% by Formula)							
50593369 50593369	SC0725	Alley Repair Program FY 22 Alley Repair Program FY 24	9,535 200,000	-	-	-	-	-	-
50593369		Alley Repair Program FY 25		200,000	200,000	200,000	200,000	200,000	-
50595511	SC0748	Asphalt Pavt Maint 24th Ave. NE:Tecumseh Rd to Rock Creek	314,543			-	-		-
50595511 50595511		48th Ave NE: Robinson St. to Rock Creek 144th Ave NE: Franklin Rd to North End	375,588 131,246		-	-	-	-	-
50595511		60th Ave SE: Alameda St to Lindsey St	258,500	-	-	-	-	-	-
50595511 50595511		E Franklin Rd: 156th Ave NE to 144th Ave NE 60th Ave SE: Post Oak Rd to Etowah Rd	273,637 116,363	-	-	-	-	-	-
50595511	SC0754	Infrastructure Data Collection/Testing FYE 24	32,500		-		-	-	-
50595511 50595511		36th Ave SE: Lindsey-Alameda Cinnamon Run: Allsprice Run-Nutmeg		258,838 202,591	-		-	-	-
50595511	SC-	144th Ave NE: Indian Hills-Bethel		255,487	-	-	-	-	-
50595511 50595511		84th Ave SE: HWY 9 Citywide Asphalt		324,736 303,225	- 1,502,377	- 1,502,377	- 1,502,377	- 1,502,377	-
50595511	SC-	Infrastructure Data Collection/Testing FYE 25 Asphalt Paver Patch	-	32,500	-	-	-	-	-
50596692	SC0648	East Interstate Dr: Main to Robinson	101,508	-	-	-	-	-	-
50597718	SC0671	Concrete Pavement Maintenance Lindsey St: 12th SE to Creekside	95,000		_				
50597718	SC0672	Rock Creek: Flood to Stubbeman	105,000		-	-		-	
50597718 50597718		Larsh's Addition Universal Heights	40,000 40,000		-		1	-	1
50597718 50597718		Sherwood Forest Reeds Addition (College Ave-Brooks to Cruce St)	20,500 77,825	-	-	-		-	-
50597718	SC0755	Savannah Addition: Halray Dr	87,221		-	-		-	
50597718 50597718		Lakeview Terrace Addition: Stanton Dr Floyd Addition: Hoover St	46,485 61,452		-	-		-	
50597718 50597718	SC0758	Casterock Addition: Castlerock Rd Castlerock Addition #4: Brownwood Ln	30,105 38,344		-	-	-	-	-
50597718	SC0760	Castlerock Addition #5: Bridge Port Ln	24,393		-	-		-	
50597718 50597718		Misc. Citywide Concrete Repair Locations Infrastructure Data Collection/Testing	75,000 12,500		-	-		-	
50597718 50597718		Reed Avenue Improvements Park Drive: West Main-Symmes	25,000	550,000 70,000	1,017,480	-			
50597718	SC-	Wildwood Green Addition	-	50,000	-	-	-	-	-
50597718 50597718		Parkway Drive: Interstate Dr-26th Boardwalk:Interstate Dr-median		75,000 20,000	-	-		-	
50597718 50597718		Misc. Citywide Concrete Repair Locations FY 25 Infrastructure Data Collection/Testing FY 25		148,000 12,500	375,500	375,500	375,500	375,500	-
			40.400	12,000					
50590051 50590051	SC0654	Concrete Valley Gutter Project FYE 2018 Concrete Valley Gutter Project FYE 2019	12,138 51,008	-	-	-	-	-	-
50590051 50596686		Concrete Valley Gutter Program Crack Seal Program FY 22	150,000 143,299	-	-	-	-	-	-
50596686		Crack Seal FY 24 Rural Roads Improvements	225,000	350,000	225,000	225,000	225,000	225,000	-
50596696	SC0696	36th Ave NE	108,719		-	-	-	-	
		Subtotal Street Maintenance Projects	\$ 3,282,409						
			\$ 5,202,405	\$ 2,852,877 \$	3,320,357 \$	2,302,877 \$	2,302,877 \$	2,302,877	, <u>-</u>
		CHNOLOGY INFRASTRUCTURE (Approxima			3,320,357 \$	2,302,877 \$	2,302,877 \$	2,302,877	<u> </u>
111. INFORMA 50- 50-	TBD TBD			\$ 2,652,677 \$ 600,000 275,000	3,320,357	2,302,877 \$	2,302,877 \$	2,302,877 3	<u> </u>
50- 50-	TBD TBD	CHNOLOGY INFRASTRUCTURE (Approxima Enterprise Hardware Infrastructure	tely 5% by Formula)	600,000	3,320,357 \$ - - - \$	- \$	2,302,877 \$ - - - - \$		-
50- 50-	TBD TBD	CHNOLOGY INFRASTRUCTURE (Approxima Enterprise Hardware Infrastructure Enterprise Software Infrastructure	tely 5% by Formula)	600,000 275,000	-	-	-	-	-
50- 50- **SUBTO		CHNOLOGY INFRASTRUCTURE (Approxima Enterprise Hardware Infrastructure Enterprise Software Infrastructure NANCE OF EXISTING FACILITIES	tely 5% by Formula) - s - by Formula)	600,000 275,000 \$ 875,000 \$	-	-	-	-	-
50- 50- **SUBTC IV. MAINTEN 50196677 50196677	TBD TBD TAL MAINTE MANCE OI EF0012 EF0017	CHNOLOGY INFRASTRUCTURE (Approxima Enterprise Hardware Infrastructure Enterprise Software Infrastructure INANCE OF EXISTING FACILITIES EXISTING FACILITIES (Approximately 7% E Park Parking Lots & Sidewaiks Maintenance Sports Field Relighting	tely 5% by Formula) \$ - by Formula) 54,001 14,623	600,000 275,000 \$ 875,000 \$ 65,000 30,000	-	-	-	-	-
50- 50- **SUBTO IV. MAINTEN 50196677	TBD TBD TAL MAINTE MANCE OI EF0012 EF0017 EF0062	CHNOLOGY INFRASTRUCTURE (Approxima Enterprise Hardware Infrastructure Enterprise Software Infrastructure NANCE OF EXISTING FACILITIES EXISTING FACILITIES (Approximately 7% to Park Parking Lots & Sidewalks Maintenance Sports Field Relighting Playground component replacement	tely 5% by Formula) - \$ - by Formula) 54,001	600,000 275,000 \$ 875,000 \$ 65,000 30,000 30,000	-	-	-	-	-
50- 50- **SUBTC 1V. MAINTEN 50196677 50196677 50196677 50196677	TBD TBD TAL MAINTE VANCE OI EF0012 EF0017 EF0062 EF0124 EF0169	CHNOLOGY INFRASTRUCTURE (Approxima Enterprise Hardware Infrastructure Enterprise Software Infrastructure INANCE OF EXISTING FACILITIES EXISTING FACILITIES (Approximately 7% to Park Parking Lots & Sidewalks Maintenance Sports Field Relighting Playground component replacement Park Sign & Fence Maintenance Parking Municipal Complex	tely 5% by Formula) \$ - y Formula) 54,001 14,623 34,240 25,000 50,000	600,000 275,000 \$ 875,000 \$ 65,000 30,000	-	-	-	-	-
50- 50- **SUBTC V. MAINTEN 50196677 50196677 50196677 50196677 50196677	TBD TBD TAL MAINTE ANNCE OI F EF0012 EF0012 EF0012 EF0124 EF0169 EF0173 EF0173 EF0180	CHNOLOGY INFRASTRUCTURE (Approxima Enterprise Hardware Infrastructure Enterprise Software Infrastructure INANCE OF EXISTING FACILITIES  EXISTING FACILITIES (Approximately 7% E Park Parking Lots & Sidewalks Maintenance Sports Field Relighting Playground component replacement Park Sign & Fence Maintenance Painting Municipal Complex Recreation Center Interior Renovations Fire Administration Remodel	tely 5% by Formula) \$	600,000 275,000 \$ 875,000 \$ 65,000 30,000 30,000 25,000 - -	-	-	-	-	-
50- 50- **SUBTC IV. MAINTEN 50196677 50196677 50196677 50196677 50196677 50196677 50196677	TBD TBD TAL MAINTE ANNCE OI EF0012 EF0012 EF0012 EF0012 EF0012 EF0012 EF0173 EF0180 EF0187	CHNOLOGY INFRASTRUCTURE (Approxima Enterprise Hardware Infrastructure Enterprise Software Infrastructure Interprise Software Infrastructure EXECTION FACILITIES EXISTING FACILITIES EXISTING FACILITIES (Approximately 7% to Park Parking Lots & Sidewalks Maintenance Sports Field Relighting Playground component replacement Park Sign & Fence Maintenance Painting Municipal Complex Recreation Centrel Interior Renovations Fire Administration Remodel Park Electrical Services Maintenance	tely 5% by Formula) - \$ - by Formula) 54,001 14,623 34,240 25,000 50,000 25,000 1,548 5,000	600,000 275,000 \$ 875,000 \$ 65,000 30,000 30,000	-	-	-	-	-
50- 50- **SUBTC 50196677 50196677 50196677 50196677 50196677 50196677 50196677 50196677 50196677 50196677	TBD TBD TAL MAINTE ANNCE OI FEF012 EF0017 EF0124 EF0124 EF0180 EF0183 EF0183 EF0193 EF0197	CHNOLOGY INFRASTRUCTURE (Approxima Enterprise Hardware Infrastructure Enterprise Software Infrastructure Interprise Software Infrastructure INANCE OF EXISTING FACILITIES EXISTING FACILITIES (Approximately 7% E Park Parking Lots & Sidewalks Maintenance Sports Field Relighting Playground component replacement Park Sign & Fence Maintenance Parinting Municipal Complex Recreation Center Interior Renovations Fire Administration Remodel Park Electrical Services Maintenance Sooner Theater Sign and Marquee Repairs Park Shelter, Restroom & Structure Maintenance	tely 5% by Formula) - \$ - by Formula) 54,001 14,623 34,240 55,000 50,000 50,000 1,548 5,000 5,0	600,000 275,000 \$ 875,000 \$ 65,000 30,000 30,000 25,000 - -	-	-	-	-	-
50- 50- **SUBTC No 196677 50196677 50196677 50196677 50196677 50196677 50196677 50196677 50196677 50196677 50196677	TBD TAL MAINTE VANCE OI 7 EF0012 7 EF0012 7 EF0062 7 EF0124 7 EF0169 7 EF0173 7 EF0180 7 EF0193 7 EF0193 7 EF0193 7 EF01925 7 EF0225 7 EF0226	CHNOLOGY INFRASTRUCTURE (Approximal Enterprise Hardware Infrastructure Enterprise Software Infrastructure Interprise Software Infrastructure Enterprise Software Infrastructure EXENTING FACILITIES  EXISTING FACILITIES (Approximately 7% E Park Parking Lots & Sidewalks Maintenance Sports Field Relighting Playground component replacement Park Sign & Fence Maintenance Painting Municipal Complex Recreation Center Interior Renovations Fire Administration Remodel Park Electrical Services Maintenance Soner Theater Sign and Marquee Repairs Park Shelftreestroom & Structure Maintenance Building C Restroom renovation Fire Station 4 - Rehabilitation	tely 5% by Formula) - - - - - - - - - - - - -	600,000 275,000 \$ 875,000 \$ 65,000 30,000 30,000 25,000 - - - 10,000 -	-	-	-	-	-
50- 50- **SUBTC NO MAINTEN 50196677 50196677 50196677 50196677 50196677 50196677 50196677 50196677 50196677 50196677 50196677	TBD           TAL         ANINT           VANCE OI         EF0012           EF0017         EF0169           EF0173         EF0187           EF0187         EF0187           EF0193         EF0193           EF01225         EF0225           EF0226         EF0226	CHNOLOGY INFRASTRUCTURE (Approxima Enterprise Hardware Infrastructure Enterprise Software Infrastructure NANCE OF EXISTING FACILITIES  EXISTING FACILITIES (Approximately 7% E Park Parking Lots & Sidewalks Maintenance Sports Field Relighting Playground compenent replacement Park Sign & Greponent replacement Park Electrical Services Maintenance Sooner Theater Sign and Marquee Repairs Park Shelter, Restroom & Structure Maintenance Building C Restroom repovation	tely 5% by Formula) - \$ - by Formula) 54,001 14,623 34,240 25,000 25,000 1,548 5,000 0,000 1,548 5,000 5,00	600,000 275,000 \$ 875,000 \$ 65,000 30,000 30,000 25,000 - - - 10,000 -	-	-	-	-	-
50- 50- **SUBTC 50196677 50196677 50196677 50196677 50196677 50196677 50196677 50196677 50196677 50196677 50196677 50196677 50196677 50196677 50196677	TBD           TED           TED           DTAL MAINTE           VANCE OI           · EF0012           · EF0017           · EF018           · EF018           · EF0193           · EF0193           · EF0192           · EF0193           · EF0193           · EF0227           · EF0227           · EF0227           · EF0227           · EF0229           · EF0229           · EF0229           · EF0229	CHNOLOGY INFRASTRUCTURE (Approximal Enterprise Hardware Infrastructure Enterprise Software Infrastructure Enterprise Software Infrastructure Enterprise Software Infrastructure ENANCE OF EXISTING FACILITIES  EXISTING FACILITIES (Approximately 7% t Park Parking Lots & Sidewalks Maintenance Sports Field Relighting Playground component replacement Park Sign & Fence Maintenance Painting Municipal Complex Recreation Centre Interior Renovations Fire Administration Remodel Park Electral Services Maintenance Sooner Theater Sign and Marquee Repairs Park Shelfrad Services Maintenance Building C Restroom renovation Fire Station Verthead Doors Fire Station Verthead Doors Fire Station Stepairs	tely 5% by Formula) - - - - - - - - - - - - -	600,000 275,000 \$ 875,000 \$ 65,000 30,000 30,000 25,000 - - - 10,000 -	-	-	-	-	-
50- 50- **SUBTC No 196677 5019677 501977 501977 501977 501977 5019777 5019777 5019777 501977	TBD           TBJ           TBJ           DTAL MAINTE           VANCE OI           · <tr< td=""><td>CHNOLOGY INFRASTRUCTURE (Approximal Enterprise Hardware Infrastructure Enterprise Software Infrastructure Interprise Software Infrastructure Enterprise Software Infrastructure ENTERPRISE INFORMATION INFORMATION INFORMATION EXISTING FACILITIES EXISTING FACILITIES (Approximately 7% E Park Parking Lots &amp; Sidewalks Maintenance Sports Field Relighting Playcound component replacement Park Sign &amp; Fence Maintenance Painting Municipal Complex Recreation Centre Interior Renovations Fire Administration Remodel Park Electrical Services Maintenance Building C Restroom renovation Fire Station 4 - Rehabilitation Room in Police Building B Fire Station 9 Repairs Station 7 Apparatus Bay Heaters Fire Taining Center Remodel</td><td>tely 5% by Formula) - \$ - by Formula) 54,001 14,623 34,240 25,000 50,000 25,000 1,548 5,000 1,548 5,000 1,546 5,000 5,0</td><td>600,000 275,000 \$ 875,000 \$ 65,000 30,000 30,000 25,000 - - - 10,000 -</td><td>-</td><td>-</td><td>-</td><td>-</td><td>-</td></tr<>	CHNOLOGY INFRASTRUCTURE (Approximal Enterprise Hardware Infrastructure Enterprise Software Infrastructure Interprise Software Infrastructure Enterprise Software Infrastructure ENTERPRISE INFORMATION INFORMATION INFORMATION EXISTING FACILITIES EXISTING FACILITIES (Approximately 7% E Park Parking Lots & Sidewalks Maintenance Sports Field Relighting Playcound component replacement Park Sign & Fence Maintenance Painting Municipal Complex Recreation Centre Interior Renovations Fire Administration Remodel Park Electrical Services Maintenance Building C Restroom renovation Fire Station 4 - Rehabilitation Room in Police Building B Fire Station 9 Repairs Station 7 Apparatus Bay Heaters Fire Taining Center Remodel	tely 5% by Formula) - \$ - by Formula) 54,001 14,623 34,240 25,000 50,000 25,000 1,548 5,000 1,548 5,000 1,546 5,000 5,0	600,000 275,000 \$ 875,000 \$ 65,000 30,000 30,000 25,000 - - - 10,000 -	-	-	-	-	-
50- 50- **SUBTC S0196677 5019677 5019677	TBD           TBD           TBD           DTAL MAINTE           VANCE OI           EF0012           EF0017           EF00187           EF0187           EF0197           EF0226           EF0227           EF0228           EF0229           EF0229           EF0231           EF0232           EF0233           EF0234           EF0235           EF0236           EF0237           EF0238           EF0237           EF0238           EF0237           EF0238           EF0238           EF0238           EF0238           EF0238           EF0288	CHNOLOGY INFRASTRUCTURE (Approximal Enterprise Hardware Infrastructure Enterprise Software Infrastructure NANCE OF EXISTING FACILITIES  EXISTING FACILITIES (Approximately 7% t Park Parking Lots & Sidewalks Maintenance Sports Field Relighting Playground component replacement Park Sign & Fence Maintenance Recreation Center Interior Renovations Fire Administration Remodel Park Electrical Services Maintenance Somer Theater Sign and Marquee Repairs Park Shelter, Restroom & Structure Maintenance Building C Restroom renovation Fire Station 0 Repairs Station 7 Apparatus Bay Heaters Fire Training Center Remodel Fire Station 2 Drop Celing	tely 5% by Formula) * - - - - - - - - - - - - - -	600,000 275,000 \$ 875,000 \$ 65,000 30,000 30,000 25,000 - - - 10,000 -	-	-	-	-	-
50- 50- **SUBTC 50196677 50196677 50196677 50196677 50196677 50196677 50196677 50196677 50196677 50196677 50196677 50196677 50196677 50196677 50196677 5009677 500	TBD           TED           TED           DTAL MAINTE           VANCE OI           EF0012           EF0012           EF0173           EF0187           EF0187           EF0193           EF0193           EF0187           EF0225           EF0227           EF02231           EF0233           EF0233           EF0234           EF0234           EF0234           EF0234	CHNOLOGY INFRASTRUCTURE (Approximal Enterprise Hardware Infrastructure Enterprise Software Infrastructure NANCE OF EXISTING FACILITIES  EXISTING FACILITIES (Approximately 7% t Park Parking Lots & Sidewalks Maintenance Sports Field Relighting Playground component replacement Park Sign & Fence Maintenance Painting Municipal Complex Recreation Center Interior Renovations Fire Administration Remodel Park Electrical Services Maintenance Sooner Theater Sign and Marquee Repairs Park Sheftical Services Maintenance Building C Restroom renovation Fire Station 4 - Rehabilitation Room in Police Building B Fire Station 7 Apparatus Bay Heaters Fire Taining Center Remodel Fire Station 2 Drop Celing Fire Station 5 Flooring	tely 5% by Formula) - - - - - - - - - - - - -	600,000 275,000 \$ \$ 875,000 \$ 65,000 30,000 25,000 - - - - - - - - - - - - -	-	-	-	-	-
50- 50- **SUBTC N. MAINTEN 50196677 5019677 501977 501977 501977 501977 501977 5019777 5019777 501977	TBD           TBD           TBD           TBD           DTAL MAINTE           JANCE OI           -   -   -	CHNOLOGY INFRASTRUCTURE (Approximal Enterprise Hardware Infrastructure Enterprise Software Infrastructure Interprise Software Infrastructure Enterprise Software Infrastructure EXENTING FACILITIES  EXISTING FACILITIES (Approximately 7% E Park Parking Lots & Sidewaiks Maintenance Sports Field Relighting Playground component replacement Park Sign & Fence Maintenance Painting Municipal Complex Recreation Center Interior Renovations Fire Administration Remodel Park Electrical Services Maintenance Building C Restroom renovation Fire Station 4 - Rehabilitation Room in Police Building B Fire Station 9 Repairs Station 7 Apparatus Bay Heaters Fire Taminig Center Remodel Fire Station 4 Kitchen	tely 5% by Formula) - - - - - - - - - - - - -	600,000 275,000 \$ 875,000 \$ 65,000 30,000 30,000 25,000 - - - 10,000 -	-	-	-	-	-
50- 50- **SUBTC NAINTEN 50196677 50196677 50196677 50196677 50196677 50196677 50196677 50196677 50196677 50196677 5009677 5009677	TBD           TBD           TBD           TBD           TBD           STAL MAINTE           PE0012           EF00173           EF0169           EF0173           EF0187           EF0197           EF0226           EF0227           EF0228           EF0231           EF0231           EF0232           EF0233           EF0234           EF0235           EF0236           EF0237           EF0236           EF0237           EF0238           EF0239           EF0236           EF0237           EF0238           EF0237           EF0238           EF0239           EF0239           EF0236           EF0237           EF0238           EF0239           EF0239           EF0230           EF0231           EF0231           EF0232           EF0234           EF0235           EF0236           EF0237           EF0238	CHNOLOGY INFRASTRUCTURE (Approximal Enterprise Hardware Infrastructure Enterprise Software Infrastructure NANCE OF EXISTING FACILITIES  EXISTING FACILITIES (Approximately 7% t Park Parking Lots & Sidewalks Maintenance Sports Field Relighting Playground component replacement Park Sign & Fence Maintenance Painting Municipal Complex Recreation Center Interior Renovations Fire Administration Remodel Park Electrical Services Maintenance Soomer Theater Sign and Marquee Repairs Park Shelter, Restroom & Structure Maintenance Building C Restroom renovation Fire Station 9 Repairs Station 7 Apparatus Bay Heaters Fire Training Center Remodel Fire Station 7 Drop Celing Fire Station 5 Flooring 12th Ave Rec Center Improvements Westwood Aquatic Annual Maintenance City Facility Emergency Action Plan	tely 5% by Formula) *	600,000 275,000 \$ \$ 875,000 \$ 65,000 30,000 25,000 - - - - - - - - - - - - -	-	-	-	-	-
50- 50- **SUBTC S0196677 50196677 50196677 50196677 50196677 50196677 50196677 50196677 50196677 50196677 50196677 5009677 5009677 5	TBD           TBD           TBD           TBD           TBD           TBD           TBD           TBD           TBD           STAL MAINTE           F0012           F0017           F0062           F0169           F0183           F0197           F0226           F0227           F0228           F0231           F0231           F0232           F0233           F0234           F0225           F0226           F0237           F0238           F0238           F0238           F0239	CHNOLOGY INFRASTRUCTURE (Approximal Enterprise Hardware Infrastructure Enterprise Software Infrastructure NNACE OF EXISTING FACILITIES  EXISTING FACILITIES (Approximately 7% E Park Parking Lots & Sidewalks Maintenance Sports Field Relighting Park Sign & Fence Maintenance Park Sign & Fence Maintenance Park Sign & Fence Maintenance Comben treplacement Park Sign & Fence Maintenance Park Electrical Services Maintenance Soomer Theater Sign and Marquee Repairs Park Sheftrad Services Maintenance Building C Restroom renovation Fire Station 7 Apparatus Bay Heaters Fire Training Center Remodel Fire Station 7 Apparatus Bay Heaters Fire Training Center Remodel Fire Station 5 Flooring Tath Ave Rec Center Improvements Westwood Aquatic Annual Maintenance City Facility Emergency Action Plan Historical House Exterior Plant & Repairs HVAC Automation	tely 5% by Formula) - - - - - - - - - - - - -	600,000 275,000 \$ \$ 875,000 \$ 65,000 30,000 25,000 - - - - - - - - - - - - -	-	-	-	-	-
50- 50- **SUBTC N. MAINTEN 50196677 50196677 50196677 50196677 50196677 50196677 50196677 50196677 50196677 50196677 50196677 50196677 50196677 50196677 5009677 5009677	TBD           TBD           TBD           TBD           DTAL MAINTE           PE0012           FF0017           FF0144           FF0144           FF0144           FF0187           FF0197           FF0226           FF0227           FF0228           FF0233           FF0233           FF0234           FF0235           FF0236           FF0237           FF0238           FF0238           FF0239           FF0239           FF0239           FF0239           FF0239           FF0239           FF0239           FF0240           FF0240           FF0241	CHNOLOGY INFRASTRUCTURE (Approximal Enterprise Hardware Infrastructure Enterprise Software Infrastructure Interprise Software Infrastructure Enterprise Software Infrastructure Enterprise Software Infrastructure EXISTING FACILITIES EXISTING FACILITIES EXISTING FACILITIES (Approximately 7% E Park Parking Lots & Sidewalks Maintenance Sports Field Relighting Playround component replacement Park Sign & Fence Maintenance Parling Municipal Complex Recreation Center Interior Renovations Fire Administration Remodel Park Electrical Services Maintenance Building C Restroom renovation Fire Station 2 Repairs Station 7 Apparatus Bay Heaters Fire Tation Overhead Doors Fire Station 7 Apparatus Bay Heaters Fire Tation Center Improvements Westwood Aquatic Annual Maintenance City Facility Emergency Action Plan Historical House Exterior Paint & Repairs	tely 5% by Formula) - - - - - - - - - - - - -	600,000 275,000 \$ 875,000 30,000 30,000 25,000 - - - 10,000 - - 20,000 - - - - - - - - - - - - -	-	-	-	-	-
50- 50- **SUBTC V. MAINTEN 50196677 50196677 50196677 50196677 50196677 50196677 50196677 50196677 50196677 50196677 50196677 5009677 50096677 50096677 50096677 50096677 5009677	TBD           TBD           TBD           TBD           DTAL MAINTE           PE0012           FE00173           FE0047           FE0187           FF0180           FF0187           FF0226           FF0226           FF0226           FF0227           FF0228           FF0231           FF0232           FF0233           FF0234           FF0235           FF0236           FF0237           FF0238           FF0238           FF0238           FF0238           FF0238           FF0239           FF0239           FF0239           FF0239           FF0239           FF0239           FF0234           FF0235           FF0236           FF0237           FF0238           FF0239           FF0242           FF0242           FF0242	CHNOLOGY INFRASTRUCTURE (Approximal Enterprise Hardware Infrastructure Enterprise Software Infrastructure NANCE OF EXISTING FACILITIES  EXISTING FACILITIES (Approximately 7% t Park Parking Lots & Sidewalks Maintenance Sports Field Relighting Playground component replacement Park Sign & Fence Maintenance Painting Municipal Complex Recreation Center Interior Renovations Fire Administration Remodel Park Electrical Services Maintenance Soomer Theater Sign and Marquee Repairs Park Shetter, Restroom & Structure Maintenance Building C Restroom Renovation Fire Station 9 Repairs Station 7 Apparatus Bay Heaters Fire Station 9 Repairs Station 7 Apparatus Bay Heaters Fire Station 9 Torpo Cellig Fire Station 5 Flooring 12th Ave Rec Center Improvements Westwood Aquatic Annual Maintenance City Facility Emergency Action Plan Historical House Exterior Paint & Repairs HVAC Automation PD Patol Briefing Room Floor PD Training Facility Updates/HVAC Building Maintenance. Building Caterion Floor PD Training Facility Updates/HVAC Building Maintenance. Building Caterion Plan Historical House Exterior Paint & Repairs HVAC Automation PD Patol Briefing Room Floor PD Training Facility Updates/HVAC Building Maintenance. Building Caterion Plan Buildin	tely 5% by Formula) *	600,000 275,000 \$ 8 875,000 \$ 65,000 30,000 30,000 26,000 - - - 10,000 - - - - - - - - - - - - -	-	-	-	-	-
50- 50- **SUBTC N. MAINTEN 50196677 50196677 50196677 50196677 50196677 50196677 50196677 50196677 50196677 50196677 5009677 5009	TBD           TBD           TBD           TBD           TBD           TBD           TBD           TBD           STAL MAINTE           F0012           F00173           F0169           F0163           F0187           F0197           F0226           F0227           F0228           F02231           F0231           F0233           F0234           F0235           F0236           F0237           F0238           F0239           F0238           F0239           F0231           F0232           F0233           F0234           F0235           F0236           F0237           F0238           F0241           F0242           F1003           F1004	CHNOLOGY INFRASTRUCTURE (Approximal Enterprise Hardware Infrastructure Enterprise Software Infrastructure NANCE OF EXISTING FACILITIES  EXISTING FACILITIES (Approximately 7% E EXISTING FACILITIES (Approximately 7% E Park Parking Lots & Sidewalks Maintenance Sports Field Relighting Park Sign & Fence Maintenance Component replacement Park Sign & Fence Maintenance Component replacement Park Sign & Fence Maintenance Component replacement Park Sign & Fence Maintenance Soomer Theater Sign and Marquee Repairs Park Electrical Services Maintenance Soomer Theater Sign and Marquee Repairs Park Sheltrical Services Maintenance Building C Restroom renovation Fire Station 7 Apparatus Bay Heaters Fire Training Center Improvements Vestwood Aquatic Annual Maintenance City Facility Emergency Action Plan Historical House Exterior Paint & Repairs HVAC Automation PD Patrol Briefing Room Floor PD Training Facility Updates:/HVAC Building Maintenance - Rechains Building Maintenance - Mechanical/HVAC Bu	tely 5% by Formula) *	600,000 275,000 \$ \$ 875,000 \$ 65,000 30,000 30,000 20,000 - - 10,000 - - 20,000 - - - - - - - - - - - - -	-	-	-	-	-
50- 50- **SUBTC N. MAINTEN 50196677 50196677 50196677 50196677 50196677 50196677 50196677 50196677 50196677 50196677 50196677 50196677 50196677 5009677 5009677 50	TBD           TBD           TBD           TBD           TBD           STAL MAINTE           PE0012           FE0017           FE0062           FF0169           FF0187           FF0286           FF0286           FF0287           FF0287           FF0286           FF0287           FF0288           FF0288           FF0239           FF0238           FF0238           FF0238           FF0239           FF0241           FF0242           FF033           FF0240           FF0240           FF0031           FF1004           FF1004	CHNOLOGY INFRASTRUCTURE (Approximal Enterprise Hardware Infrastructure Enterprise Software Infrastructure Interprise Software Infrastructure Enterprise Software Infrastructure Enterprise Software Infrastructure EXISTING FACILITIES EXISTING FACILITIES (Approximately 7% E Park Parking Lots & Sidewalks Maintenance Sports Field Relighting Playround component replacement Park Sign & Fence Maintenance Parking Municipal Complex Recreation Center Interior Renovations Fire Administration Remodel Park Electrical Services Maintenance Building C Restroom renovation Fire Station 2 Arehabilitation Room in Police Building B Fire Station 0 Verhead Doors Fire Station 0 Arehabilitation Room in Police Building B Fire Station 7 Apparatus Bay Heaters Fire Taining Center Remodel Fire Station 7 Apparatus Bay Heaters Fire Taining Center Remodel Fire Station 5 Flooring 12th Ave Re Centrer Improvements Westwood Aquatic Annual Maintenance City Facility Emergency Action Plan Historical House Exterior Paini & Repairs HVAC Automation PD Patol Briefing Room Floor PD Training Facility Updates/HVAC Building Maintenance - Lighting Capital Plumbing Replacement	tely 5% by Formula) - - - - - - - - - - - - -	600,000 275,000 \$ \$ 875,000 \$ 65,000 30,000 25,000 - - - - - - - - - - - - -	-	-	-	-	-
50- 50- **SUBTC **SUBTC 50196677 50196677 50196677 50196677 50196677 50196677 50196677 50196677 50196677 50196677 50196677 50196677 50196677 50196677 50196677 505096677 505096677 505096677 505096677 505096677 505096677 505096677 505096677 505096677 505096677 505096677 505096677 505096677 505096677 505096677 505096677 505096677 505096677 50509564 50505540	TBD           TBD           TBD           TBD           TBD           TAL MAINTE           PE0012           FE0017           FF0062           FF0144           FF0147           FF0187           FF0197           FF0226           FF0227           FF0238           FF0231           FF0233           FF0233           FF0234           FF0235           FF0236           FF0237           FF0238           FF0239           FF0239           FF0241           FF0242           FF0242           FF0243           FF0242           FF0103           FF1004           FF1004           FF1004           FF104	CHNOLOGY INFRASTRUCTURE (Approximal Enterprise Hardware Infrastructure Enterprise Software Infrastructure Interprise Software Infrastructure Enterprise Software Infrastructure Enterprise Software Infrastructure EXISTING FACILITIES EXISTING FACILITIES (Approximately 7% E Park Parking Lots & Sidewalks Maintenance Sports Field Relighting Playground component replacement Park Sign & Fence Maintenance Parking Municipal Complex Recreation Center Interior Renovations Fire Administration Remodel Park Electrical Services Maintenance Building C Restroom renovation Fire Station 4 - Rehabilitation Room in Police Building B Fire Station Overhead Doors Fire Station 9 Repairs Station 7 Apparatus Bay Heaters Fire Training Center Remodel Fire Station 5 Flooring 12th Ave Rec Center Improvements Westwood Aquatic Annual Maintenance City Facility Emergency Action Plan Historical House Exterior Paint & Repairs HVAC Automation PD Patol Berling Room Floor PD Training Facility Updates/HVAC Building Maintenance - Mostnical/HVAC Building Maintenance - Lighting Capital Plumbing Replacement Library Backup Battery Library Teurilter Replacement	tely 5% by Formula) *	600,000 275,000 \$ \$ 875,000 \$ 65,000 30,000 30,000 25,000 - - 10,000 - - 20,000 - - - - - - - - - - - - -	-	-	-	-	-
50- 50- **SUBTC **SUBTC 50196677 50196677 50196677 50196677 50196677 50196677 50196677 50196677 50196677 50196677 50196677 50196677 50196677 50096677 50096677 50096677 50096677 50096677 50096677 50096677 50096677 50096677 50096677 50096677 50096677 50096677 50096677 50096677 50096542 50095542	TBD           TBD           TBD           TBD           TBD           TBD           TBD           TBD           TBD           STAL MAINTE           F0012           F00173           F0169           F01173           F01187           F01187           F01226           F0226           F0227           F0228           F0231           F0233           F0233           F0233           F0233           F0233           F0233           F0233           F0234           F0235           F0236           F0237           F0238           F0239           F10241           F0242           F1003           F1004           F1008           F1           F1           F1           F1           F1           F1           F1           F1           F1           F1 <tr td=""></tr>	CHNOLOGY INFRASTRUCTURE (Approximal Enterprise Software Infrastructure Enterprise Software Infrastructure Enterprise Software Infrastructure Enterprise Software Infrastructure Enterprise Software Infrastructure Park Parking Lots & Sidewalks Maintenance Sports Field Relighting Playground component replacement Park Sign & Fence Maintenance Parking Municipal Complex Recreation Center Interior Renovations Fire Administration Remodel Park Electrical Services Maintenance Building C Restroom renovation Fire Station 4 - Rehabilitation Room in Police Building B Fire Station 9 Repairs Station 7 Apparatus Bay Heaters Fire Taining Center Remodel Fire Station 9 Repairs Station 7 Apparatus Bay Heaters Fire Taining Center Remodel Fire Station 5 Flooring 12th Ave Re Center Improvements Westwood Aquatic Annual Maintenance City Facility Emergency Action Plan Historical House Exterior Paint & Repairs HVAC Automation PD Patol Berling Room Floor PD Training Faciity Updates/HVAC Building Maintenance - Mechanical/HVAC Building Maintenance - Mechanical/HVAC Building Maintenance - Mechanical/HVAC Building Maintenance - Lighting Capital Plumbing Replacement Library Envirue Replacement City Hail Floors Building Maintenance - Lighting Capital Plumbing Replacement Library Humbing Replacement City Hail Floors Westwood Golf and Tennis Shop	tely 5% by Formula) *	600,000 275,000 \$ \$ 875,000 \$ 65,000 30,000 25,000 25,000 - - - - - - - - - - - - -	-	-	-	-	-
50- 50- **SUBTC S0196677 50196677 50196677 50196677 50196677 50196677 50196677 50196677 50196677 50196677 50196677 50196677 50096540 5009554	TBD           TBJ           TBJ           STAL MAINTE           VANCE OI           C FF0012           FF0169           FF0169           FF0169           FF0187           FF0225           FF0226           FF0227           FF0228           FF0229           FF0229           FF0229           FF0230           FF0238           FF0239           FF0239           FF0239           FF0239           FF0239           FF0239           FF0239           FF0239           FF0239           FF0240           FF00240           FF0041           FF0240           FF0041           FF0240           FF0041           FF0404           F	CHNOLOGY INFRASTRUCTURE (Approximal Enterprise Bardware Infrastructure Enterprise Software Infrastructure Interprise Software Infrastructure <b>EXISTING FACILITIES</b> <b>EXISTING COMPLEX</b> <b>F</b> arbition Component replacement <b>E</b> Arbition Center Interior Renovation <b>F</b> are Station O Repairs <b>S</b> tation 7 Apparatus Bay Heaters <b>F</b> are Station 9 Repairs <b>S</b> tation 7 Apparatus Bay Heaters <b>F</b> are Station 7 Apparatus Bay Heaters <b>F</b> are Station 7 Cordeling <b>F</b> are Station 5 Flooring <b>T</b> arh Are Rec Dering <b>F</b> are Station 5 Flooring <b>T</b> arh Are Rec Dering <b>F</b> are Station 5 Flooring <b>T</b> arh Are Rec Dering <b>K</b> are <b>S</b> tation 5 Flooring <b>T</b> arh Are Rec Dering <b>R</b> Repairs <b>H</b> VAC Automation PD Tacility Emergency Action Plan <b>H</b> istorical House Exterior Paint & Repairs <b>H</b> VAC Automation PD Tacility Emergency Action Plan <b>H</b> Istorical House Exterior Paint & Repairs <b>H</b> VAC Automation PD Tacility Emergency Action Plan <b>H</b> Istorical House Exterior Paint & Repairs <b>H</b> VAC Automation PD Tacility Emergency Action Plan <b>H</b> Istorical House Exterior Paint & Repairs <b>H</b> VAC Automation PD Tacility Undiatenance - Mods <b>B</b> UIIdIng Maintenance - Roofs <b>B</b> UIIdIng Maintenance - Hochenical/HVAC <b>B</b> UIIdIng Maintenance - Lighting <b>C</b> aptal <b>H</b> Uming Replacement <b>L</b> Drary Furniture Replacem	tely 5% by Formula) 	600,000 275,000 \$ \$ 875,000 \$ 65,000 30,000 20,000 20,000 - - - - - - - - - - - - -	-	-	-	-	-
50- 50- **SUBTC **SUBTC 50196677 50196677 50196677 50196677 50196677 50196677 50196677 50196677 50196677 50196677 50196677 50196677 50196677 50196677 50196677 50196677 50595540 50595550 50595540 50595540 50595500 50595500 50595500 50595500	TBD           TBJ           TBJ           TBL           STAL MAINTE           PE0012           FE0017           FE0017           FE0187           FF0180           FF0187           FF0226           FF0226           FF0227           FF0228           FF0228           FF0231           FF0232           FF0233           FF0234           FF0235           FF0238           FF0238           FF0239           FF0231           FF0232           FF0234           FF0235           FF0236           FF0237           FF0238           FF0239           FF0241           FF0242           FF1008           FF1008           FF1008           FF1008           FF108           FF108           FF108           FF108           FF108           FF108           FF108           FF108           FF108           FF108 <td>CHNOLOGY INFRASTRUCTURE (Approximal Enterprise Software Infrastructure Enterprise Software Infrastructure Enterprise Software Infrastructure Enterprise Software Infrastructure Enterprise Software Infrastructure Park Parking Lots &amp; Sidewalks Maintenance Sports Field Relighting Playground component replacement Park Sign &amp; Fence Maintenance Parking Municipal Complex Recreation Center Interior Renovations Fire Administration Remodel Park Electrical Services Maintenance Building C Restroom renovation Fire Station 4 - Rehabilitation Room in Police Building B Fire Station 9 Repairs Station 7 Apparatus Bay Heaters Fire Taining Center Remodel Fire Station 9 Repairs Station 7 Apparatus Bay Heaters Fire Taining Center Remodel Fire Station 5 Flooring 12th Ave Re Center Improvements Westwood Aquatic Annual Maintenance City Facility Emergency Action Plan Historical House Exterior Paint &amp; Repairs HVAC Automation PD Patol Berling Room Floor PD Training Faciity Updates/HVAC Building Maintenance - Mechanical/HVAC Building Maintenance - Mechanical/HVAC Building Maintenance - Mechanical/HVAC Building Maintenance - Lighting Capital Plumbing Replacement Library Envirue Replacement City Hail Floors Building Maintenance - Lighting Capital Plumbing Replacement Library Humbing Replacement City Hail Floors Westwood Golf and Tennis Shop</td> <td>tely 5% by Formula) *</td> <td>600,000 275,000 \$ \$ 875,000 \$ 65,000 30,000 30,000 20,000 - - - 10,000 - - 20,000 - - - - - - - - - - - - -</td> <td>-</td> <td>-</td> <td>-</td> <td>-</td> <td></td>	CHNOLOGY INFRASTRUCTURE (Approximal Enterprise Software Infrastructure Enterprise Software Infrastructure Enterprise Software Infrastructure Enterprise Software Infrastructure Enterprise Software Infrastructure Park Parking Lots & Sidewalks Maintenance Sports Field Relighting Playground component replacement Park Sign & Fence Maintenance Parking Municipal Complex Recreation Center Interior Renovations Fire Administration Remodel Park Electrical Services Maintenance Building C Restroom renovation Fire Station 4 - Rehabilitation Room in Police Building B Fire Station 9 Repairs Station 7 Apparatus Bay Heaters Fire Taining Center Remodel Fire Station 9 Repairs Station 7 Apparatus Bay Heaters Fire Taining Center Remodel Fire Station 5 Flooring 12th Ave Re Center Improvements Westwood Aquatic Annual Maintenance City Facility Emergency Action Plan Historical House Exterior Paint & Repairs HVAC Automation PD Patol Berling Room Floor PD Training Faciity Updates/HVAC Building Maintenance - Mechanical/HVAC Building Maintenance - Mechanical/HVAC Building Maintenance - Mechanical/HVAC Building Maintenance - Lighting Capital Plumbing Replacement Library Envirue Replacement City Hail Floors Building Maintenance - Lighting Capital Plumbing Replacement Library Humbing Replacement City Hail Floors Westwood Golf and Tennis Shop	tely 5% by Formula) *	600,000 275,000 \$ \$ 875,000 \$ 65,000 30,000 30,000 20,000 - - - 10,000 - - 20,000 - - - - - - - - - - - - -	-	-	-	-	
50- 50- **SUBTC IV. MAINTEN 50196677 50196677 50196677 50196677 50196677 50196677 50196677 50196677 50196677 50196677 50196677 5009677 5009677 5009677 50095540 500 500 500 500 500 500 500	TBD           TBD           TBD           TBD           TBD           TBD           TBD           STAL MAINTE           PE0012           FE0017           FE0062           FF0183           FF0197           FF0226           FF0227           FF0228           FF0231           FF0231           FF0233           FF0234           FF0236           FF0237           FF0238           FF0238           FF0239           FF0230           FF0231           FF0232           FF0236           FF0237           FF0238           FF0239           FF0241           FF0241           FF0241           FF1008           FF1008           FF108           FF108 <tr< td=""><td>CHNOLOGY INFRASTRUCTURE (Approximal Enterprise Software Infrastructure Enterprise Software Infrastructure Enterprise Software Infrastructure Enterprise Software Infrastructure Enterprise Software Infrastructure Park Parking Lots &amp; Sidewalks Maintenance Sports Field Relighting Playground component replacement Park Sign &amp; Fence Maintenance Parking Municipal Complex Recreation Center Interior Renovations Fire Administration Remodel Park Electrical Services Maintenance Building C Restroom renovation Fire Station 4 - Rehabilitation Room in Police Building B Fire Station 9 Repairs Station 7 Apparatus Bay Heaters Fire Taining Center Remodel Fire Station 9 Repairs Station 7 Apparatus Bay Heaters Fire Taining Center Remodel Fire Station 5 Flooring 12th Ave Re Center Improvements Westwood Aquatic Annual Maintenance City Facility Emergency Action Plan Historical House Exterior Paint &amp; Repairs HVAC Automation PD Patol Berling Room Floor PD Training Facity Updates/HVAC Building Maintenance - Mechanical/HVAC Building Maintenance - Mechanical/HVAC Building Maintenance - Mechanical/HVAC Building Maintenance - Mechanical/HVAC Building Maintenance - Mochanical/HVAC Building Maintenance - Mechanical/HVAC Building Maintenance - Mochanical/HVAC Building Maintenance -</td><td>tely 5% by Formula)           \$</td><td>600,000 275,000 \$ \$ 875,000 \$ 65,000 30,000 30,000 20,000 - - - - - - - - - - - - -</td><td>- \$</td><td></td><td>- \$</td><td>- - - - - - - - - - - - - - - - - - -</td><td></td></tr<>	CHNOLOGY INFRASTRUCTURE (Approximal Enterprise Software Infrastructure Enterprise Software Infrastructure Enterprise Software Infrastructure Enterprise Software Infrastructure Enterprise Software Infrastructure Park Parking Lots & Sidewalks Maintenance Sports Field Relighting Playground component replacement Park Sign & Fence Maintenance Parking Municipal Complex Recreation Center Interior Renovations Fire Administration Remodel Park Electrical Services Maintenance Building C Restroom renovation Fire Station 4 - Rehabilitation Room in Police Building B Fire Station 9 Repairs Station 7 Apparatus Bay Heaters Fire Taining Center Remodel Fire Station 9 Repairs Station 7 Apparatus Bay Heaters Fire Taining Center Remodel Fire Station 5 Flooring 12th Ave Re Center Improvements Westwood Aquatic Annual Maintenance City Facility Emergency Action Plan Historical House Exterior Paint & Repairs HVAC Automation PD Patol Berling Room Floor PD Training Facity Updates/HVAC Building Maintenance - Mechanical/HVAC Building Maintenance - Mechanical/HVAC Building Maintenance - Mechanical/HVAC Building Maintenance - Mechanical/HVAC Building Maintenance - Mochanical/HVAC Building Maintenance - Mechanical/HVAC Building Maintenance - Mochanical/HVAC Building Maintenance -	tely 5% by Formula)           \$	600,000 275,000 \$ \$ 875,000 \$ 65,000 30,000 30,000 20,000 - - - - - - - - - - - - -	- \$		- \$	- - - - - - - - - - - - - - - - - - -	
50- 50- **SUBTC V. MAINTEN 50196677 50196677 50196677 50196677 50196677 50196677 50196677 50196677 50196677 50196677 50196677 50196677 50196677 50196677 50096677 50096677 50096677 50096677 50096677 50096677 50096677 50096677 50096677 50096677 50096677 50096677 50096677 50096677 50096540 50095540 50595	TBD           TBD           TBD           TBD           TBD           STAL MAINTE           PE0012           C FF0012           FF0169           C FF0173           FF0169           C FF0187           FF0286           C FF0197           FF0287           FF0287           FF0287           FF0287           FF0287           FF0287           FF0288           C FF0238           FF0238           C FF0238           C FF0238           C FF0239           C FF0230           C FF0231           C FF0231           C FF0231           C FF0230           C FF0231           C FF0240           C FF030           C FF1041           C FF0240           C FF1041	CHNOLOGY INFRASTRUCTURE (Approximal Enterprise Bardware Infrastructure Enterprise Software Infrastructure Enterprise Software Infrastructure Enterprise Software Infrastructure Enterprise Software Infrastructure EXENTING FACILITIES EXISTING FACILITIES (Approximately 7% E Park Parking Lots & Sidewalks Maintenance Sports Field Relighting Playcound component replacement Park Sign & Fence Maintenance Painting Municipal Complex Recreation Centrel Interior Renovations Fire Administration Remodel Park Electrical Services Maintenance Building C Restroom renovation Fire Station Centre Interior Renovations Fire Station O Arepairs Station 7 Apparatus Bay Heaters Fire Station 9 Repairs Station 7 Apparatus Bay Heaters Fire Station 2 Drop Celing Fire Station 5 Flooring 12th Ave Rec Centrel Improvements Westwood Aquatic Annual Maintenance City Facility Emergency Action Plan Historical House Exterior Paint & Repairs HVAC Automation PD Patol Briefing Room Floor PD Training Facity Updates/HVAC Building Maintenance - Mechanical/HVAC Building Maintenance - Hechanical/HVAC Building Maintenance - Lighting Capital Plumiter Replacement Library Enviruer Replacement City Hall Floors Westwood Od and Tennis Shop Facility Maintenance Encorgency Repairs Mod Remediation and Reconstruction INANCE OF EXISTING FACILITES ROJECTS PAY-AS-YOU-GO Transproxement Autore Systems with STATE AND FEDE	tely 5% by Formula) \$	600,000 275,000 \$ \$ 875,000 \$ 65,000 30,000 30,000 20,000 - - - - - - - - - - - - -	- \$		- \$	- - - - - - - - - - - - - - - - - - -	
50- 50- 50- **SUBTC V. MAINTEN 50196677 5059654 5059554 5059554 5059554 50- 50- 50- 50- 50- 50- 50- 50-	TBD           TBD           TBD           TBD           TBD           TAL MAINTE           PE0012           *           FF0014           *           FF0144           *           FF0147           *	CHNOLOGY INFRASTRUCTURE (Approximal Enterprise Hardware Infrastructure Enterprise Software Infrastructure Enterprise Software Infrastructure Enterprise Software Infrastructure Enterprise Software Infrastructure Enterprise Software Infrastructure Park Def Acillite S (Approximately 7% E Park Parking Lots & Sidewalks Maintenance Sports Field Relighting Playround component replacement Park Sign & Fence Maintenance Parking Municipal Complex Recreation Center Interior Renovations Fire Administration Remodel Park Electrical Services Maintenance Building C Restroom renovation Fire Station 2 A: Rehabilitation Room in Police Building B Fire Station 0 Verhead Doors Fire Station 0 Verhead Doors Fire Station 0 Verhead Doors Fire Station 7 Apparatus Bay Heaters Fire Taining Center Remodel Fire Station 7 Apparatus Bay Heaters Fire Taining Center Remodel Fire Station 5 Flooring 12th Ave Re Center Improvements Westwood Aquatic Annual Maintenance City Facility Emergency Action Plan Historical House Exterior Pain Repairs HVAC Automation PD Patol Briefing Room Floor PD Training Facility Updates/HVAC Building Maintenance - Lighting Capital Pluming Replacement Library Euriture Replacement City Hali Floors Westwood Colf and Tennis Shop Facility Maintenance Emergency Repairs Mold Remediation and Reconstruction NANCE OF EUSTINNE FACILITIES ROJECTS PAY-AS-YOU-GO TRANSPORTATION SYSTEMS WITH STATE AND FEDE Site # 8 Hoot Dak/108E/120E	tely 5% by Formula)           \$           \$           y Formula)           54,001           14,623           34,240           25,000           50,000           25,000           1,448           50,000           25,000           1,450           50,000           20,000           50,000           50,000           50,000           57,713           46,590           14,520           50,000           28,792           14,520           50,000           28,792           14,520           50,000           7,500           60,000           25,000           7,500           62,000           70,000           30,000           76,833           250,054           61,265           6,244           25,000           1           2           2           2           1           5           1,581,118	600,000 275,000 \$ \$ 875,000 \$ 65,000 30,000 30,000 20,000 - - - - - - - - - - - - -	- \$		- \$	- - - - - - - - - - - - - - - - - - -	
50- 50- 50- **SUBTC V. MAINTEN 50196677 50196677 50196677 50196677 50196677 50196677 50196677 50196677 50196677 50196677 50196677 50196677 50096540 50595540 50- 50- 50- 50- 50- 50- 50- 50	TBD           TBD           TBD           TBD           TBD           TBD           TBD           STAL MAINTE           PE0012           FE0017           FE0052           FF0187           FF0197           FF0226           FF0227           FF0228           FF0231           FF0231           FF0233           FF0234           FF0235           FF0236           FF0237           FF0238           FF0238           FF0239           FF0231           FF0236           FF0237           FF0238           FF0239           FF0230           FF0231           FF0232           FF0230           FF0231           FF0241           FF003           FF1004           FF1008           FF-           FF-           FF-           FF-           FF-           FF-           FF-      FF-      FF-      <	CHNOLOGY INFRASTRUCTURE (Approximal Enterprise Bardware Infrastructure Enterprise Software Infrastructure Enterprise Software Infrastructure Enterprise Software Infrastructure Enterprise Software Infrastructure Extension of the State of the State of Extension EXTENDE FACILITIES (Approximately 7% t Park Parking Lots & Sidewalks Maintenance Sports Field Relighting Park State Context Interior Renovations Fire Administration Remodel Park Electrical Services Maintenance Sooner Theater Sign and Marquee Repairs Park Electrical Services Maintenance Building C Restroom renovation Fire Station 4 Rehabilitation Room in Police Building B Fire Station 7 Apparatus Bay Heaters Fire Training Center Improvements Westwood Aquatic Annual Maintenance City Facility Emergency Action Plan Historical House Exterior Paint & Repairs HVAC Automation PD Patrol Briefing Room Floor PD Training Facility Updates/HVAC Building Maintenance - Roofs Building Maintenance - Mechanical/HVAC Building Maintenance - Me	tely 5% by Formula)           \$	600,000 275,000 \$ \$ 875,000 \$ 65,000 30,000 30,000 20,000 - - - - - - - - - - - - -	- \$		- \$	- - - - - - - - - - - - - - - - - - -	

			FYE 2024 Revised						BEYOND 5
Acct No 50593387	Project SR0110	Project Name Franklin: 26th E-48th E	Budget 3,414	FYE 2025 Preliminary	FYE 2026	FYE 2027	FYE 2028	FYE 2029	YEARS
50593352	TR0042	Hwy 9/Little River Bridge	1,605	-	-	-	-	-	-
50590079 50590076	TR0051 TR0057	12th Ave. NE & Highmeadows Dr. Classen Blvd Signals	414,549 9,455	-		-	-		
50590079 50590076	TR0059 TR0061	Rock Creek: 12th NW & Trailwoods Signal 12th SE & Triad Village Signal	290,523 71,252	-	-	-	-		
50590076	TR0064	Flood Ave & Venture Drive Signal	254,310	-	-	-	-	-	-
50591169 50595535	TR0066 TR0068	Railroad Quiet Zone ODOT Audit Adjustments	14,062 417,493	- 100,000	- 100,000	- 100,000	- 100,000	- 100,000	- 100,000
50595552 50590076	TR0094 TR0101	Rock Creek: Grandview to 36th NW Widening US 77 (Classen) & Post Oak Signal	525,604 75,000	-	670,000	-	-	-	-
50590076	TR0101	36th Ave NW & Crail Dr Signal	28,252			-			
50595552 50595552	TR0104 TR0106	Robinson Street West of I-35 (match for Fund 57) Cedar Lane: E of 24th SE to 36th SE (PayGo)	214,363 192,480	-	-	-	-		
50590076	TR0108	36th Ave NW & Tecumseh Road	133,712	204,995		-	-		
50590076 50597712	TR0109 TR0110	36th NW: Bart Conner to Cascade Blvd Signal Interconnect Classen Sidewalks: Boyd to 12th Ave SE	17,123 190,800	-		-	-		-
50596688	TR0111	Constitution Street Multi-Modal Path Extension	26,456	-	-	-	-	-	-
50596688 50597712	TR0112 TR0113	Flood Avenue Multi-Modal Path Flood Sidewalk: Gray-Acres	627,256 4,168	-	-	-	-		
50596611	TR0114	Tecumseh, Flood and Robinson Wayfinding	355,410	240,000	-	-	-	-	-
50597712 50593357	TR0115 TR0120	McGee Drive Sidewalk: SH9-Lindsey Technology Place street extension	21,283 550,000	-	-	-	-	-	-
50590689	TR0124	Traffic Management Center	11,695	-	-	-	-	-	-
50596688 50595552	TR0125 TR0192	Hwy9 MultiModal Path 48th-72nd Jenkins: Imhoff-Lindsey Paygo	223,162 162,000	529,492	-	-	-	-	-
50594405	TR0419	James Garner: Acres-Duffy Paygo Subtotal Transp w/ Fed'l Funds	235,341 \$ 5,252,233	\$ 1,074,487 \$	770,000	- \$ 100,000 \$	- 100,000	- 100,000	- \$ 100,000
		Subiotal mansp w/reurrunus	\$ 0,202,233	<del>ه ۱,074,407 د</del>	110,000	<u>۽ انتريکو انتریکو انتری</u>	100,000	100,000	ş 100,000
		TRANSPORTATION SYSTEMS WITH ONLY CITY FUNDING	3						
50593373	CD0001	Community/Neighborhood Improvements	280,818	100,000	100,000	100,000	100,000	100,000	-
50593378 50592206	SC0659 TC0038	Driveway Repair Program ADA Compliance Audit and Repair	20,889 730,739	10,000 300,000	10,000 300,000	10,000 300,000	10,000 300,000	10,000 300,000	10,000 300,000
50593391	TC0047	Regional Transportation Authority	348,950	215,033	215,033	-	-	-	-
50594407 50596688	TC0155 TC0158	Sidewalk Horizontal Saw Cut Program Monument Signs	49,487 175,000	40,000 225,000	40,000	40,000	40,000	40,000	40,000
50597712	TC0159	Rock Creek & Ward 7 Sidewalks	216,635		-	-	-	-	-
50590073 50593316	TC0230 TC0238	Traffic Calming Sidewalk Accessibility	130,253 44,561	50,000 45,000	50,000 45,000	50,000 45,000	50,000 45,000	50,000 45,000	- 45,000
50593317	TC0249	Sidewalk Prog Schools & Arterials	113,403	100,000	100,000	100,000	100,000	100,000	100,000
50596687 50597712	TC0254 TC0256	Bridge Maintenance Program Sidewalk: Brooks: Jenkins - Classen	1,462,457 12,884	1,000,000	1,000,000	1,000,000	1,000,000	1,000,000	-
50591179 50594406	TC0262	Sidewalks & Trails	720,589	140,000	140,000	140,000	140,000	140,000	140,000
50594406 50590052	TC0270 TC0273	Street Striping Citywide Sidewalk Reconstruction	278,694 186,989	100,000 125,000	100,000 125,000	100,000 125,000	100,000 125,000	100,000 125,000	- 125,000
50597716 50592206	TC0274 TC0278	Downtown Area Sidewalks & Curbs ADA Building & Park Evaluation	53,930 1,650	50,000	50,000	50,000	50,000	50,000	50,000
50596688	TC0279	Historical Markers	64,939	30,000	-	-	-	-	-
50592206 50596687	TC0280 TC0282	Acres Street Inset Parking Bridge Program Site Discovery	18,453 469,503	-		-			
50596688	TC0284	Festival Street Bollards Pilot Subtotal Transp City Funds Only	131,633 \$ 5,512,456	\$ 2,530,033 \$	2,275,033	2,060,000 \$	2,060,000	- 2,060,000	- \$ 810,000
			\$ 0,012,400	¥ 2,000,000 4	2,270,000	2,000,000	2,000,000	2,000,000	¢ 010,000
BUILDING	S AND GRO	UNDS							
50196644	BG0046	Signage Replacement Municipal Complex	200,000		-	-	-	-	-
50195556 50195556	BG0047 BG0060	Access Control System Consolidation/Migrations City Fiber Infrastructure Repair & Expansion	1,945 51,167		-	-	-		1
50195556 50196644	BG0063 BG0067	City Website Design and Mobile App	66,000	-	-	-	-	-	-
50195529	BG0070	201 W Gray Admin Building Generator ERP Replacement Project (2017 Loan)	165,000 737,659	-	-	-	-	-	-
50193365 50495533	BG0071 BG0074	Core Network Switches Replace GIS Mapping Update	265,790 130,519	210,000 225,000	210,000	210,000 225,000	-	- 225,000	-
50196644	BG0075	Municipal Complex Reno/Expansion (PayGo)	4,818,438	-	-	-	-	-	-
50196644 50590078	BG0078 BG0081	Building A Generator Northbase EV Chargers	121,000 6,609	-	-	-	-	-	-
50193365	BG0082	718 N Porter	500,000	-	-	-	-	-	-
50550480 50550480	BG0085 BG0086	Bus Stops, New City Hall Electric Veh Charging Sta	76,357 44,833	-	-	-	-	-	-
50596688 50799943	BG0087 BG0088	Traffic Management Center Legacy Trail Lighting	635,641 16,183		-	-		-	-
50193365	BG0091	Imhoff & Oakhurst Property Prep	500,000	-		-	-		-
50593388 50593388	BG0164 BG0165	Comprehensive Land Use Plan North Base Feasibility Study	2,085,100 49,950						
50593388	BG0252	Transit/Fire Maintenance Facility	13,402		-	-		-	-
50593388 50593379	BG0253 BG0254	Strategic Housing Plan Transit Transfer Station	138,819 490,236		-	-	-	-	
50594908	BG0255	Debt Repayment for Asp Ave Parking Lot Purchase	434,000	-	-	-	-	-	-
50590078 50196644	BG0260 BP0045	North Base Ph2 Vehicle Wash Facility Municipal Complex Reno/Expansion (2008 GOB)	794,534 2,520,471	-	-	-	-	-	-
50595534	WS0002	Debris Management Plan Subtotal Buildings and Grounds	13,359	\$ 435,000 \$	210.000	- \$ 435,000 \$		225.000	s -
			\$ 14,877,012	\$ 435,000	210,000	\$ 435,000 \$	- 1	225,000	-
50796674	PC0003	PARKS AND RECREATION Saxon Community Park Design & Improvements	10,059						
50799973	PR0013	Park Site Amenities and Furnishings	71,420	45,000	45,000	45,000	45,000	45,000	45,000
50794442 50790050	PR0028 PR0140	Carter/Alameda Stormwater Park Andrews Park Reforestation	1,446,906 222	-	-		-	-	-
50792218 50792218	PR0151 PR0153	Park Mstr Pln: Eastwood Park Park Mstr Pln: NE Lions Park	21,963		-		-	-	-
50796639	PR0169	Griffin Park Trail & Parking Lot Expansion (MP)	26,952 29,533	-	-	-	-	-	-
50793364 50795500	PR0170 PR0173	Westwood Tennis IT Fiber Network Connection Mural Pilot Program	1,824 150,000	-	-	-	-	-	-
50798813	PR0174	NEET Easement Vegetation Replacement	125,000			-	-		
50799966	PR0212	Tree Program Subtotal Parks & Recreation	171,981 \$ 2,055,860	65,000 \$ 110,000 \$	15,000 60,000 \$	15,000 60,000 \$	15,000 60,000 \$	15,000 60,000	15,000 \$ 60,000
		STORMWATER DRAINAGE AND STORM SEWER SYSTEM							
50599967	DR0019	Drainage Miscellaneous Annual Projects	6,367		-	-	-	-	-
50595528 50592214	DR0020 DR0022	Vineyard Detention Drainage Norman Midway Drive Project Scoping	205,611 10,482	-	-	-	-	-	-
50592214	DR0023	Norman Flood Warning System	14,405		-	-	-		-
50599966 50599967	DR0024 DR0025	Rowena Dr Drainage Improvements Drainage Misc Projects FY23	100,000 38,000	:	-		-	-	-
50599967	DR0026	Butler Dr Drainage Improvements	152,074	-	-	-	-	-	-
50599967 50599967	DR0027 DR0028	Findlay Drive Drainage Improvements Barton Street Drainage Improvements	771,481 189,000	300,000	-	-		-	
50599906 50599906	DR0029 DR0030	Rolling Meadows Pipe Replacement	25,000		-		-	-	-
50599906	DR0031	Regis Court Drainage Improvement Force Account Drainage Misc FY23	20,000 -		-	-	-	-	
50599967	DR0032	Woodland Ave Pipe Replacement	300,000	-	-	-	-	-	-

Acct No 5059906 50599967 50599967 50599967 5059968 5059968 50599531 5059568	Project DR0033 DR0034 DR0035 DR- DR0036 DR0061 DR0062 DR0065	Project Name Force Account Drainage Misc FY24 FYE 24 Initet Rehab FYE 24 Drainage Rehab FYE 25 Drainage Rehab Boyd St. Pipeline Replacement FY 24 Lake Thunderbird Watershed TMDL Compliance Imboff Creek Stabilization Misty Lake Dam Repair	FY	E 2024 Revised Budget 150,000 250,000 100,000 	FYE 2025 Preliminary 50,000 350,000 900,000 300,000 550,000	FYE 2026 75,000 400,000 300,000 550,000	FYE 2027 100,000 400,000 300,000 550,000	FYE 2028 125,000 400,000 300,000 550,000	FYE 2029 150,000 400,000 300,000 550,000	BEYOND 5 YEARS 150,000 400,000 300,000 550,000
**SUBTOT	AL OTHER O	Subtotal Drainage CAPITAL PROJECTS (Pay Go)	\$ \$	6,027,613 33,725,174		1,325,000 \$ 4,640,033 \$	1,350,000 \$ 4,005,000 \$	1,375,000 \$ 3,595,000 \$	1,400,000 \$ 3,845,000 \$	1,400,000 2,370,000
<u>VI. Transfers</u> 50930194 50930194 50930194 50930194		Transfer to GF St Maint Drainage Labor Services and Maintenance Cap I/F Transf - PSST Fund Transfer To Westwood Golf		77,175 16,699 - 131,830	23,552	23,788	24,025	24,266	24,508	
		Subtotal Transfers for Projects	\$	225,704	\$ 23,552 \$	23,788 \$	24,025 \$	24,266 \$	24,508 \$	-
VII. SALARIES	AND BE	NEFITS Salary and Benefits		1,311,545	1,295,180	1,359,939	1,427,936	1,499,333	1,574,299	
**SUBTOT	AL SALARIE	S AND BENEFITS	\$	1,311,545		1,359,939 \$	1,427,936 \$	1,499,333 \$	1,574,299 \$	-
50595552	BP0189	(October 2012 Referendum) Lindsey: 24th SW to Berry Rd Widening		6,000		-				
50595552 50595552	BP0190 BP0191	Alameda Street Safety Project 12th Ave SW: Highway 9 to Cedar Lane Widening		601,054 12,110		-		-	-	-
50595552 50593352	BP0192 BP0194	24th East Widening from Lindsey to Robinson Bridge Replacement Main St Local Bridge No 016		3,012 78,450	-	-	-	-	-	-
50590079 50595552	BP0196 BP0197	Cedar Lane Rd: 12th Ave SE to 24th Ave SE Widening 36th Ave NW: Tecumseh to Indian Hills Rd Widening		15,438 2,807,336	-	-	-	-	-	-
50595552	TR0193	Lindsey: 24th SW to Berry Rd Widening Phase 1 Subtotal 2012 GOB Fund 50	\$	15,270 3,538,670	- \$ - \$	- 5		- \$	- 5	-
IX. BOND PRO	DJECTS (	April 2021 Referendum)		.,,					!'	
50594401	BP0563	Urban Asphalt Pavement Normandy Acres First FY24		592,240						
	BP0564 BP0565	Jones Addition FY24 Campus Addition FY24		158,950 120,890	-	-	-	-		-
	BP0566 BP-	Faculty Heights FY 24		203,280	-	-	-	-	-	-
	BP-	Parsons Addition FY 25 Sherwood Forest Addition FY 25		-	477,930 56,800	-	-	-	-	-
	BP- BP-	Highland Addition FY 25 University Heights Addition FY 25		-	166,000 125,990	-	-	-	-	-
50593393	BP-	Classen-Miller Addition FY 25 Urban Concrete Pavement		-	141,600		-	-		<u> </u>
	BP0567 BP0568	Colonial Estates FY24 Heatherington Heights Addition FY24		176,525 661,500	-	-	-	-	-	
	BP0569 BP0570	Westfield Manor Additino FY24 Universal Heights Addition FY24		110,250	-	-	-	-	-	-
	BP0571	Edgemer Addition FY24		383,670 181,680	-	-		-	-	-
	BP0572 BP0573	Brookhaven Addition FY24 Parsons Addition FY24		231,525 176,400	-	-	-	-	-	-
	BP0574 BP0575	Hall Park Addition Fy24 Boyd View FY24		381,354 165,375	-			-		-
	BP0576 BP-	Woodslawn Addition FY24 Colonial Estates FY 25		330,750	- 92,600	-	-	-	-	-
	BP- BP-	Edgemere Addition 1 FY 25 Westfield Manor Addition FY 25			185,200 347,250			:	:	:
	BP- BP-	Westwood Estates 1 FY 25 Brookhaven Addition FY 25		-	740,800 92,600	-	-	-	-	-
	BP-	Highmeadow Addition FY 25		-	115,750	-	-	-	-	
	BP- BP-	Edgemere Addition 2 FY 25 Westwood Estates 2 FY 25			347,250 648,200	-	-	-	-	-
50593376	BP0577	Rural Asphalt 36th Ave NE:FranklinRd/Tecumseh FY24		227,040				-		-
	BP0578 BP-	36th Ave NE:TecumsehRd/RockCreekRd FY24 48th Ave NE: Robinson/Alameda FY 25		227,040	237,600	-	-	-	-	-
	BP- BP-	Robinson St: 48thNW/60thNW FY 25 Robinson St: 72ndNE/84thNE FY 25		-	234,405 245,195		-	-		-
50593385	BP-	Robinson St: 60thNE/72ndNE FY 25 Urban Reconstruction		-	242,880	-		-	-	
50593365	BP0521	Willowbrook Addition		6,240		-	-	-		-
	BP0541 BP0542	Ross's Addition Willowbrook Addition		184,171 494,600	-	-		-	-	-
	BP0579 BP0580	Willow Brook Addition FY24 Broad Acres FY24		537,000 514,000	-	-	-	-		-
50593399	BP-	North Base Ave FY 25 Preventative Maintenance			604,200	· · ·	-	-	-	
	BP- BP-	Carter Ave: Robinson/Main FY 25 Kansas St: Berry/Flood FY 25		-	12,060 10,272	-	-	-	-	-
	BP-	Apache St: Carter/Cook FY 25		-	4,958	-	-	-	-	-
	BP- BP-	Symmes St: Carte/Reed FY 25 Eufala St: Carter/Reed FY 25		-	4,896 5,000	-		-	-	
	BP- BP-	Aniol: Apache/Symmes FY 25 Cook Ave: Apache/Main FY 25			2,328 8,460			-		
	BP- BP-	Rancho Dr: Creston/Alameda FY 25 Villa Dr: Creston/Alameda FY 25			4,986 5,992	-	-	-	-	-
	BP- BP-	Creston Way: Reed/Tollie FY 25 Tollie Dr: North/South end FY 25			4,826 2,982					
	BP- BP-	Boyd St: Wylie/Mcgee FY 25		-	9,792 10,136	-	-	-	-	-
	BP-	Murphy St: Lindsey/1300 block FY 25		-	18,529	-	-	-	-	-
	BP- BP-	24th Ave SW: hwy9/End FY 25 Rivercross Ct: 24th/End FY 25		-	27,355 6,026	-	-	-	-	-
	BP- BP-	Olde Brook Ct: Main/End FY 25 Ladbrook St: Baker/Laws FY 25		-	10,508 14,213	-	-	-	-	-
	BP- BP-	Laws Dr: Ladbrook/Avon FY 25 Winston Dr: Baker/Edwards FY 25		-	41,422 2,220	-	-	-	-	-
	BP- BP-	Heritage Place Dr: Baker/Edwards FY 25 Copperfield Dr: Northwest/NInterstateDr FY 25		-	31,414 21,538	-	-	-	-	-
	BP- BP-	Gallant Way: Midway/Saratoga FY 25 Northwest Blvd: RamblingOaks/NinterstateDr FY 25		-	8,375 31,727	-	-	-		
	BP- BP- BP-	Pinafore Dr: Midway/Heritage FY 25		-	28,022	-	-	-	-	-
	BP-	Newport Dr: Victory/Galant FY 25 Rhoades Dr: 48tSW/Montrose FY 25		-	9,542 4,858	-	-	-	-	-
	BP- BP-	Portland St: Rhoades/Ramsey FY 25 Independence Dr: Main/Midway FY 25		-	7,138 12,100	-	-	-	-	-
	BP-	Midway Dr: Victory/Heritage FY 25		-	15,603	-	-	-	-	-

Acct No	Project BP-	Project Name Montrose Cir: Rhoades/5200 Block FY 25	FYI	E 2024 Revised Budget	FYE 2025 Preliminary 17.326	FYE 2026	FYE 2027	FYE 2028	FYE 2029	BEYOND 5 YEARS
	0.	TOTAL 2021 BOND	\$	6,064,480		\$ - \$	-	\$ - \$		<b>.</b> -
X. BOND PRO	JECTS (/	April 2019 Referendum)								
50594019	BP0417	Jenkins Ave - Imhoff Road to Lindsey Street Widening & Reconst.		8,656,991	-	-		-	-	-
50594019	BP0418	Porter Ave Streetscape		408,755	-					
50594019	BP0419	James Garner Ave - Acres to Duffy St Roadway Improvt		4,371,355	-		-		-	-
50594019	BP0420	Cedar Lane - E of 24th Ave SE to 36th Ave SE Reconst.		4,075,652	927,365		-		-	-
50594019	BP0421	Constitution St - Jenkins Ave to Classen Blvd Reconst.		2,345,578	-		-		-	-
50594019	BP0423	36th SE - Cedar Lane to SH9 Widening and Reconstruction		1,095,664	1,660,982		-		-	-
50594019	BP0424	Gray Street 2-way conversion		4,399,754	-	-	-	-	-	-
50594019	BP0425	36th Ave NW - Indian Hills Rd to City Limits Widening		1,364,444	786,379		-		-	-
50594019	BP0426	24th Ave NE - Rock Creek to Tecumseh Widening		1,017,867	621,257	1,629,404	-	-	-	-
50594019	BP0427	48th Ave NW Phase 1 - Robinson to Rock Creek Widening		721,557	1,742,876	400,000	1,229,367	-	-	-
50594019	BP0428	Lindsey Street Phase 1 - Elm Ave to Jenkins Ave Widening		935,688	-	1,592,915	-		-	-
50594019	BP0429	Indian Hills Road - 48th Ave NW to I-35 Widening		-	-	1,373,561	2,711,200	4,396,865	-	-
50594019	BP0430	Indian Hills Road and I-35 Matching Funds		-	-	2,000,000	-		-	-
50594019	BP0431	48th Ave NW Phase 2 - Rock Creek to Tecumseh Widening		-	-	768,261	444,000		1,353,778	-
50594019	BP0432	Lindsey Street Phase 2 - Pickard Ave to Elm Ave Widening		395,694	956,300	697,266	-		-	-
50594019	BP0433	Tecumseh - 12th Ave NE to 24th Ave NE Reconst.		962,774	-	1,137,500	1,725,290			
50594019	BP0434	Rock Creek Road - Queenston Ave to 24th Ave NE		589,934	-	477,500	1,057,160		-	-
50594019	BP0455	GOB 2019 Project Oversight		-	-	603,250	-		-	-
		TOTAL 2019 BOND	\$	31,341,707	\$ 6,695,159	\$ 10,679,657 \$	7,167,017	\$ 4,396,865 \$	1,353,778	ş -
		October 2023 Referendum)								
50-	BP-	East Post Oak Road Bridge		-	1,819,111	-	-	-	-	-
50-	BP-	Main St. Bridge		-	645,905	 -	-	 -	-	-
		Subtotal 2023 GO Bond Total	\$		\$ 2,465,016	\$ - \$	-	\$ - \$		ş -
тот	AL CAPI	TAL FUND 50 PROJECTS' EXPENSES	\$	85,706,478	\$ 31,784,413	\$ 24,846,726 \$	19,846,266	\$ 16,836,140 \$	14,218,617	\$ 2,370,000
		RESERVE - 5% OF NEW REVENUE FOR CONTINGENCY	\$	858,458	\$ 875,627	\$ 893,139 \$	911,002	\$ 929,222 \$	947,806	s -



Project Title:	Alley Repair Program	Project Type:	Street Maintenance
Project Category:	General Maintenace	Project Number:	SC0725, SC0747
Department:	Public Works	Account Number:	50593369
Manager:	Joseph Hill	Begin & End Dates:	7/1/2024 To 6/30/2025
Ward(s):	4 and 7	Life Expectancy:	20 Years

# **Detailed Project Description:**

This project addresses the repairs associated with deteriorated alleys Citywide. Specific locations will be identified based on criteria and priority established by Alley Maintenance Program.

## : Expenditure Schedule Through Account 50593369 by Fiscal Year:

Account & Object	Total ALL Fiscal Years	Actual Prior Years	Budget FYE 2024	FYE 2025	FYE 2026	FYE 2027	FYE 2028	FYE 2029	Beyond 5 Years
46201 - DESIGN	\$27,900	\$27,900							
46001 LAND	\$0								
46701 UTILITIES	\$0								
46101 CONST	\$1,872,013	\$672,013	\$200,000	\$200,000	\$200,000	\$200,000	\$200,000	\$200,000	
46301 MATLS	\$0								
TOTAL	\$1,899,913	\$699,913	\$200,000	\$200,000	\$200,000	\$200,000	\$200,000	\$200,000	\$0

<b>Operating Impact:</b>	High	Fund(s)	Impacted					
This Project Needs As	ssistance From:	Bldg Maint	IT	Pub Wks	Utils	Parks		
Reimbursable Accour	nt?							
Is This Project Funded		, Please Sp h Sources	•					
*Project includes multiple cit	ty funds or State and I	Federal funds.		64				



Project Title:	Asphalt Pavement Maintenance	Project Type:	Street Maintenance
Project Category:	General Maintenace	Project Number:	See attached listing
Department:	Public Works	Account Number:	50595511
Manager:	Joseph Hill	Begin & End Dates:	7/1/2024 <sub>To</sub> 6/30/2025
Ward(s):	All	Life Expectancy:	20 Years

# **Detailed Project Description:**

The maintenance strategy can involve deep patching, paver patching, asphalt milling, asphalt overlay, surface sealing or any combination of treatments. These maintenance methods can be performed by City personnel or contracted personnel. The projects and locations for FYE 2025 identified by the City's Pavement Management System, are as shown on the attached location sheet.

: Expenditure Sci	nequie 1 nro	ougn Accou	nt 50555511	Dy F	iscal rear:				
Account & Object	Total ALL Fiscal Years	Actual Prior Years	Budget FYE 2024	FYE 2025	FYE 2026	FYE 2027	FYE 2028	FYE 2029	Beyond 5 Years
46201 - DESIGN	\$449,154	\$254,154	\$32,500	\$32,500	\$32,500	\$32,500	\$32,500	\$32,500	
46001 LAND	\$0								
46701 UTILITIES	\$0								
46101 CONST	\$6,137,687	\$2,030,802	\$821,377	\$0	\$821,377	\$821,377	\$821,377	\$821,377	
46301 MATLS	\$12,793,986	\$8,206,609	\$648,500	\$1,344,877	\$648,500	\$648,500	\$648,500	\$648,500	
TOTAL	\$19,380,827	\$10,491,565	\$1,502,377	\$1,377,377	\$1,502,377	\$1,502,377	\$1,502,377	\$1,502,377	\$0

# penditure Schedule Through Account 50595511 by Fiscal Vear

Operating	Impact:
operating	

High

Fund(s) Impacted

This Project Needs Assistance From:	Bldg Maint	IT	Pub Wks	Utils	Parks		
Reimbursable Account?							
Is This Project Funded From More Tha *Project includes multiple city funds or State and I		, Please S n Sources					

# **CITY OF NORMAN**

٦

Project No	FYE 2025 Locations	61-01	6	2-01		63-01	Budget	Priority
SC	36th Ave SE				\$	258,838	\$ 258,838	
	Lindsey Street to Alameda Street							
SC	Cinnamon Run Addition				\$	202,591	\$ 202,591	
	Allsprice Run, Ginger Drive & Nutmeg Dr				-		. ,	
SC	144th Ave NE				\$	255,487	\$ 255,487	
	Indian Hills Road to Bethel Road							
SC	84th Ave SE				\$	324,736	\$ 324,736	
	Highway 9 North 1.25 mile						-	
SC	Citywide Asphalt				\$	303,225	\$ 303,225	
	Various Locations		_					
SC	Infrastructure Data Collection/Testing		\$	32,500			\$ 32,500	
SC							\$ -	
	CITYWIDE ASPHALT PAVEMENT MAINTENANCE FYE 2025							
	Total	\$-	\$	32,500	\$	1,344,877	\$ 1,377,377	
			_					

ANNUAL BUDGET



Project Title:	Reed Avenue Reconstruction	Project Type:	Street Maintenance
Project Category:	Road Improvement	Project Number:	SC0764
Department:	Public Works	Account Number:	
Manager:	Joseph Hill	Begin & End Dates:	7/1/2024 <sub>To</sub> 6/30/2026
Ward(s):	4	Life Expectancy:	20 years

# **Detailed Project Description:**

The project will involve full reconstruction of Reed Avenue between Main Street and Eufaula Street to include excavation and paving of alleyway connecting Reed Avenue to Cook Avenue. Roadway width to be adjusted to account for roadside parking and emergency vehicle access.

# : Expenditure Schedule Through Account by Fiscal Year:

Account & Object	Total ALL Fiscal Years	Actual Prior Years	Budget FYE 2024	FYE 2025	FYE 2026	FYE 2027	FYE 2028	FYE 2029	Beyond 5 Years
46201 - DESIGN	\$275,000		\$25,000	\$250,000					
46001 LAND	\$0								
46701 UTILITIES	\$300,000			\$300,000					
46101 CONST	\$1,017,480				\$1,017,480				
46301 MATLS	\$0								
TOTAL	\$1,592,480	\$0	\$25,000	\$550,000	\$1,017,480	\$0	\$0	\$0	\$0

**Operating Impact:** 

High

Fund(s) Impacted

This item is follow up to request by CM Grant in FYE '24 budget to survey Reed Avenue as described above for feasibility of improvements									
This Project Needs Assistance From:	Bldg Maint	IT	Pub Wks	Utils	Parks				
Reimbursable Account?									
Is This Project Funded From More That *Project includes multiple city funds or State and F		e? No		s, Please Sj h Sources					



Project Title:	Concrete Pavement Maintenance	Project Type:	Street Maintenance
Project Category:	General Maintenace	Project Number:	See attached listing
Department:	Public Works	Account Number:	50597718
Manager:	Joseph Hill	Begin & End Dates:	7/1/2024 <sub>To</sub> 6/30/2025
Ward(s):	All	Life Expectancy:	20 Years

# **Detailed Project Description:**

The maintenance strategy involves the replacement of select substandard concrete pavement. This work can be performed by a combination of contracted personnel or City personnel. The project locations identified by the Pavement Management System are listed on the following page.

# : Expenditure Schedule Through Account 50597718 by Fiscal Year:

Account & Object	Total ALL Fiscal Years	Actual Prior Years	Budget FYE 2024	FYE 2025	FYE 2026	FYE 2027	FYE 2028	FYE 2029	Beyond 5 Years
46201 - DESIGN	\$142,500	\$67,500	\$12,500	\$12,500	\$12,500	\$12,500	\$12,500	\$12,500	
46001 LAND	\$0								
46701 UTILITIES	\$0								
46101 CONST	\$1,399,500	\$876,500	\$75,000	\$148,000	\$75,000	\$75,000	\$75,000	\$75,000	
46301 MATLS	\$2,963,615	\$1,308,615	\$288,000	\$215,000	\$288,000	\$288,000	\$288,000	\$288,000	
TOTAL	\$4,505,615	\$2,252,615	\$375,500	\$375,500	\$375,500	\$375,500	\$375,500	\$375,500	\$0

**Operating Impact:** 

High

Fund(s) Impacted

This Project Needs Assistance From:	Bldg Maint	IT	Pub Wks	Utils	Parks		
Reimbursable Account?							
Is This Project Funded From More Tha *Project includes multiple city funds or State and I		<u>e?</u> No		, Please Sp h Sources:			

# CITY OF NORMAN

	CONCRETE PAVEME	NT MAINTEN	ANCE					
Project No.	FYE 2025 Locations	61-01	62-01		63-01	Bud	get	Priority
SC	Park Drive			\$	70,000.00	\$	70,000.00	
	West Main Street to West Symmes Street							
SC	Wildwood Green Addition			\$	50,000.00	\$	50,000.00	
	Various panel replacement locations include Sequoyah Trails,							
	Woodlake Drive, Wyandotte Way & Hunting Horse Trail							
SC	Parkway Drive			\$	75,000.00	\$	75,000.00	
sc	Interstate Drive to 26th Ave NW			Φ	75,000.00	эр Г	75,000.00	
SC	Boardwalk			\$	20,000.00	\$	20,000.00	
	Interstate Drive 100 feet east Median Replacement				-,	·	.,	
SC	Misc. Concrete Repair Locations	\$ 148,000.00				\$	148,000.00	
SC	Infrastructure Data Collection/Testing		\$ 12,500.00			\$	12,500.00	
	CONCRETE PAVEMENT MAINTENANCE FYE 2025							
		\$148,000	\$12,500		\$215,000		\$375,500	
						1		
						<u> </u>		
						1		

ANNUAL BUDGET



Project Title:	Crack Seal	Project Type:	Street Maintenance
Project Category:	General Maintenace	Project Number:	SC0763
Department:	Public Works	Account Number:	50596686
Manager:	Joseph Hill	Begin & End Dates:	7/1/2024 <sub>To</sub> 6/30/2025
Ward(s):	All	Life Expectancy:	20 Years

# **Detailed Project Description:**

This project is designed to seal cracks in asphalt and concrete pavements. This preventative maintenance method prevents moisture from penetrating the pavement into the subgrade and extends the life-cycle of the pavement. City Staff will identify locations to be sealed.

## : Expenditure Schedule Through Account 50596686 by Fiscal Year:

Account & Object	Total ALL Fiscal Years	Actual Prior Years	Budget FYE 2024	FYE 2025	FYE 2026	FYE 2027	FYE 2028	FYE 2029	Beyond 5 Years
46201 - DESIGN	\$0								
46001 LAND	\$0								
46701 UTILITIES	\$0								
46101 CONST	\$2,799,045	\$1,324,045	\$225,000	\$350,000	\$225,000	\$225,000	\$225,000	\$225,000	
46301 MATLS	\$0								
TOTAL	\$2,799,045	\$1,324,045	\$225,000	\$350,000	\$225,000	\$225,000	\$225,000	\$225,000	\$0

<b>Operating Impact:</b>	High	,	Fund(s)	mpacted				
This Project Needs A	ssistance From:	Bldg Maint	IT	Pub Wks	Utils	Parks		
Reimbursable Accourt	nt?							
Is This Project Funded *Project includes multiple ci			<u>ce?</u> No		, Please Sj h Sources	•		



Project Title:	Enterprise Hardware Infrastructure	Project Type:	Information Technology
Project Category:	Information Technology	Project Number:	
Department:	IT	Account Number:	
Manager:	Robert Gruver	Begin & End Dates:	1/7/2024 <sub>To</sub> 1/7/2028
Ward(s):	ALL	Life Expectancy:	7 years
Ward(s):	ALL	Life Expectancy:	7 years

# **Detailed Project Description:**

The city technology hardware Infrastructure requires ongoing funding for expansion, support, and replacements. This infrastructure is critical to the technical operations of all City services. The infrastructure includes disk backup and replication, application server hardware, file systems hardware, storage hardware, and general network hardware. If this equipment is not maintained on an ongoing basis the city enterprise hardware infrastructure would be at risk of an outage by a hardware failure or a security incident (no security updates for end of support hardware) that could affect all City services.

<u>: Expenditure Sc</u>	Expenditure Schedule Through Account by Fiscal Year:								
Account & Object	Total ALL Fiscal Years	Actual Prior Years	Budget FYE 2024	FYE 2025	FYE 2026	FYE 2027	FYE 2028	FYE 2029	Beyond 5 Years
46201 - DESIGN	\$0								
46001 LAND	\$0								
46701 UTILITIES	\$0								
46101 CONST	\$0								
46301 MATLS	\$600,000			\$600,000					
TOTAL	\$600,000	\$0	\$0	\$600,000	\$0	\$0	\$0	\$0	\$0
Operating Impa	uct: High	I		Fund(s) Imp	acted				
This hardwa fire response								ty from P	olice and
This Project Ne	eds Assistaı	nce From:	Bldg Maint	IT P	ub Wks U	Jtils Par	ks		
<u>Reimbursable A</u>	ccount?								
Is This Project Fu *Project includes mul				z <u>e?</u> No 71	If Yes, Ple Which So	ease Specify ources:			



Project Title:	Enterprise Software Infrastructure	Project Type:	Information Technology
Project Category:	Information Technology	Project Number:	
Department:	IT	Account Number:	
Manager:	Robert Gruver	Begin & End Dates:	1/7/2024 <sub>To</sub> 1/7/2028
Ward(s):	ALL	Life Expectancy:	7 years

# **Detailed Project Description:**

Our current Office Enterprise Software will require ongoing funding to maintain a current and security business environment. With this funding the IT Department will be able to support the ever-changing security and version updates. This software is the base for all City of Norman correspondents, documentation and application interaction and reporting. This software is critical to City Operations.

: Expenditure Schedule Through Account b	y Fiscal Year:

Account & Object	Total ALL Fiscal Years	Actual Prior Years	Budget FYE 2024	FYE 2025	FYE 2026	FYE 2027	FYE 2028	FYE 2029	Beyond 5 Years
46201 - DESIGN	\$0								
46001 LAND	\$0								
46701 UTILITIES	\$0								
46101 CONST	\$0								
46301 MATLS	\$275,000			\$275,000					
TOTAL	\$275,000	\$0	\$0	\$275,000	\$0	\$0	\$0	\$0	\$0

**Operating Impact:** 

Fund(s) Impacted

This software is critical for run fire response to residents payi			0,			
This Project Needs Assistance From:	Bldg Maint		Pub Wks	Utils	Parks	
Reimbursable Account?						
Is This Project Funded From More Tha	n One Sourc	ce? No		, Please Sp h Sources:		

\*Project includes multiple city funds or State and Federal funds.

High



Project Title:	Park Parking Lot & Sidewalk Maintenance	Project Type:	Parks & Recreation
Project Category:	Parks and Recreation	Project Number:	EF0012
Department:	Parks and Recreation	Account Number:	50196677
Manager:	Bethany Grissom	Begin & End Dates:	7/1/2024 <sub>To</sub> 6/30/2030
Ward(s):	All	Life Expectancy:	25 Years

# **Detailed Project Description:**

This is a annually occurring project that was put in place several years ago to provide funding on an as-needed basis for repair and/or replacement of various paved surfaces in Norman Parks. We are always assessing the condition of our park facilities; and prioritizing the replacement needs of all of the standard features at any given park. We also experience regular instances of unforeseen damage to parking lots and sidewalks, which make those parks move up the list for quicker replacement of these things. We do not have a set list of where funds will be spent each fiscal year; however, the funds are always used to help us continue to provide high-quality parks for the citizens of Norman. Parking lots need regular re-striping and other maintenance as they get used. Sidewalks can often be damaged after storm events, when utility trucks and other heavy equipment must be used in the parks to remove or repair damaged areas on an emergency basis. Other paved areas experience cracks and breaks over time which need replacement.

<u>: Expenditure Sch</u>	nedule Thro	ough Accou	nt 50196677	by F	iscal Year:				
Account & Object	Total ALL Fiscal Years	Actual Prior Years	Budget FYE 2024	FYE 2025	FYE 2026	FYE 2027	FYE 2028	FYE 2029	Beyond 5 Years
46201 - DESIGN	\$0								
46001 LAND	\$0								
46701 UTILITIES	\$0								
46101 CONST	\$670,000	\$240,000	\$40,000	\$65,000	\$65,000	\$65,000	\$65,000	\$65,000	\$65,000
46301 MATLS	\$0								
TOTAL	\$670,000	\$240,000	\$40,000	\$65,000	\$65,000	\$65,000	\$65,000	\$65,000	\$65,000

Operating Impact:
-------------------

Negligible

Fund(s) Impacted

Starting in 2025, we are requesting will help cover costs associated with completion of several Norman Forw	n the large i	ncrease	in parking	lots and	sidewalks	that have co	me with the
This Project Needs Assistance From:	Bldg Maint	IT	Pub Wks	Utils	Parks		
Reimbursable Account?							
Is This Project Funded From More Tha	n One Sourc	e? No		, Please Sj			

\*Project includes multiple city funds or State and Federal funds.

Which Sources:



Project Title:	Park Sports Lighting Maintenance	Project Type:	Parks & Recreation
Project Category:	Parks and Recreation	Project Number:	EF0017
Department:	Parks and Recreation	Account Number:	50196677
Manager:	Wade Thompson	Begin & End Dates:	7/1/2024 <sub>To</sub> 6/30/2030
Ward(s):	All	Life Expectancy:	20 Years

# **Detailed Project Description:**

This is a annually occurring project that was put in place several years ago to provide funding on an as-needed basis for repair and/or replacement of various parts associated with sports fields and courts in Norman Parks. We are always assessing the condition of our lighted sports play areas. These lighting systems require regular replacement of bulbs, fuses, switches, contactors and other components, which wear out over time and with increased use. We do not have a set list of where funds will be spent each fiscal year; however, the funds are always used to help us continue to provide high-quality recreation opportunities for the citizens of Norman. These funds are most often used at the baseball and softball fields at Reaves Park and LIttle Axe Park, the Soccer Fields at Griffin Park and the Tennis courts at Westwood Park. We also have lights at the Blake Baldwin Skatepark in Andrews Park, at Rotary Park, Lions Park and a few other parks, where a large cost is associated with the need for a large bucket truck to access the larger poles. We often schedule replacements for multiple parts at one time at our larger multi-field parks, in order to not pay for multiple mobilizations of a large bucket truck several times in any given time period.

<u>: Expenditure Sc</u>	hedule Thre	ough Accou	nt 50196677	by H	Fiscal Year:				
Account & Object	Total ALL Fiscal Years	Actual Prior Years	Budget FYE 2024	FYE 2025	FYE 2026	FYE 2027	FYE 2028	FYE 2029	Beyond 5 Years
46201 - DESIGN	\$0								
46001 LAND	\$0								
46701 UTILITIES	\$0								
46101 CONST	\$190,000	\$100,000	\$10,000	\$30,000	\$10,000	\$10,000	\$10,000	\$10,000	\$10,000
46301 MATLS	\$0								
TOTAL	\$190,000	\$100,000	\$10,000	\$30,000	\$10,000	\$10,000	\$10,000	\$10,000	\$10,000
	-		-	-		-	-	-	-

<b>Operating Impact:</b>	Negligible
--------------------------	------------

Fund(s) Impacted

As we replace the lighting systems in our parks, we are converting to LED lights and remote access controls, which will greatly reduce replacement needs for bulbs and extend the life span of most of the parts associated with our field and court lighting. We are asking for a 1-year increase in FYE25 to replace lights at Lions Park Tennis Court.

This Project Needs Assistance From:	Bldg Maint	IT	Pub Wks	Utils	Parks
Reimbursable Account?					
Is This Project Funded From More Tha	n One Sourc	e? No		s, Please Sp	pecify

# \*Project includes multiple city funds or State and Federal funds.



Project Title:	Park Playground Equipment Maintenance	Project Type:	Parks & Recreation
Project Category:	Parks and Recreation	Project Number:	EF0062
Department:	Parks and Recreation	Account Number:	50196677
Manager:	Wade Thompson	Begin & End Dates:	7/1/2024 <sub>To</sub> 6/30/2030
Ward(s):	All	Life Expectancy:	20 Years

# **Detailed Project Description:**

This is a annually occurring project that was put in place several years ago to provide funding on an as-needed basis for repair and/or replacement of various playground components in Norman Parks. We are always assessing the condition of our park facilities; and prioritizing the replacement needs of all of the standard features at any given park. We also experience regular instances of vandalism and/or unforeseen damage to playground equipment, which make those parks move up the list for quicker replacement of these things. We do not have a set list of where funds will be spent each fiscal year; however, the funds are always used to help us continue to provide high-quality parks for the citizens of Norman. Playgrounds often have several moving parts which eventually wear-out.

: Expenditure Sc	hedule Thr	ough Accou	nt 50196677	by F	Fiscal Year:				
Account & Object	Total ALL Fiscal Years	Actual Prior Years	Budget FYE 2024	FYE 2025	FYE 2026	FYE 2027	FYE 2028	FYE 2029	Beyond 5 Years
46201 - DESIGN	\$0								
46001 LAND	\$0								
46701 UTILITIES	\$0								
46101 CONST	\$335,000	\$125,000	\$30,000	\$30,000	\$30,000	\$30,000	\$30,000	\$30,000	\$30,000
46301 MATLS	\$0								
TOTAL	\$335,000	\$125,000	\$30,000	\$30,000	\$30,000	\$30,000	\$30,000	\$30,000	\$30,000
	Nog	ligible							

Operating Impact:
-------------------

Negligible

Fund(s) Impacted

We requested that the annual budg substantial increase in costs for the recent years. As playgrounds beco	se types of	items ar	nd the incre	ease in n	umber of pl	aygrounds c	ity-wide in
This Project Needs Assistance From:	Bldg Maint	IT	Pub Wks	Utils	Parks		
Reimbursable Account?							
Is This Project Funded From More Than One Source? No			If Yes, Please Specify				

\*Project includes multiple city funds or State and Federal funds.

Which Sources:



Project Title:	Park Sign and Fence Maintenance	Project Type:	Parks & Recreation
Project Category:	Parks and Recreation	Project Number:	EF0124
Department:	Parks and Recreation	Account Number:	50196677
Manager:	James Briggs	Begin & End Dates:	7/1/2024 <sub>To</sub> 6/30/2030
Ward(s):	All	Life Expectancy:	20 Years

# **Detailed Project Description:**

This is a annually occurring project that was put in place several years ago to provide funding on an as-needed basis for repair and of various fences and signs in Norman Parks. We are always assessing the condition of our park facilities; and prioritizing the replacement needs of all of the standard features at any given park. We also experience regular instances of vandalism and/or unforeseen damage to signs and fences, which make those parks move up the list for quicker replacement of these things. We do not have a set list of where funds will be spent each fiscal year; however, the funds are always used to help us continue to provide high-quality parks for the citizens of Norman.

<u>: Expenditure Sc</u>	<u>hedule Thr</u>	<u>ough Accou</u>	nt 50196677	by Fiscal Year:					
Account & Object	Total ALL Fiscal Years	Actual Prior Years	Budget FYE 2024	FYE 2025	FYE 2026	FYE 2027	FYE 2028	FYE 2029	Beyond 5 Years
46201 - DESIGN	\$0								
46001 LAND	\$0								
46701 UTILITIES	\$0								
46101 CONST	\$325,000	\$150,000	\$25,000	\$25,000	\$25,000	\$25,000	\$25,000	\$25,000	\$25,000
46301 MATLS	\$0								
TOTAL	\$325,000	\$150,000	\$25,000	\$25,000	\$25,000	\$25,000	\$25,000	\$25,000	\$25,000

: Expenditure Schedule Through Account 50196677	b	y Fiscal Year:
---	---	----------------

<b>Operating Impact:</b>	Negligible		Fund(s)	mpacted				
This Project Needs A	ssistance From:	Bldg Maint	IT	Pub Wks	Utils	Parks		
Reimbursable Accou	<u>nt?</u>					<u>,                                     </u>		
Is This Project Funded *Project includes multiple c			<u>ce?</u> No		, Please Sj h Sources			



Project Title:	Park Electrical Service Maintenance	Project Type:	Parks & Recreation
Project Category:	Parks and Recreation	Project Number:	EF0187
Department:	Parks and Recreation	Account Number:	50196677
Manager:	Wade Thompson	Begin & End Dates:	7/1/2024 <sub>To</sub> 6/30/2030
Ward(s):	All	Life Expectancy:	20 Years

# **Detailed Project Description:**

This is a annually occurring project that was put in place several years ago to provide funding on an as-needed basis for repair and of various electrical outlets, light fixtures and other electrical systems in Norman Parks. This project includes outlets in the downtown area near trees and landscape beds, which are used for regular lighting projects and minor power needs during outdoor events. We are always assessing the condition of our park facilities; and prioritizing the replacement needs of all of the standard features at any given park. We also experience regular instances of vandalism and/or unforeseen damage to park and landscape area electrical outlets and fixtures, which make those locations move up the list for quicker replacement as-needed. We do not have a set list of where funds will be spent each fiscal year.

: Expenditure Sc		ough meeou	nt 50196677	Dy F	Fiscal Year:				
Account & Object	Total ALL Fiscal Years	Actual Prior Years	Budget FYE 2024	FYE 2025	FYE 2026	FYE 2027	FYE 2028	FYE 2029	Beyond 5 Years
46201 - DESIGN	\$0								
46001 LAND	\$0								
46701 UTILITIES	\$0								
46101 CONST	\$110,000	\$45,000	\$5,000	\$10,000	\$10,000	\$10,000	\$10,000	\$10,000	\$10,000
46301 MATLS	\$0								
TOTAL	\$110,000	\$45,000	\$5,000	\$10,000	\$10,000	\$10,000	\$10,000	\$10,000	\$10,000
Operating Impa	et. Neg	ligible		Fund(s) Imp	acted				

We are requesting to double the bu- upgrade to modern, more efficient s continue to evaluate costs and tech	olar lighting	g in seve	eral parks t	o help ai	d in security	and safety.	We will
This Project Needs Assistance From:	Bldg Maint	IT	Pub Wks	Utils	Parks		
Reimbursable Account?							
Is This Project Funded From More Tha	If Yes, Please Specify						

Which Sources:

<sup>\*</sup>Project includes multiple city funds or State and Federal funds.



Project Title:	Park Restroom & Structure Maintenance	Project Type:	Parks & Recreation
Project Category:	Parks and Recreation	Project Number:	EF0197
Department:	Parks and Recreation	Account Number:	50196677
Manager:	James Briggs	Begin & End Dates:	7/1/2024 <sub>To</sub> 6/30/2030
Ward(s):	All	Life Expectancy:	20 Years

# **Detailed Project Description:**

This is a annually occurring project that was put in place several years ago to provide funding on an as-needed basis for repair and of various restroom buildings, picnic and shade pavilions and other structures and buildings in Norman Parks. We are always assessing the condition of our park facilities; and prioritizing the replacement needs of all of the standard features at any given park. We also experience regular instances of vandalism and/or unforeseen damage to park structures and buildings, which make those parks move up the list for guicker replacement of these things. We do not have a set list of where funds will be spent each fiscal year; however, the funds are always used to help us continue to provide high-quality parks for the citizens of Norman.

: Expenditure Sc	hedule Thre	ough Accou	nt 50196677	by F	iscal Year:				
Account & Object	Total ALL Fiscal Years	Actual Prior Years	Budget FYE 2024	FYE 2025	FYE 2026	FYE 2027	FYE 2028	FYE 2029	Beyond 5 Years
46201 - DESIGN	\$0								
46001 LAND	\$0								
46701 UTILITIES	\$0								
46101 CONST	\$240,000	\$100,000	\$20,000	\$20,000	\$20,000	\$20,000	\$20,000	\$20,000	\$20,000
46301 MATLS	\$0								
TOTAL	\$240,000	\$100,000	\$20,000	\$20,000	\$20,000	\$20,000	\$20,000	\$20,000	\$20,000

# 50106677

<b>Operating Impact:</b>	Negligible		Fund(s) I	mpacted				
		Bldg Maint	IT	Pub Wks	Utils	Parks		
This Project Needs A	ssistance From:							
Reimbursable Accou	<u>nt?</u>							
Is This Project Funded			ce? No		s, Please Sj h Sources	•		

\*Project includes multiple city funds or State and Federal funds.



Project Title:	Park Parking Lot & Sidewalk Maintenance	Project Type:	Parks & Recreation		
Project Category:	Parks and Recreation	Project Number:	EF0236		
Department:	Parks and Recreation	Account Number:	50696677		
Manager:	Bethany Grissom	Begin & End Dates:	7/1/2023 <sub>To</sub> 6/30/2025		
Ward(s):	All	Life Expectancy:	25 Years		

# **Detailed Project Description:**

The 12th Avenue Recreation Center has been the home to countless programs and events over the years. It has hosted after-school programming and summer camps every day for decades, has been home to basketball leagues, volleyball, pickleball, martial arts, aerobics and may other sports, and was the origianl location for the Daddy-Daughter Dance and Mummy-Son Masquerade Ball when those programs started. It is our only stand-alone recreation center; and it will continue to offer programming and daily use after we opent the new Young Family Athletic Center in 2023. Over the years, we have made several upgrades to the mechanical systems, finshes, floors and furnishings in various parts of the building. Now it is time to continue that program, and modernize other spaces in the building. This request is intended to fund replacement of the floors, walls, built-in fixtures and audio/video capabilities of the after-school room and game room in the building. We also are including a second year of funding request to add a digital sign outside the facility that can be used to advertise our programming and post open/closed/event time/league information on a continually changing basis.

: Expenditure Schedule Through Account 50696677		by F	iscal Year:						
Account & Object	Total ALL Fiscal Years	Actual Prior Years	Budget FYE 2024	FYE 2025	FYE 2026	FYE 2027	FYE 2028	FYE 2029	Beyond 5 Years
46201 - DESIGN	\$0								
46001 LAND	\$0								
46701 UTILITIES	\$0								
46101 CONST	\$50,000		\$50,000						
46301 MATLS	\$55,000		\$10,000	\$45,000					
TOTAL	\$105,000	\$0	\$60,000	\$45,000	\$0	\$0	\$0	\$0	\$0
<b>Operating Impa</b>	ct: Negl	ligible		Capital Fund	ł				

Many improvements will be gu Group as part of the ADA Trar			lity asses	sment o	done in 20	19 by the N	MacIntosh
This Project Needs Assistance From:	Bldg Maint		Pub Wks	Utils	Parks		
Reimbursable Account?							
Is This Project Funded From More That *Project includes multiple city funds or State and F		<u>ce?</u> No		, Please Sp h Sources:	,		



Project Title:	HVAC Automation	Project Type:	Parks & Recreation
Project Category:	Buildings and Grounds	Project Number:	EF0240
Department:	Parks and Recreation	Account Number:	50595540
Manager:	Lance Harper	Begin & End Dates:	7/1/2023 To 6/30/2028
Ward(s):	All	Life Expectancy:	15 Years

# **Detailed Project Description:**

Facilities Maintenance oversees 47 occupied facilities and 72 unoccupied facilities. 11 of the occupied facility heating, ventilation & air conditioning (HVAC) systems are monitored, regulated and scheduled through "Automated Logic" software that enables system optimization, energy-efficiency and rapid troubleshooting with pinpoint accuracy. This project will enable Facilities Maintenance to expand this oversight to 3-5 additional facilities per year, with the end-goal of incorporating all occupied facilities into the software portfolio. The targeted facilities for FYE24 include: Fire Stations #2, 3 & 9. Includes whole Facility, to include associated IT rooms.

<u>: Expenditure Sc</u>	hedule Thre	ough Accou	nt 50595540	by F	fiscal Year:				
Account & Object	Total ALL Fiscal Years	Actual Prior Years	Budget FYE 2024	FYE 2025	FYE 2026	FYE 2027	FYE 2028	FYE 2029	Beyond 5 Years
46201 - DESIGN	\$525,000		\$50,000	\$75,000	\$50,000	\$50,000	\$50,000	\$50,000	\$200,000
46001 LAND	\$0								
46701 UTILITIES	\$0								
46101 CONST	\$0								
46301 MATLS	\$0								
TOTAL	\$525,000	\$0	\$50,000	\$75,000	\$50,000	\$50,000	\$50,000	\$50,000	\$200,000
-	•		-	-	-	-	-	-	-

Operating	Impact:
Operating	impact.

General Fund

This project would be to retro fit our existing buildings to include Automated Logic. Once most or all are retro-fitted the project would be closed out. Having this would reduce down time and extend the life of equipment. All new facilities are being equipped with this software and has proved to be extremely valuable to the operation of facility maintenance. We regularly know the problem prior to being on-site and can resolve quickly.

This Project Needs Assistance From:	Bldg Maint		Pub Wks	Utils	Parks
Reimbursable Account?					
Is This Project Funded From More Tha	n One Sourc	e? No		s, Please Sp	

\*Project includes multiple city funds or State and Federal funds.

High

Which Sources:



Project Title:	Police Training Facility Repair	Project Type:	Buildings and Grounds
Project Category:	Buildings and Grounds	Project Number:	EF0242
Department:	Police / Staff Services	Account Number:	TBD
Manager:	Captain Shawn Hawkins	Begin & End Dates:	1/17/2024 <sub>To</sub> 6/30/2025
Ward(s):	7	Life Expectancy:	20 -30 years

# **Detailed Project Description:**

The purpose of this request is for \$44,000 to replace a structure and fencing that was damaged by the February 26th tornado in 2023.

The structure is a cover over the five lane side of the range that is utilized for qualifications, training, and practice. Without the structure, the capabilities of the range is limited. The fencing was damaged in several locations and is in need of repair.

# : Expenditure Schedule Through Account TBD by Fiscal Year:

Account & Object	Total ALL Fiscal Years	Actual Prior Years	Budget FYE 2024	FYE 2025	FYE 2026	FYE 2027	FYE 2028	FYE 2029	Beyond 5 Years
46201 - DESIGN	\$0								
46001 LAND	\$0								
46701 UTILITIES	\$0								
46101 CONST	\$44,000			\$44,000					
46301 MATLS	\$0								
TOTAL	\$44,000	\$0	\$0	\$44,000	\$0	\$0	\$0	\$0	\$0

<b>Operating Impact:</b>	High		Fund(s) Impacted					
This Project Needs A	ssistance From:	Bldg Maint	IT	Pub Wks	Utils	Parks		
Reimbursable Accou	<u>nt?</u>							
Is This Project Funded			<u>ce?</u> No		s, Please Sj h Sources	•		

\*Project includes multiple city funds or State and Federal funds.



Project Title:	Capital Roofing Project	Project Type:	Maintenance of Existing Facilities
Project Category:	Building and Grounds	Project Number:	EF1002
Department:	Parks and Recreation- Facilities	Account Number:	595540-46101
Manager:	Lance Harper	Begin & End Dates:	7/1/2024 To 6/30/2030
Ward(s):	All	Life Expectancy:	20 years

# **Detailed Project Description:**

This project repairs, rehabilitates and replaces facility roofs that have exceeded their projected lifecycle, have high-volume failures, elevated criticality to the City's mission and/or "hard broke" assets. These projects shall be inspected, coordinated and performed by City Staff workers or third-party contractors to achieve efficient and economical conclusion. A portion of this project funding shall be allocated to achieve roof inspections for one-third of City facility roofs annually. They shall be triennially inspected and priority-ranked for repair, rehabilitation and replacement.

Account & Object	Total ALL Fiscal Years	Actual Prior Years	Budget FYE 2024	FYE 2025	FYE 2026	FYE 2027	FYE 2028	FYE 2029	Beyond 5 Years
46201 - DESIGN	\$0								
46001 LAND	\$0								
46701 UTILITIES	\$0								
46101 CONST	\$1,100,000	\$400,000	\$100,000	\$150,000	\$100,000	\$100,000	\$125,000	\$125,000	
46301 MATLS	\$0								
TOTAL	\$1,100,000	\$400,000	\$100,000	\$150,000	\$100,000	\$100,000	\$125,000	\$125,000	\$0

# : Expenditure Schedule Through Account 595540-46101 by Fiscal Year:

<b>a</b>	-
Operating	Impact:

General funds

Facilities Maintenance typically receives 5-10 roof leak calls per rain event. This project will establish a long-term roof program to proactively address roof repairs, rehabilitations and replacements. The request is substantially higher than usual for a new program of this type but the overall condition of City facility roofs is lacking in a geographical area prone to extreme weather events.

This Project Needs Assistance From:	Bldg Maint		Pub Wks	Utils	Parks
Reimbursable Account?					
Is This Project Funded From More Tha	n One Sourc	e? No	If Yes	s, Please Sp	pecify

\*Project includes multiple city funds or State and Federal funds.

High

Which Sources:



Project Title:	Facility Maintenance HVAC Improvement	Project Type:	Buildings and Grounds
Project Category:	Grounds and Buildings	Project Number:	EF1003
Department:	Parks and Recreation-Facilities	Account Number:	50595540
Manager:	Lance Harper	Begin & End Dates:	7/1/2024 <sub>To</sub> 6/30/2025
Ward(s):	ALL	Life Expectancy:	20 years

# **Detailed Project Description:**

This project repairs, rehabilitates and replaces Heating, Ventilation and Air Conditioning (HVAC) systems and components throughout City facilities that have exceeded their projected lifecycle, have high-volume failures, elevated criticality to the City's mission and/or "hard broke" assets. These projects shall be performed by City Staff trades workers or third-party contractors to achieve efficient and economical conclusion

# : Expenditure Schedule Through Account 50595540 **••** by Fiscal Year:

Account & Object	Total ALL Fiscal Years	Actual Prior Years	Budget FYE 2024	FYE 2025	FYE 2026	FYE 2027	FYE 2028	FYE 2029	Beyond 5 Years
46201 - DESIGN	\$0								
46001 LAND	\$0								
46701 UTILITIES	\$0								
46101 CONST	\$450,000			\$100,000	\$75,000	\$75,000	\$100,000	\$100,000	
46301 MATLS	\$0								
TOTAL	\$450,000	\$0	\$0	\$100,000	\$75,000	\$75,000	\$100,000	\$100,000	\$0

Operating	Impact
Operating	Impact.

General Funds

 The summer of 2022 exposed notable vulnerabilities to the City's aging HVAC assets, inadequate resources to address hi-volume failures and the lack of a codified asset life-cycle replacement strategy. Facilities Maintenance is in the process of auditing and assessing more than 500 City HVAC assets and contrasting their condition and service life to American Society of Heating, Refrigerating and Air-Conditioning Engineers life-cycle criteria. The objective of this program is to forecast and program asset rehabilitation or replacements across the enterprise, in a manner that the investment is smooth and distributed versus turbulent and costly.

 This Project Needs Assistance From:
 Bldg Maint
 IT
 Pub Wks
 Utils
 Parks

 Reimbursable Account?
 If Van. Plagen Specify

# Is This Project Funded From More Than One Source? No

High

\*Project includes multiple city funds or State and Federal funds.

If Yes, Please Specify Which Sources:



Project Title:	Facilities LED Lighting	Project Type:	Maintenance of Existing Facilities
Project Category:	Parks and Recreation	Project Number:	EF1004
Department:	Facilities Maintenance	Account Number:	50595540-46101
Manager:	Lance Harper	Begin & End Dates:	7/1/2024 <sub>To</sub> 7/30/2025
Ward(s):		Life Expectancy:	6-12

# **Detailed Project Description:**

This is an annually occurring project that was put in place several years ago. This fund was first used to change out older style florescent light fixtures to the T100 style then transitioned into retro-fitting of LED light fixtures. There are still many city buildings that have Florescent tube light fixtures.

Replacing fluorescent lights and fixtures with LED fixtures provide many positive results. They are more energy efficient and convert most of their energy into light, not heat, They last longer and require less frequent replacement. (most come with 6 year replacement warranty) They are safer and do not contain any toxic materials or emit UV rays. They are brighter and more omniderectional, providing even and consistent illumination.

Account & Object	Total ALL Fiscal Years	Actual Prior Years	Budget FYE 2024	FYE 2025	FYE 2026	FYE 2027	FYE 2028	FYE 2029	Beyond 5 Years
46201 - DESIGN	\$0								
46001 LAND	\$0								
46701 UTILITIES	\$0								
46101 CONST	\$0								
46301 MATLS	\$135,000			\$25,000	\$25,000	\$25,000	\$30,000	\$30,000	
TOTAL	\$135,000	\$0	\$0	\$25,000	\$25,000	\$25,000	\$30,000	\$30,000	\$0

# : Expenditure Schedule Through Account 50595540-46101 by Fiscal Year:

Operating	Impact:
Operating	Impact:

Fund(s) Impacted

A majority of the City facilities are powered by C rebates. These are instant rebates at the time of be from a 20% to a 70% savings. We see on av	of purchase	of the fixtu	ire (s). The savings per fixture car
This Project Needs Assistance From:     Bldg Maint     IT	T Pub Wks	Utils	Parks
Reimbursable Account?			
Is This Project Funded From More Than One Source? 1	NO	es, Please Spe	,

84

\*Project includes multiple city funds or State and Federal funds.

High



Project Title:	Capital Plumbing Replacement	Project Type:	Parks & Recreation
Project Category:	Building and Grounds	Project Number:	EF1008
Department:	Parks and Recreation	Account Number:	50595540
Manager:	Lance Harper	Begin & End Dates:	7/1/2023 To 6/30/2028
Ward(s):	All	Life Expectancy:	15-20 Years

### **Detailed Project Description:**

This project repairs, rehabilitates and replaces plumbing systems that have exceeded their projected lifecycle, have high-volume failures, elevated criticality to the City's mission and/or "hard broke" assets. These projects shall be inspected, coordinated and performed by City Staff workers or third-party contractors to achieve efficient and economical conclusion. A portion of this project funding shall be allocated to achieve Hot-water and boiler inspections for all of City facility hot-water and boilers annually as required by the state of Oklahoma department of Labor. They shall be priority-ranked for repair, rehabilitation and replacement.

: Expenditure Sc	hedule Thre	ough Accou	nt 50595540	by F	Fiscal Year:				
Account & Object	Total ALL Fiscal Years	Actual Prior Years	Budget FYE 2024	FYE 2025	FYE 2026	FYE 2027	FYE 2028	FYE 2029	Beyond 5 Years
46201 - DESIGN	\$0								
46001 LAND	\$0								
46701 UTILITIES	\$0								
46101 CONST	\$195,000	\$25,000	\$25,000	\$25,000	\$25,000	\$25,000	\$35,000	\$35,000	
46301 MATLS	\$0								
TOTAL	\$195,000	\$25,000	\$25,000	\$25,000	\$25,000	\$25,000	\$35,000	\$35,000	\$0

Opera	ting	Imp	act:
Opera		mp	

General Fund

Facilities Maintenance receives >2,000 calls throughout the year. This project will establish a long-term plumbing capital improvement program to proactively hot water heaters and other large plumbing repairs, rehabilitations and replacements. The request is for a new capital account of this type for plumbing. As we recently learned some of the hot water heaters in the high efficiency buildings have considerably high cost for replacement and would like to have the funds available for proactive hot water heater replacement and plumbing upgrades for buildings in need. Bldg Maint Pub Wks Utils Parks IT This Project Needs Assistance From: **Reimbursable Account?** 

#### Is This Project Funded From More Than One Source? No

\*Project includes multiple city funds or State and Federal funds.

High

If Yes, Please Specify Which Sources:



Project Title:	Library back up battery replacement	Project Type:	Buildings and Grounds
Project Category:	Building and Grounds	Project Number:	
Department:	Parks and Recreations -Facilities	Account Number:	
Manager:	Lance Harper	Begin & End Dates:	7/1/2024 <sub>To</sub> 6/30/2025
Ward(s):		Life Expectancy:	5 years

## **Detailed Project Description:**

Central Library and East Library have battery back up electrical systems. The life of the batteries in these systems is 5-7 years. At this time East library batteries are over 7 years old and Central Library is coming up on 5 years old. These batteries are showing a fault alarm on both libraries.

## : Expenditure Schedule Through Account by Fiscal Year:

Account & Object	Total ALL Fiscal Years	Actual Prior Years	Budget FYE 2024	FYE 2025	FYE 2026	FYE 2027	FYE 2028	FYE 2029	Beyond 5 Years
46201 - DESIGN	\$0								
46001 LAND	\$0								
46701 UTILITIES	\$0								
46101 CONST	\$0								
46301 MATLS	\$15,000			\$15,000					
TOTAL	\$15,000	\$0	\$0	\$15,000	\$0	\$0	\$0	\$0	\$0

**Operating Impact:** 

Fund General

The batteries and systems are currently in "default" mode. Future maintenance of these will fall
under the generator technicians duties which will help lengthen the life of the batteries to their full
potential.

This Project Needs Assistance From:	Bldg Maint	IT	Pub Wks	Utils	Parks
Reimbursable Account?					
Is This Project Funded From More Tha	n One Sourc	e? No		s, Please Sp	pecify

\*Project includes multiple city funds or State and Federal funds.

High

Which Sources:



Project Title:	Library furniture replacement	Project Type:	Parks & Recreation
Project Category:	Building and grounds	Project Number:	
Department:	Parks and Recreation Facilities	Account Number:	
Manager:	Lance Harper	Begin & End Dates:	7/1/2024 <sub>To</sub> 6/30/2029
Ward(s):	7	Life Expectancy:	10 years

## **Detailed Project Description:**

East Library was a LEED project build completed approximately ten years ago. The furniture inside the library is the original furniture. This library, along with Central Library are used on a daily basis and have see a high number of patrons throughout the year. The libraries also host to educational, art and reading classes, they also host numerous programs and meetings. The libraries are a vital part of the City of Norman. The furniture within these buildings are starting to show their age. By starting a revolving replacement program for the furniture in these two buildings it will allow these two beautiful buildings to be inviting, clean and with safe, functional seating. The replacement of furniture will be based on usage, condition and safety.

: Expenditure Sc	Schedule Through Account			by Fiscal Year:					
Account & Object	Total ALL Fiscal Years	Actual Prior Years	Budget FYE 2024	FYE 2025	FYE 2026	FYE 2027	FYE 2028	FYE 2029	Beyond 5 Years
46201 - DESIGN	\$0								
46001 LAND	\$0								
46701 UTILITIES	\$0								
46101 CONST	\$0								
46301 MATLS	\$250,000			\$50,000	\$50,000	\$50,000	\$50,000	\$50,000	
TOTAL	\$250,000	\$0	\$0	\$50,000	\$50,000	\$50,000	\$50,000	\$50,000	\$0

<b>Operating Impact:</b>	High		General	Funds				
This Project Needs A	ssistance From:	Bldg Maint	IT	Pub Wks	Utils	Parks		
Reimbursable Accou	nt?							
Is This Project Funded			<u>ce?</u> No		, Please Sj h Sources	•		

Project Title:	City Hall flooring renovation	Project Type:	Buildings and Grounds
Project Category:	Parks and Recreation	Project Number:	
Department:	Facilities	Account Number:	
Manager:	Lance Harper	Begin & End Dates:	7/1/2024 <sub>To</sub> 6/30/2025
Ward(s):		Life Expectancy:	

## **Detailed Project Description:**

The tile floors throughout City Hall are in need of updating and renovation. The main hallways and bathrooms tile floors would be removed and replaced. There are currently several broken tiles, worn tiles and mis-matched tiles throughout the building. This project would improve the appearance of the flooring to the public and provide flooring with a lifespan of 15-20 years.

## : Expenditure Schedule Through Account by Fiscal Year:

Account & Object	Total ALL Fiscal Years	Actual Prior Years	Budget FYE 2024	FYE 2025	FYE 2026	FYE 2027	FYE 2028	FYE 2029	Beyond 5 Years
46201 - DESIGN	\$0								
46001 LAND	\$0								
46701 UTILITIES	\$0								
46101 CONST	\$210,000			\$210,000					
46301 MATLS	\$0								
TOTAL	\$210,000	\$0	\$0	\$210,000	\$0	\$0	\$0	\$0	\$0

**Operating Impact:** 

High

Fund(s) Impacted

This is a project that will get City Hall in the same condition as other campus buildings that have gone through major renovations.							
This Project Needs Assistance From:	Bldg Maint	IT	Pub Wks	Utils	Parks		
Reimbursable Account?							
s This Project Funded From More Than One Source? No If Yes, Please Specify Which Sources:							



Project Title:	Westwood Golf & Tennis Shops Project	Project Type:	Parks & Recreation
Project Category:	Parks and Recreation	Project Number:	EF
Department:	Parks & Recreation	Account Number:	50-
Manager:	James Briggs	Begin & End Dates:	7/1/2024 To 6/30/2025
Ward(s):	8	Life Expectancy:	25 years

#### **Detailed Project Description:**

Although there have been recent construction projects for the Westwood Family Aquatics Center and Westwood Tennis Indoor Facility, there has not been any recent project to address the maintenance of the pro shop facilities for Golf and Tennis at the park. Combined with this, is the damage each facility received in 2021 from a series of hail storms at the park. The Mansard roof on the golf pro shop (the nearly vertical metal roof fascia that extends down on the edge of the covered walkways around the building) sustained significant damage to the paint from all of the impact; plus there are areas of the fascia and ceiling of the covered walkways that have been damaged over the years that need repair. There are also several windows in the golf shop that need to be re-sealed and then re-painted after repair. Also, the interior of the tennis shop needs to be painted and have it's floors re-sealed after a decade of heavy use, since the shop was expanded through a combination of donated funds and city funds. This project is part of the Existing Facility Maintenance Project category for all city of Norman properties. The Aquatic Center was built in 2017, and only needed minor hail damage repair after the 2021 storms. All interior surfaces inside the aquatics facility are in good shape. All facilities at Westwood will receive constant evaluation to insure they are maintained at the level of appearance and service that citizens expect.

eyond 5 Years
uild nev ;



Project Title:	Emergency projects & contingency	Project Type:	Buildings and Grounds
Project Category:	Parks and Recreation	Project Number:	
Department:	Facilities	Account Number:	
Manager:	Lance Harper	Begin & End Dates:	7/1/2024 <sub>To</sub> 6/30/2025
Ward(s):	All	Life Expectancy:	5 years

## **Detailed Project Description:**

This funding would be used for emergency situations, for example the recent pipe freezing and damage to the Development Center. The funds could also be used when a project runs over budget because of unforeseen circumstances or prices increases. Many Capitol improvements projects are priced 4-8 months before the work will start. Many times the increase in material has pushed a project over the original project budget amount. This fund, with the approval of the City Manager, would be used for any short comings in a project or in case of a emergency project.

: Expenditure Schedule Through Account by Fiscal Year:									
Account & Object	Total ALL Fiscal Years	Actual Prior Years	Budget FYE 2024	FYE 2025	FYE 2026	FYE 2027	FYE 2028	FYE 2029	Beyond 5 Years
46201 - DESIGN	\$0								
46001 LAND	\$0								
46701 UTILITIES	\$0								
46101 CONST	\$241,877			\$241,877					
46301 MATLS	\$0								
TOTAL	\$241,877	\$0	\$0	\$241,877	\$0	\$0	\$0	\$0	\$0
Operating Impa	Operating Impact: High Fund(s) Impacted								
Emergency funds to be used on projects that have unforeseen cost increases and for emergency projects, all funds used must be approved by the City Manager.									
This Project Ne	eds Assistar	nce From:	Bldg Maint	IT P	ub Wks U	Jtils Par	rks		
<u>Reimbursable A</u>	Reimbursable Account?								
Is This Project Funded From More Than One Source? No									

\*Project includes multiple city funds or State and Federal funds.

Which Sources:



Project Title:	ODOT Audit Adjustment	Project Type:	Transportation w/ St or Fedl Funds
Project Category:	Engineering	Project Number:	TR0068
Department:	Public Works	Account Number:	50595535
Manager:	Scott Sturtz	Begin & End Dates:	1/1/2009 To
Ward(s):	All	Life Expectancy:	N/A

## **Detailed Project Description:**

In January 2009, Council adopted a new policy involving the creation of a project account called the ODOT Audit Adjustment Account with \$100,000 dedicated to payment of ODOT final invoices. The intent of the policy was to replenish the account each budget year up to the balance of \$100,000. Establishing this account, creates a process for all pending project accounts to be closed and the remaining project funds transferred back to the Capital Fund balance to be available for other projects. Since ODOT's final audit process takes three to seven years to complete, it was felt this process would free up the unencumbered project funds more quickly.

: Expenditure Sc	<u>hedule Thr</u>	ough Accou	nt 50595535	by F	Fiscal Year:				
Account & Object	Total ALL Fiscal Years	Actual Prior Years	Budget FYE 2024	FYE 2025	FYE 2026	FYE 2027	FYE 2028	FYE 2029	Beyond 5 Years
46201 - DESIGN	\$0								
46001 LAND	\$0								
46701 UTILITIES	\$0								
46101 CONST	\$2,200,000	\$1,500,000	\$100,000	\$100,000	\$100,000	\$100,000	\$100,000	\$100,000	\$100,000
46301 MATLS	\$0								
TOTAL	\$2,200,000	\$1,500,000	\$100,000	\$100,000	\$100,000	\$100,000	\$100,000	\$100,000	\$100,000

<b>Operating Impact:</b>	Negligible		Fund(s)	Impacted				
No operating im	pacts.							
This Project Needs A	ssistance From:	Bldg Maint	IT	Pub Wks	Utils	Parks		
Reimbursable Accou	nt?							
s This Project Funded	l From More Tha	n One Sou	rce? No		s, Please Sj h Sources	•		

\*Project includes multiple city funds or State and Federal funds.



Project Title:	36th Ave NW & Tecumseh Road	Project Type:	Transportation w/ St or Fedl Funds
Project Category:	Intersection, and Traffic signal Modification	Project Number:	TR0108
Department:	Public Works	Account Number:	50590079
Manager:	Paul D'Andrea	Begin & End Dates:	2/1/2012 To 12/1/2026
Ward(s):	8	Life Expectancy:	20 Years

#### **Detailed Project Description:**

The project adds an additional left turn lane for westbound traffic on Tecumseh Road turning south onto 36th Avenue NW.

Traffic impact fees totaling \$204,994.80 are available and ready to be transferred into this project for construction.

#### : Expenditure Schedule Through Account 50590079 by Fiscal Year:

Account & Object	Total ALL Fiscal Years	Actual Prior Years	Budget FYE 2024	FYE 2025	FYE 2026	FYE 2027	FYE 2028	FYE 2029	Beyond 5 Years
46201 - DESIGN	\$79,165	\$79,165							
46001 LAND	\$100,000		\$100,000						
46701 UTILITIES	\$0								
46101 CONST	\$204,995			\$204,995					
46301 MATLS	\$0								
TOTAL	\$384,160	\$79,165	\$100,000	\$204,995	\$0	\$0	\$0	\$0	\$0

<b>Operating Impact:</b>	Negligible		Fund(s) Impacted					
\$5,000 per year for electricity and preventive maintenance.								
Federal funds through <i>i</i>	ACOG to pay for 80	)% of the cons	truction c	cost will be re	equested in	the coming years.		
This Project Needs A	ssistance From:	Bldg Maint	IT	Pub Wks	Utils	Parks		
<u>Reimbursable Accou</u>	nt?							
Is This Project Funded	l From More Tha	n One Source	e? Yes		, Please Sp h Sources:	pecify City funds and Federal Funds		



Project Title:	36th Ave W & Porter/Classen Wayfinding	Project Type:	Transportation City Funding Only
Project Category:	Signage	Project Number:	TR0114
Department:	Public Works	Account Number:	50599611
Manager:	David Riesland	Begin & End Dates:	7/1/2017 To 6/30/2025
Ward(s):	1, 3, 4, 5, 6, 7, and 8	Life Expectancy:	10 Years

#### **Detailed Project Description:**

This project implements the Wayfinding Plan recommendations for Phase 4 touching 36th Avenue West and the Porter Avenue/Classen Boulevard corridor.

## : Expenditure Schedule Through Account 50599611 by Fiscal Year:

Account & Object	Total ALL Fiscal Years	Actual Prior Years	Budget FYE 2024	FYE 2025	FYE 2026	FYE 2027	FYE 2028	FYE 2029	Beyond 5 Years
46201 - DESIGN	\$160,000	\$80,000	\$40,000	\$40,000					
46001 LAND	\$0								
46701 UTILITIES	\$0								
46101 CONST	\$780,000	\$380,000	\$200,000	\$200,000					
46301 MATLS	\$0								
TOTAL	\$940,000	\$460,000	\$240,000	\$240,000	\$0	\$0	\$0	\$0	\$0

Operating	Impact:
o per weining	

Negligible

General Fund

\$3,000 per year for sign maintenance. Phase 1 was completed in FYE 22, Phase 2 in FYE
23, and Phase 3 in FYE 24 from the City's Adopted Wayfinding Plan.

This Project Needs Assistance From:	Bldg Maint	IT	Pub Wks	Utils	Parks
Reimbursable Account?					
Is This Project Funded From More Tha		s, Please Sj :h Sources			



Project Title:	SH-9 Multimodal Path 48th to 72nd Ave	Project Type:	Transportation w/ St or Fedl Funds
Project Category:	Multimodal Path	Project Number:	TR0125
Department:	Public Works	Account Number:	50596688
Manager:	Jami Short	Begin & End Dates:	7/1/2023 To 12/31/2024
Ward(s):	5	Life Expectancy:	10 Years

#### **Detailed Project Description:**

Design and construct two miles of multimodal path along the north side of State Highway 9 from 48th Avenue SE to 72nd Avenue SE. Grants to pay 80% of the construction cost have been secured. Council has approved a funding agreement with ODOT for this project.

#### : Expenditure Schedule Through Account 50596688 by Fiscal Year:

Account & Object	Total ALL Fiscal Years	Actual Prior Years	Budget FYE 2024	FYE 2025	FYE 2026	FYE 2027	FYE 2028	FYE 2029	Beyond 5 Years
46201 - DESIGN	\$223,162		\$223,162						
46001 LAND	\$0								
46701 UTILITIES	\$0								
46101 CONST	\$529,492			\$529,492					
46301 MATLS	\$0								
TOTAL	\$752,654	\$0	\$223,162	\$529,492	\$0	\$0	\$0	\$0	\$0

<b>Operating Impact:</b>	Negligible		General	Fund				
\$2,500 per year i	n path mainte	enance.						
This Project Needs As	ssistance From:	Bldg Maint	IT	Pub Wks	Utils	Parks		
Reimbursable Accour	<u>nt?</u>							
Is This Project Funded From More Than One Source? No *Project includes multiple city funds or State and Federal funds.					s, Please Sp h Sources:	•		

Project Title:	Community/Neighborhood Improvements	Project Type:	Maintenance of Existing Facilities
Project Category:	Community/Neighborhood Improvements	Project Number:	CD0001
Department:	Planning and Community Development	Account Number:	50593373-46101
Manager:	Lisa Krieg	Begin & End Dates:	7/1/2024 <sub>To</sub> 6/30/2025
Ward(s):	4	Life Expectancy:	

#### **Detailed Project Description:**

Infrastructure projects identified within neighborhoods in the Core Area. FYE25 efforts will concentrate in leveraging funds from the CDBG Program within the established CDBG Target Area. Activities may include but not limited to sidewalk construction, lighting, tree planting, small drainage projects, and street improvements.

## : Expenditure Schedule Through Account 50593373-46101 by Fiscal Year:

Account & Object	Total ALL Fiscal Years	Actual Prior Years	Budget FYE 2024	FYE 2025	FYE 2026	FYE 2027	FYE 2028	FYE 2029	Beyond 5 Years
46201 - DESIGN	\$0								
46001 LAND	\$0								
46701 UTILITIES	\$0								
46101 CONST	\$1,140,139	\$540,139	\$100,000	\$100,000	\$100,000	\$100,000	\$100,000	\$100,000	
46301 MATLS	\$0								
TOTAL	\$1,140,139	\$540,139	\$100,000	\$100,000	\$100,000	\$100,000	\$100,000	\$100,000	\$0

Operating Impact:

Negligible

Fund(s) Impacted

\$100,000 has been budgeted annually since 2008 with the exception of FYE16, FYE17, FYE18 and FYE19. Additional funding provided by this project for Campus Corner Improvements in FYE22.							
This Project Needs Assistance From:	Bldg Maint	IT	Pub Wks	Utils	Parks		
Reimbursable Account?							
Is This Project Funded From More Tha		, Please Sp n Sources:	•				



Project Title:	Driveway Repair Program	Project Type:	Transportation City Funding Only
Project Category:	General Maintenance	Project Number:	SC0659
Department:	Public Works	Account Number:	50593370-46101
Manager:	Scott Sturtz	Begin & End Dates:	7/1/2024 <sub>To</sub> 6/30/2025
Ward(s):	4,7 & 8	Life Expectancy:	20 Years

## **Detailed Project Description:**

This program is to repair hazardous, deteriorated or non existing driveways in "Core Norman" and "Historic Norman" areas, meeting the criteria and procedures defined in the program policy and application packet. All inquiries regarding replacement of driveways will be directed to the Engineering Assistant.

## : Expenditure Schedule Through Account 50593370-46101 by Fiscal Year:

Account & Object	Total ALL Fiscal Years	Actual Prior Years	Budget FYE 2024	FYE 2025	FYE 2026	FYE 2027	FYE 2028	FYE 2029	Beyond 5 Years
46201 - DESIGN	\$0								
46001 LAND	\$0								
46701 UTILITIES	\$0								
46101 CONST	\$352,033	\$282,033	\$10,000	\$10,000	\$10,000	\$10,000	\$10,000	\$10,000	\$10,000
46301 MATLS	\$0								
TOTAL	\$352,033	\$282,033	\$10,000	\$10,000	\$10,000	\$10,000	\$10,000	\$10,000	\$10,000

<b>Operating Impact:</b>	Positive		General	Fund				
Will improve peo	destrian, drive	way acce	ss and	safety.				
This Project Needs A	ssistance From:	Bldg Maint	IT	Pub Wks	Utils	Parks	 	
Reimbursable Accou	<u>nt?</u>							
Is This Project Funder *Project includes multiple c			<u>ce?</u> No		, Please Sj h Sources			



Project Title:	ADA Sidewalk Compliance Audit/Repair	Project Type:	Transportation City Funding Only
Project Category:	2018 Transition Plan	Project Number:	TC0038
Department:	Public Works	Account Number:	50592206
Manager:	Steve Guizzo	Begin & End Dates:	7/1/2018 To
Ward(s):	All	Life Expectancy:	20 Years

## **Detailed Project Description:**

In the 2018 Kimley-Horn Self Evaluation and Transition Plan, 2020 McIntosh Evaluation and the 2021 Transit Transition Plan, it is noted that there were \$6,929,987.00 in deficiencies identified. In order to remediate these deficiencies and make Norman a more inclusive City, there is the need to secure, \$340,651.00 per year for the next 20 years. An Addendum to the 2018 Transition Plan was completed in 2021 with the addition of the 2021 Transit Transition Plan that totaled \$86,214.00, which was included in funding in FYE 2023. Additional ADA evaluations are ongoing throughout the City of Norman including 58 parks, 52 existing buildings and over 700 miles of infrastructure consisting of sidewalks, signalized intersections and non-signalized intersections.

: Expenditure Sc	hedule Thr	ough Accou	nt 50592206	by F	iscal Year:				
Account & Object	Total ALL Fiscal Years	Actual Prior Years	Budget FYE 2024	FYE 2025	FYE 2026	FYE 2027	FYE 2028	FYE 2029	Beyond 5 Years
46201 - DESIGN	\$0								
46001 LAND	\$0								
46701 UTILITIES	\$0								
46101 CONST	\$3,482,000	\$1,382,000	\$300,000	\$300,000	\$300,000	\$300,000	\$300,000	\$300,000	\$300,000
46301 MATLS	\$0								
TOTAL	\$3,482,000	\$1,382,000	\$300,000	\$300,000	\$300,000	\$300,000	\$300,000	\$300,000	\$300,000

<b>Operating Impact:</b>	Positive		Fund(s) I	mpacted				
This Project Needs As	ssistance From:	Bldg Maint		Pub Wks	Utils	Parks		
Reimbursable Accour	<u>nt?</u>							
Is This Project Funded *Project includes multiple ci			<u>rce?</u> No		s, Please Sj h Sources			



Project Title:	Regional Transportation Authority	Project Type:	Transportation City Funding Only
Project Category:	Other - Special Traffic Improvement	Project Number:	TC0047
Department:	Public Works	Account Number:	50593391
Manager:	Taylor Johnson	Begin & End Dates:	7/1/2024 To 6/30/2025
Ward(s):	All	Life Expectancy:	10+ years

### **Detailed Project Description:**

This project will support the Regional Transportation Authority (RTA) of Central Oklahoma as it continues to study and plan for intercity public transportation services in the Oklahoma City Metropolitan Area. Since forming in 2019, the RTA has adopted a Transit System Plan, completed the alternative analysis for the corridors (North/South and East), and selected an alternative for each. The RTA is also studying a West and Airport Corridor. Work continues by the RTA's contractors to finalize what improvements need to be made to construct the system and thus produce plans and cost estimates for the North/South and East Corridors. This will lead to a proposed ballot initiative in the near future to the region's voters to approve the local funding mechanism to construct and operate the system. Federal funding would also be pursued to compliment the regional local funding.

: Expenditure Schedule Through Account 50593391 by Fiscal Year:									
Account & Object	Total ALL Fiscal Years	Actual Prior Years	Budget FYE 2024	FYE 2025	FYE 2026	FYE 2027	FYE 2028	FYE 2029	Beyond 5 Years
46201 - DESIGN	\$1,370,865	\$591,849	\$348,950	\$215,033	\$215,033				
46001 LAND	\$0								
46701 UTILITIES	\$0								
46101 CONST	\$0								
46301 MATLS	\$0								
TOTAL	\$1,370,865	\$591,849	\$348,950	\$215,033	\$215,033	\$0	\$0	\$0	\$0

<b>Operating Impact:</b>	Negligible		General	Fund				
This Project Needs A	ssistance From:	Bldg Maint	IT	Pub Wks	Utils	Parks		
Reimbursable Accou	nt?							
Is This Project Funded *Project includes multiple c			<u>:ce?</u> No		, Please Sp h Sources			



Project Title:	Sidewalk Horizontal Saw Cut Program	Project Type:	Transportation City Funding Only
Project Category:	General Maintenance	Project Number:	TC0155
Department:	Public Works	Account Number:	50594407-46101
Manager:	Scott Sturtz	Begin & End Dates:	7/1/2024 <sub>To</sub> 6/30/2025
Ward(s):	All	Life Expectancy:	20 Years

## Detailed Project Description:

This project locates non-ADA compliant sidewalks and makes minor repairs and identifies locations for larger repairs. This project leverages horizontal saw cutting technology to eliminate trip hazards less than two inches in height, which is 70% more cost-effective than conventional repair by replacement of concrete method. Specific project areas will be selected by City Staff based on density of hazards which can be remedied via horizontal saw cutting methods and submit the proposal to City Council for approval. City staff will source a contractor to perform work based on a cost per inch-feet of cuts and direct work up to the budget amount.

Account & Object	Total ALL Fiscal Years	Actual Prior Years	Budget FYE 2024	FYE 2025	FYE 2026	FYE 2027	FYE 2028	FYE 2029	Beyond 5 Years
46201 - DESIGN	\$0								
46001 LAND	\$0								
46701 UTILITIES	\$0								
46101 CONST	\$720,000	\$440,000	\$40,000	\$40,000	\$40,000	\$40,000	\$40,000	\$40,000	\$40,000
46301 MATLS	\$0								
TOTAL	\$720,000	\$440,000	\$40,000	\$40,000	\$40,000	\$40,000	\$40,000	\$40,000	\$40,000

## : Expenditure Schedule Through Account <sup>50594407-46101</sup> by Fiscal Year:

Operating Impact:			General	Fullu				
Will improve ped	lestrian acces	s and pul	olic saf	ety.			 	
This Project Needs A	ssistance From:	Bldg Maint	IT	Pub Wks	Utils	Parks		
Reimbursable Accourt	nt?							
ls This Project Funded			<u>ce?</u> No		s, Please Sp h Sources			

Conorol Eurod

\*Project includes multiple city funds or State and Federal funds.

Docitivo



Project Title:	Monument Signs	Project Type:	Transportation City Funding Only
Project Category:	Signage	Project Number:	TC0158
Department:	Public Works	Account Number:	50596688
Manager:	David Riesland	Begin & End Dates:	12/1/2023 To 6/30/2025
Ward(s):	All	Life Expectancy:	10 Years

## **Detailed Project Description:**

Study and implement monument signage, in conjunction with our stakeholders, at various locations throughout the City.

#### : Expenditure Schedule Through Account 50596688 by Fiscal Year:

Account & Object	Total ALL Fiscal Years	Actual Prior Years	Budget FYE 2024	FYE 2025	FYE 2026	FYE 2027	FYE 2028	FYE 2029	Beyond 5 Years
46201 - DESIGN	\$175,000		\$175,000						
46001 LAND	\$25,000			\$25,000					
46701 UTILITIES	\$0								
46101 CONST	\$200,000			\$200,000					
46301 MATLS	\$0								
TOTAL	\$400,000	\$0	\$175,000	\$225,000	\$0	\$0	\$0	\$0	\$0

<b>Operating Impact:</b>	Negligible	G	eneral F	und				
\$2,500 per year	for sign maint	enance						
This Project Needs A	ssistance From:	Bldg Maint	IT	Pub Wks	Utils	Parks		
Reimbursable Accourt	<u>nt?</u>							
Is This Project Funded			<u>?</u> No		, Please Sp h Sources:	ecify		
*Project includes multiple ci	ty funds or State and I	Federal funds.		100				



Project Title:	Traffic Calming	Project Type:	Transportation City Funding Only
Project Category:	Traffic Control Improvement	Project Number:	TC0230
Department:	Public Works	Account Number:	50590073-46101
Manager:	Jami Short	Begin & End Dates:	12/1/2003 To 6/30/2029
Ward(s):	All	Life Expectancy:	20 Years

## **Detailed Project Description:**

This project provides traffic calming devices (ie. speed humps, traffic circles, chicanes, etc.) along major residential collector streets with a documented speeding project. This project can also support passive traffic calming devices (ie. speed feedback speed limit signs, etc.).

## : Expenditure Schedule Through Account 50590073-46101 by Fiscal Year:

Account & Object	Total ALL Fiscal Years	Actual Prior Years	Budget FYE 2024	FYE 2025	FYE 2026	FYE 2027	FYE 2028	FYE 2029	Beyond 5 Years
46201 - DESIGN	\$0								
46001 LAND	\$0								
46701 UTILITIES	\$0								
46101 CONST	\$2,500,956	\$1,950,956	\$50,000	\$50,000	\$50,000	\$50,000	\$50,000	\$50,000	\$250,000
46301 MATLS	\$0								
TOTAL	\$2,500,956	\$1,950,956	\$50,000	\$50,000	\$50,000	\$50,000	\$50,000	\$50,000	\$250,000

<b>Operating Impact:</b>	Negligible		General F	Fund				
\$3,000 per year	for sign and p	avement r	markin	g mainte	nance.			
This Project Needs A	ssistance From:	Bldg Maint	IT	Pub Wks	Utils	Parks		
Reimbursable Accou	nt?							
Is This Project Funded *Project includes multiple c			_		, Please Sp h Sources:	•		



Project Title:	Sidewalk Accessibility	Project Type:	Transportation w/ St or Fedl Funds
Project Category:	General Maintenance	Project Number:	TC0238
Department:	Public Works	Account Number:	50593316-46101
Manager:	Scott Sturtz	Begin & End Dates:	7/1/2024 <sub>To</sub> 6/30/2025
Ward(s):	All	Life Expectancy:	20 Years

## **Detailed Project Description:**

This program is to provide wheelchair ramps, curb cuts and accessible routes where none exist and rebuild existing ramps that do not comply with the ADA guidelines. With input from residents and neighborhood programs, City staff will select appropriate locations and purpose to City Council.

## : Expenditure Schedule Through Account 50593316-46101 by Fiscal Year:

Account & Object	Total ALL Fiscal Years	Actual Prior Years	Budget FYE 2024	FYE 2025	FYE 2026	FYE 2027	FYE 2028	FYE 2029	Beyond 5 Years
46201 - DESIGN	\$0								
46001 LAND	\$0								
46701 UTILITIES	\$0								
46101 CONST	\$912,322	\$612,322	\$30,000	\$45,000	\$45,000	\$45,000	\$45,000	\$45,000	\$45,000
46301 MATLS	\$0								
TOTAL	\$912,322	\$612,322	\$30,000	\$45,000	\$45,000	\$45,000	\$45,000	\$45,000	\$45,000

<b>Operating Impact:</b>	Positive		General	Fund				
Will improve peo	lestrian acces	s and put	olic saf	ety.				
This Project Needs A	ssistance From:	Bldg Maint	IT	Pub Wks	Utils	Parks	 	
Reimbursable Accou	<u>nt?</u>							
Is This Project Funded *Project includes multiple c			<u>:e?</u> No		, Please Sj h Sources			



Project Title:	Sidewalk Program for Schools & Arterials	Project Type:	Transportation w/ St or FedI Funds
Project Category:	General Maintenance	Project Number:	TC0249
Department:	Public Works	Account Number:	50593317-46101
Manager:	Scott Sturtz	Begin & End Dates:	7/1/2024 <sub>To</sub> 6/30/2025
Ward(s):	All	Life Expectancy:	20 Years

## **Detailed Project Description:**

This project constructs and repairs sidewalks adjacent to schools and along arterial roads with heavy pedestrian traffic and inadequate paths.

## : Expenditure Schedule Through Account 50593317-46101 by Fiscal Year:

Account & Object	Total ALL Fiscal Years	Actual Prior Years	Budget FYE 2024	FYE 2025	FYE 2026	FYE 2027	FYE 2028	FYE 2029	Beyond 5 Years
46201 - DESIGN	\$0								
46001 LAND	\$0								
46701 UTILITIES	\$0								
46101 CONST	\$2,291,698	\$1,611,698	\$80,000	\$100,000	\$100,000	\$100,000	\$100,000	\$100,000	\$100,000
46301 MATLS	\$0								
TOTAL	\$2,291,698	\$1,611,698	\$80,000	\$100,000	\$100,000	\$100,000	\$100,000	\$100,000	\$100,000

<b>Operating Impact:</b>	Positive		General	Fund				
Will improve peo	destrian acces	ss and put	olic saf	ety.				
This Project Needs A	ssistance From:	Bldg Maint	IT	Pub Wks	Utils	Parks		
<u>Reimbursable Accou</u>	nt?							
Is This Project Funder			<u>ce?</u> No		s, Please Sj h Sources			



Project Title:	Bridge Maintenance Program	Project Type:	Street Maintenance
Project Category:	General Maintenace	Project Number:	TC0254
Department:	Public Works	Account Number:	50596687
Manager:	Joseph Hill	Begin & End Dates:	7/1/2024 To 6/30/2025
Ward(s):	All	Life Expectancy:	20 Years

## **Detailed Project Description:**

The purpose and strategy of bridge maintenance and preservation program is to prolong the useful or service life of bridges, and forestall major repairs and replacement. This involves rehabilitation and preventative maintenance strategies, including sealing deck cracks, cutting back brush, patching deck spalls, removing silt buildup, removing debris and drifts, replacing expansion joints, placing rip rap, repairing spalling, scouring repair, erosion control and stabilization, and repairing structural members. Specific locations will be identified from the Biennial Bridge Inspection Report findings.

: Expenditure Scl	hedule Thre	ough Accou	nt 50596687	by F	iscal Year:				
Account & Object	Total ALL Fiscal Years	Actual Prior Years	Budget FYE 2024	FYE 2025	FYE 2026	FYE 2027	FYE 2028	FYE 2029	Beyond 5 Years
46201 - DESIGN	\$1,711,173	\$561,173	\$250,000	\$100,000	\$200,000	\$200,000	\$200,000	\$200,000	
46001 LAND	\$0								
46701 UTILITIES	\$0								
46101 CONST	\$6,149,847	\$1,299,847	\$750,000	\$900,000	\$800,000	\$800,000	\$800,000	\$800,000	
46301 MATLS	\$0								
TOTAL	\$7,861,020	\$1,861,020	\$1,000,000	\$1,000,000	\$1,000,000	\$1,000,000	\$1,000,000	\$1,000,000	\$0

<b>Operating Impact:</b>	High		Fund(s)	Impacted				
This Project Needs A	ssistance From:	Bldg Maint	IT	Pub Wks	Utils	Parks		
Reimbursable Accou	<u>nt?</u>							
Is This Project Funded			<u>ce?</u> No		, Please Sj h Sources	•		



Project Title:	Sidewalks and Trails	Project Type:	Transportation w/ St or Fedl Funds
Project Category:	General Maintenance	Project Number:	TC0262
Department:	Public Works	Account Number:	50591179-46101
Manager:	Scott Sturtz	Begin & End Dates:	7/1/2024 <sub>To</sub> 6/30/2025
Ward(s):	All	Life Expectancy:	20 Years

## Detailed Project Description:

This project addresses sidewalks and trails throughout the City which complement adopted plans, including the 2021 Greenbelt Master Plan, Bikeway Transportation Master Plan, Parks Master Plan, etc. City Staff will leverage a weighted scoring model for specific project locations and purpose to City Council for approval.

## <u>: Expenditure Schedule Through Account 50591179-46101</u> by Fiscal Year:

Account & Object	Total ALL Fiscal Years	Actual Prior Years	Budget FYE 2024	FYE 2025	FYE 2026	FYE 2027	FYE 2028	FYE 2029	Beyond 5 Years
46201 - DESIGN	\$0								
46001 LAND	\$0								
46701 UTILITIES	\$0								
46101 CONST	\$2,309,285	\$1,349,285	\$120,000	\$140,000	\$140,000	\$140,000	\$140,000	\$140,000	\$140,000
46301 MATLS	\$0								
TOTAL	\$2,309,285	\$1,349,285	\$120,000	\$140,000	\$140,000	\$140,000	\$140,000	\$140,000	\$140,000

<b>Operating Impact:</b>	Positive		General	Fund				
Will improve peo	lestrian acces	s and put	olic saf	ety.				
This Project Needs A	ssistance From:	Bldg Maint	IT	Pub Wks	Utils	Parks		
Reimbursable Accou	<u>nt?</u>							
Is This Project Funder *Project includes multiple c			: <u>e?</u> No		s, Please Sj h Sources			



Project Title:	Street Striping	Project Type:	Transportation City Funding Only
Project Category:	Traffic Control Maintenance	Project Number:	TC0270
Department:	Public Works	Account Number:	50594406-46101
Manager:	David Riesland	Begin & End Dates:	4/1/2017 To 6/30/2029
Ward(s):	All	Life Expectancy:	3 Years

## **Detailed Project Description:**

Continue to fund street striping city-wide.

## <u>: Expenditure Schedule Through Account 50594406-46101</u> by Fiscal Year:

Account & Object	Total ALL Fiscal Years	Actual Prior Years	Budget FYE 2024	FYE 2025	FYE 2026	FYE 2027	FYE 2028	FYE 2029	Beyond 5 Years
46201 - DESIGN	\$0								
46001 LAND	\$0								
46701 UTILITIES	\$0								
46101 CONST	\$1,850,000	\$750,000	\$100,000	\$100,000	\$100,000	\$100,000	\$100,000	\$100,000	\$500,000
46301 MATLS	\$0								
TOTAL	\$1,850,000	\$750,000	\$100,000	\$100,000	\$100,000	\$100,000	\$100,000	\$100,000	\$500,000

<b>Operating Impact:</b>	Negligible		General I	Fund				
Locations to be o	determined.							
This Project Needs A	ssistance From:	Bldg Maint	IT	Pub Wks	Utils	Parks	 	
Reimbursable Accou	<u>nt?</u>							
Is This Project Fundec	l From More Tha	n One Sour	ce? No		, Please Sp h Sources:	•		



Project Title:	Citywide Sidewalk Reconstruction	Project Type:	Transportation w/ St or Fedl Funds
Project Category:	General Maintenance	Project Number:	TC0273
Department:	Public Works	Account Number:	50590052-46101
Manager:	Scott Sturtz	Begin & End Dates:	7/1/2024 <sub>To</sub> 6/30/2025
Ward(s):	All	Life Expectancy:	20 Years

## **Detailed Project Description:**

This project repairs hazardous and deteriorated sidewalks, curbs and gutters city wide, specifically along high-traffic arterial roads where City assumes repair responsibility and in residential areas via property owner's participation in the Sidewalk & Curb Replacement Program (SCRPP), commonly referred to as the "50/50 Program". Participation in the SCRPP, requires a 50% property owner cost share of the city's estimate based on unit prices of the City's contractor.

## : Expenditure Schedule Through Account <sup>50590052-46101</sup> by Fiscal Year:

Account & Object	Total ALL Fiscal Years	Actual Prior Years	Budget FYE 2024	FYE 2025	FYE 2026	FYE 2027	FYE 2028	FYE 2029	Beyond 5 Years
46201 - DESIGN	\$0								
46001 LAND	\$0								
46701 UTILITIES	\$0								
46101 CONST	\$1,911,718	\$1,061,718	\$100,000	\$125,000	\$125,000	\$125,000	\$125,000	\$125,000	\$125,000
46301 MATLS	\$0								
TOTAL	\$1,911,718	\$1,061,718	\$100,000	\$125,000	\$125,000	\$125,000	\$125,000	\$125,000	\$125,000

Will improve pedestrian access and public safety. <u>This Project Needs Assistance From:</u> Bldg Maint       IT         Pub Wks       Utils         Parks	<b>Operating Impact:</b>	Positive	G	eneral F	Fund		
This Project Needs Assistance From:	Will improve ped	lestrian acces	s and publi	ic safe	ety.		
			Bldg Maint	IT	Pub Wks	Utils	Parks
Reimbursable Account?	<u>This Project Needs A</u>	ssistance From:					
	Reimbursable Accou	<u>nt?</u>					
Is This Project Funded From More Than One Source? Yes *Project includes multiple city funds or State and Federal funds. If Yes, Please Specify Which Sources: Property owner participation in "50/50 Sidewalk Program"	· · · · ·			? Yes		-	' Cidowall' Dragram"



Project Title:	Downtown Sidewalks & Curbs	Project Type:	Transportation w/ St or Fedl Funds
Project Category:	General Maintenance	Project Number:	TC0274
Department:	Public Works	Account Number:	50597716-46101
Manager:	Scott Sturtz	Begin & End Dates:	7/1/2024 <sub>To</sub> 6/30/2025
Ward(s):	All	Life Expectancy:	20 Years

## **Detailed Project Description:**

This program is to address deteriorated sidewalks and curbs in the downtown area. The particular project area(s) to be repaired will be determined by City Staff based on weighted scoring models that meet the project criteria with consideration of input by residents and the Downtown Merchants Association.

## : Expenditure Schedule Through Account <sup>50597716-46101</sup> by Fiscal Year:

Account & Object	Total ALL Fiscal Years	Actual Prior Years	Budget FYE 2024	FYE 2025	FYE 2026	FYE 2027	FYE 2028	FYE 2029	Beyond 5 Years
46201 - DESIGN	\$0								
46001 LAND	\$0								
46701 UTILITIES	\$0								
46101 CONST	\$1,196,097	\$846,097	\$50,000	\$50,000	\$50,000	\$50,000	\$50,000	\$50,000	\$50,000
46301 MATLS	\$0								
TOTAL	\$1,196,097	\$846,097	\$50,000	\$50,000	\$50,000	\$50,000	\$50,000	\$50,000	\$50,000

<b>Operating Impact:</b>	Positive	Gener	al Fund				
Will improve ped	estrian acces	s and public s	afety.				
This Project Needs A	ssistance From:	Bldg Maint IT	Pub Wks	Utils	Parks		
Reimbursable Accou	nt?						
Is This Project Funded *Project includes multiple ci			)	s, Please Sj ch Sources			

108



Project Title:	Historical Markers at Various Locations	Project Type:	Transportation City Funding Only
Project Category:	Signage	Project Number:	TC0279
Department:	Public Works	Account Number:	50596688
Manager:	David Riesland	Begin & End Dates:	7/1/2021 To 6/30/2025
Ward(s):	All	Life Expectancy:	10 Years

## **Detailed Project Description:**

Install historical markers at locations to be determined throughout the City.

## : Expenditure Schedule Through Account 50596688 by Fiscal Year:

Account & Object	Total ALL Fiscal Years	Actual Prior Years	Budget FYE 2024	FYE 2025	FYE 2026	FYE 2027	FYE 2028	FYE 2029	Beyond 5 Years
46201 - DESIGN	\$0								
46001 LAND	\$0								
46701 UTILITIES	\$0								
46101 CONST	\$120,000	\$60,000	\$30,000	\$30,000					
46301 MATLS	\$0								
TOTAL	\$120,000	\$60,000	\$30,000	\$30,000	\$0	\$0	\$0	\$0	\$0

<b>Operating Impact:</b>	Negligible		General F	und	_			
\$2,500 per year 1	or sign maint	enance.						
This Project Needs As	sistance From:	Bldg Maint	IT	Pub Wks	Utils	Parks		
Reimbursable Accour	<u>.t?</u>							
Is This Project Funded *Project includes multiple cit					, Please Sp n Sources:	ecify		



Project Title:	Network Switch Replacement	Project Type:	Buildings and Grounds
Project Category:	Building Grounds	Project Number:	BG071
Department:	Information Techjnology	Account Number:	
Manager:	Robert Gruver	Begin & End Dates:	1/7/2023 To 6/30/2028
Ward(s):	ALL	Life Expectancy:	7 - 10 years

## **Detailed Project Description:**

The City of Norman Network Switching infrastructure needs replacement. We have 91 network switches that are end of life and end of support. These switches in some cases are over 10 years old. They have served the City well but need to be replaced for support and performace reasons. These switches are the main infrastructure that provides network services from the PC to the Server. Without them we do not have the ability to provide and computer services to the employees or the public. City computer services have expanded and increase significantly in the last 10 years and we need to increase the performance of the network infrastructure to meet this expansion in services.

: Expenditure Sc	hedule Thro	ough Accou	nt	by F	iscal Year:				
Account & Object	Total ALL Fiscal Years	Actual Prior Years	Budget FYE 2024	FYE 2025	FYE 2026	FYE 2027	FYE 2028	FYE 2029	Beyond 5 Years
46201 - DESIGN	\$0								
46001 LAND	\$0								
46701 UTILITIES	\$0								
46101 CONST	\$0								
46301 MATLS	\$840,000		\$210,000	\$210,000	\$210,000	\$210,000			
TOTAL	\$840,000	\$0	\$210,000	\$210,000	\$210,000	\$210,000	\$0	\$0	\$0

**Operating Impact:** 

Fund(s) Impacted

These switches need to be replaced for performance for the City Employees da					•
This Project Needs Assistance From:       Bld	lg Maint		Pub Wks	Utils	Parks
Reimbursable Account?					
s This Project Funded From More Than Or		<u>?</u> No		Please Spec Sources:	cify

Project includes multiple city funds or State and Federal funds.

High



Project Title:	GIS Base Map Update	Project Type:	Maintenance of Existing Facilities
Project Category:	Geographic Information systems	Project Number:	BG0074
Department:	Planning	Account Number:	5095533-46201
Manager:	Joyce Green	Begin & End Dates:	12/17/2024 <sub>To</sub> 12/31/2025
Ward(s):	All	Life Expectancy:	2 yr primary usage, permanent archive.

### **Detailed Project Description:**

This project is standard maintenance of the GIS database. This project will update the City's base map to reflect new construction and any other changes on the ground, which have occurred since the last base map update was completed in 2023. The project will start in winter 2025 when leaf-off aerial photography will be collected. The deliverable products will be color orthoimagery and an update of the planimetric (structures, paving, etc.) base map & elevation data of entire city. The City may be able to coordinate this project with other ACOG agencies to reduce costs. It has three distinct components: aerial imagery with overlapping images that will allow accurate rectification and photogrammetric feature collection, which is budgeted at \$45,000; planimetric mapping, which is budgeted a \$100,000 and LiDAR collection and contour development, which is budgeted at \$80,000. The amount budgeted should allow the City of Norman to choose a data vendor from that will do the work in the United States.

Account & Object	Total ALL Fiscal Years	Actual Prior Years	Budget FYE 2024	FYE 2025	FYE 2026	FYE 2027	FYE 2028	FYE 2029	Beyond 5 Years
46201 - DESIGN	\$1,348,551	\$673,551		\$225,000		\$225,000		\$225,000	
46001 LAND	\$0								
46701 UTILITIES	\$0								
46101 CONST	\$0								
46301 MATLS	\$0								
TOTAL	\$1,348,551	\$673,551	\$0	\$225,000	\$0	\$225,000	\$0	\$225,000	\$0

## : Expenditure Schedule Through Account 5095533-46201 by Fiscal Year:

<b>Operating Impact:</b>	Negligible
--------------------------	------------

Fund(s) Impacted

This is maintenance of existing databases, so has little impact on ongoing operations. There will need to be adequate computer storage for the data. The City Surveyor is ask sometimes asked to assist by providing ground elevations during the data acceptance process.								
This Project Needs Assistance From:	Bldg Maint		Pub Wks	Utils	Parks			
Reimbursable Account?								
Is This Project Funded From More Tha	n One Sour		, Please Sp h Sources:	,				



Project Title:	Park Site Amenities	Project Type:	Parks & Recreation
Project Category:	Parks and Recreation	Project Number:	PR0013
Department:	Parks & Recreation	Account Number:	050-9973-452
Manager:	Bethany Grissom	Begin & End Dates:	7/1/2018 To 6/30/2030
Ward(s):	All	Life Expectancy:	25 years

### **Detailed Project Description:**

This project is for the upgrade and replacement of old and high-maintenance park amenities. Items such as old picnic tables and benches will be replaced. Concrete pads will be installed under new and existing amenities to protect them from mower damage and to provide an all-weather surface for the user. Also included could be such items as deteriorated or damaged grills, trash cans, drinking fountains, landscaping, bike racks, sports equipment, etc. The project will also be used to make improvements to the public landscape areas in the City, such as traffic islands/medians, landscapes at public buildings and downtown landscape areas, which all are subject to mechanical and environmental damage throughout the year and are often in need of minor replacements. Any major landscape renovations at these sites will be requested as a stand-alone project and funded accordingly.

Account & Object	Total ALL Fiscal Years	Actual Prior Years	Budget FYE 2024	FYE 2025	FYE 2026	FYE 2027	FYE 2028	FYE 2029	Beyond 5 Years
46201 - DESIGN	\$0								
46001 LAND	\$0								
46701 UTILITIES	\$0								
46101 CONST	\$0								
46301 MATLS	\$672,000	\$367,000	\$35,000	\$45,000	\$45,000	\$45,000	\$45,000	\$45,000	\$45,000
TOTAL	\$672,000	\$367,000	\$35,000	\$45,000	\$45,000	\$45,000	\$45,000	\$45,000	\$45,000

## : Expenditure Schedule Through Account <sup>050-9973-452</sup> by Fiscal Year:

Negligible

General Fund

Requesting a \$10,000 increase in annual funding to allow us to continue to make similar improvements to various park sites each year at a time when material costs are rising substantially each year. We will re-evaluate costs vx. service in future years to make sure we are able to make a similar impact each year.								
This Project Needs Assistance From:	Bldg Maint	IT	Pub Wks	Utils	Parks			
Reimbursable Account?								
Is This Project Funded From More Tha	n One Sourc	<u>ce?</u> No		, Please Sp h Sources:				



Project Title:	Tree Program	Project Type:	Parks & Recreation
Project Category:	Urban Forestry	Project Number:	PR0212
Department:	Parks & Recreation	Account Number:	50799966
Manager:	Colin Zink	Begin & End Dates:	7/1/2024 <sub>To</sub> 6/30/2030
Ward(s):	All	Life Expectancy:	50 years

#### **Detailed Project Description:**

Recent annual budget requests were approved to cover costs associated with hiring an outside forestry consultant group to perform an inventory of publicly managed trees, review our current tree ordinance and also develop an Urban Forest Management Plan (UFMP) to help guide the work of our Forestry Division for years to come. There has also been work done to help develop a plan to help protect the community from wildfires by partnering with the State Department of Forestry, which has funds available to help pay for wildfire mitigation programs. Before they can work on those projects, though, they need each town to have a Community Wildfire Protection Plan (CWPP) on file. The CWPP is a document that loops in all of the landowners, emergency responders, and residents onto the same page so that everyone knows what to do in the case of a wildfire. The CWPP also identifies high-priority mitigation projects (controlled fires, fire-breaks, vacant lot clearing, etc.) that should be done to lower the impact of a future wildfire. In Norman's case, we will work with each of the 9 Fire Station managers to identify the top one or two projects in their Fire Districts. Our Forester has submitted a federal CWDG grant application (Community Wildfire Defense Grant), and we are awaiting notice of an award, if any. So that we don't have to wait an additional year to start the CWPP process, we are requesting that funds be added to our FYE 2025 Tree Program budget to cover the costs of creating a CWPP and to fully fund the final parts of our Urban Forest Management Plan. If the grant is not awarded to Norman, then we will spend the requested funds on hiring a CWPP contractor right away. If the grant is awarded, then we can use that additional budget money towards the mitigation projects identified in the CWPP, once it's written.

## <u>:</u> Expenditure Schedule Through Account <sup>50799966</sup> **••** by Fiscal Year:

Account & Object	Total ALL Fiscal Years	Actual Prior Years	Budget FYE 2024	FYE 2025	FYE 2026	FYE 2027	FYE 2028	FYE 2029	Beyond 5 Years
46201 - DESIGN	\$50,000			\$50,000					
46001 LAND	\$0								
46701 UTILITIES	\$0								
46101 CONST	\$0								
46301 MATLS	\$548,000	\$383,000	\$75,000	\$15,000	\$15,000	\$15,000	\$15,000	\$15,000	\$15,000
TOTAL	\$598,000	\$383,000	\$75,000	\$65,000	\$15,000	\$15,000	\$15,000	\$15,000	\$15,000

**Operating Impact:** Positive

General Fund

We anticipate additional increased funding requests in future years, once an Urban Forest Master Plan is developed and adopted by the City and as a Community Wildfire Protection Plan is developed. Possible cost shares could be done with Norman Fire Department. Those requests will be adjusted in future budget cycles.

This Project Needs Assistance From:	Bldg Maint	IT	Pub Wks	Utils	Parks
<u>Reimbursable Account?</u>					
Is This Project Funded From More Tha	n One Sourc	e? Yes		s, Please Sj	pecify If a grar

\*Project includes multiple city funds or State and Federal funds.

If Yes, Please Specify Which Sources: 113

If a grant is awarded to help fund a CWPP, then a special grant account will be set up to track those reimbursable costs.



Project Title:	Drainage Projects	Project Type:	Stormwater
Project Category:	Stormwater Drainage Sewer System	Project Number:	See attached listing
Department:	Public Works	Account Number:	50599968
Manager:	Jason Murphy	Begin & End Dates:	7/1/2024 <sub>To</sub> 6/30/2029
Ward(s):	All	Life Expectancy:	20 years

## Detailed Project Description:

This program is an ongoing annual program to address stormwater drainage deficiencies throughout the City. Specific locations are identified during each annual budget process. In FYE2024 a pipe failure on Boyd Street near the intersection of Lahoma Street was identified and an emergency repair was completed. During the repair additional damage was determined from Flood Avenue to University Boulevard along the stormwater pipe. Funds requested for FYE 2025 includes the additional location of Boyd Ave pipe replacement. Specific projects and funds are identified by fiscal year can be found on the attached sheet.

<u>- Expenditure de</u>	incuaire 1 inte	Jugn Meeou	III.	0 1	locul I cult				
Account & Object	Total ALL Fiscal Years	Actual Prior Years	Budget FYE 2024	FYE 2025	FYE 2026	FYE 2027	FYE 2028	FYE 2029	Beyond 5 Years
46201 - DESIGN	\$3,253,056	\$1,403,056	\$700,000	\$0	\$250,000	\$250,000	\$250,000	\$250,000	\$150,000
46001 LAND	\$54,825	\$54,825							
46701 UTILITIES	\$0								
46101 CONST	\$7,760,179	\$1,860,179	\$300,000	\$1,200,000	\$850,000	\$900,000	\$950,000	\$950,000	\$750,000
46301 MATLS	\$0								
TOTAL	\$11,068,061	\$3,318,061	\$1,000,000	\$1,200,000	\$1,100,000	\$1,150,000	\$1,200,000	\$1,200,000	\$900,000

## : Expenditure Schedule Through Account 50599968 by Fiscal Year:

Operating Impact:
-------------------

Positive

General Fund

Reduced employee services, materials, and Capital Equipment cost. Lower cost construction due to planned repair instead of emergency repair.								
This Project Needs Assistance From:	Bldg Maint	IT	Pub Wks	Utils	Parks			
Reimbursable Account?								
Is This Project Funded From More Tha			s, Please Sp h Sources:	,				

		CITY O	F NORMAN									
DRAINAGE PROJECTS           PROJ #         LOCATION         46301         46101         46201         BUDGET         PRIORITY												
PROJ #	LOCATION 46301 46101 46201 BUDGET											
	1	Drainage Projects FYE 2025		5	1,200,000	\$ -	\$ 1,200,000					
DR0036		Boyd Street Pipe Replacement		9	900,000			1				
DR0027		Findlay Drive Design Pipe Replacement		9				2				
DR0028		Barton Street Pipe Replacement		9				3				
	_	FYE 2025 TOTAL	<b>\$</b> -	9	1,200,000	\$ -	\$ 1,200,000					
	_											
	_			_			-					
	_			_								
	_			-								
	-											
	_			+								
	_			_			+					
	_			+								
	_			+								
	+			+								
	_			+			+					
	-			+								
				+								
				1								



Project Title:	Force Account Drainage	Project Type:	Stormwater
Project Category:	Stormwater Drainage Sewer Systems	Project Number:	DR0033
Department:	Public Works	Account Number:	50599906
Manager:	Jason Murphy	Begin & End Dates:	7/1/2024 To 6/30/2025
Ward(s):	All	Life Expectancy:	20 Years

#### **Detailed Project Description:**

The Infrastructure Crew in the Stormwater Division is comprised of (4) personnel who install stormwater drainage improvements, including stormwater infrastructure installation and repair, adjunct street repairs, culvert crossdrains, and concrete channel repairs. This project funds the materials needed for these projects. FYE 2025 stormwater drainage improvement locations will be determined based on inspections and reports as needed.

## : Expenditure Schedule Through Account 50599906 by Fiscal Year:

Account & Object	Total ALL Fiscal Years	Actual Prior Years	Budget FYE 2024	FYE 2025	FYE 2026	FYE 2027	FYE 2028	FYE 2029	Beyond 5 Years
46201 - DESIGN	\$129,347	\$129,347							
46001 LAND	\$0								
46701 UTILITIES	\$0								
46101 CONST	\$589,554	\$589,554							
46301 MATLS	\$913,113	\$113,113	\$150,000	\$50,000	\$75,000	\$100,000	\$125,000	\$150,000	\$150,000
TOTAL	\$1,632,014	\$832,014	\$150,000	\$50,000	\$75,000	\$100,000	\$125,000	\$150,000	\$150,000

Operating Impact: Positive

General Fund

Reduced employee services, materials, and Capital equipment cost.							
Bldg Ma	int IT	Pub Wks	Utils	Parks			
Reimbursable Account?							
s This Project Funded From More Than One Source? No <sup>t</sup> Project includes multiple city funds or State and Federal funds. 116 If Yes, Please Specify Which Sources:							



Project Title:	Drainage Rehabilitation Annual Project	Project Type:	Stormwater
Project Category:	Stormwater Drainage Sewer Systems	Project Number:	DR New Project Number
Department:	Public Works	Account Number:	50599967
Manager:	Jason Murphy	Begin & End Dates:	7/1/2024 To 6/30/2025
Ward(s):	All	Life Expectancy:	20 years

## **Detailed Project Description:**

The City of Norman's Stormwater Division is responsible for the maintenance of a vast network of stormwater inlets, flumes, vegetated channels, and storm sewer lines. Many of the City's inlets are decades old and built of brick and mortar. Over time, the brick and mortar inlets have demanded an outsized maintenance effort. Every year locations needing repair are reported to staff via citizen requests or during staff inspections, which allows staff to determine upcoming locations. This program funds these rehabilitation projects. These projects include repairing concrete flumes between houses, damaged or improperly sized storm sewer inlets and installation of new storm sewer inlets. This project will provide staff with the necessary funding to construct these small drainage projects. In so doing, it will produce a very positive citizen impact.

<u>: Expenditure Sc</u>	hedule Thro	ough Accou	nt 50599967	by F	fiscal Year:				
Account & Object	Total ALL Fiscal Years	Actual Prior Years	Budget FYE 2024	FYE 2025	FYE 2026	FYE 2027	FYE 2028	FYE 2029	Beyond 5 Years
46201 - DESIGN	\$0								
46001 LAND	\$36,842	\$36,842							
46701 UTILITIES	\$0								
46101 CONST	\$4,018,798	\$1,318,798	\$350,000	\$350,000	\$400,000	\$400,000	\$400,000	\$400,000	\$400,000
46301 MATLS	\$0								
TOTAL	\$4,055,640	\$1,355,640	\$350,000	\$350,000	\$400,000	\$400,000	\$400,000	\$400,000	\$400,000

Operating	Impact:
o per weining	

Positive

General Fund

While maintenance of infrastructure is required, generally these small drainage projects will result in a decrease in overall City of Norman effort and budget expenditure due to updating, upgrading, and increased level of service and reduction in necessary response to customer complaints.							
This Project Needs Assistance From:	Bldg Maint	IT	Pub Wks	Utils	Parks		
Reimbursable Account?							
Is This Project Funded From More Than	One Source	? No		Please Spe	cify		

\*Project includes multiple city funds or State and Federal funds.

Which Sources:



Project Title:	Lake Thunderbird Watershed TMDL	Project Type:	Stormwater
Project Category:	Stormwater Drainage Sewer Systems	Project Number:	DR0061
Department:	Public Works	Account Number:	50599968
Manager:	Jason Murphy	Begin & End Dates:	7/1/2024 <sub>To</sub> 6/30/2029
Ward(s):	All	Life Expectancy:	20 years

#### **Detailed Project Description:**

On November 5, 2015, the City submitted Compliance and Monitoring Plans (Plans) to the Oklahoma Department of Environmental Quality (ODEQ) for their review. ODEQ approved the City's Plans on September 21, 2016, and the Council adopted the approved Plans on October 25, 2016, through Council Resolution R-1617-41. This was the culmination of a contract entered into by the City with Olsson Associates to develop a plan to bring the City's stormwater discharges into compliance with the Waste Load Allocations developed from the Lake Thunderbird TMDL. The City has completed the first 5 year cycle of the Complaince and Monitoring Plans and is working to establish a baseline for flow and pollutant loading of streams flowing from or through the City to Lake Thunderbird based on these data. The Compliance and Monitoring Plans will be updated for Years 6-10 of the TMDL, and a new monitoring contract has been established with the Oklahoma Water Resources Board. Pollutants to be monitored in Years 6-10 include nitrogen, phosphorus, and total suspended solids. BMPs will continue to be implemented as part of the City's Compliance Plan, including education campaigns and other pollutant reduction programs. The goal of these efforts is to reduce pollutants in stormwater runoff at the source.

<u>: Expenditure Sc</u>	<u>hedule Thro</u>	<u>ough Accou</u>	nt 50599968	by F	Fiscal Year:				
Account & Object	Total ALL Fiscal Years	Actual Prior Years	Budget FYE 2024	FYE 2025	FYE 2026	FYE 2027	FYE 2028	FYE 2029	Beyond 5 Years
46201 - DESIGN	\$3,503,056	\$1,403,056	\$300,000	\$300,000	\$300,000	\$300,000	\$300,000	\$300,000	\$300,000
46001 LAND	\$54,825	\$54,825							
46701 UTILITIES	\$0								
46101 CONST	\$1,860,179	\$1,860,179							
46301 MATLS	\$0								
TOTAL	\$5,418,060	\$3,318,060	\$300,000	\$300,000	\$300,000	\$300,000	\$300,000	\$300,000	\$300,000

## -----

Operating	Impact:
operating	

Positive

General Fund

This project should have a positive impact on operations. As water quality entering Lake Thunderbird improves, drinking water quality will improve								
This Project Needs Assistance From:	Bldg Maint	IT	Pub Wks	Utils	Parks			
Reimbursable Account?								
s This Project Funded From More Tha	n One Sourc	<u>e?</u> No		, Please Sp 1 Sources:	,			



Project Title:	Imhoff Creek Bank Stabilization	Project Type:	Stormwater
Project Category:	Stormwater Drainage Sewer Systems	Project Number:	DR0062
Department:	Public Works	Account Number:	50595531
Manager:	Jason Murphy	Begin & End Dates:	7/1/2014 <sub>To</sub> 7/1/2028
Ward(s):	2,4	Life Expectancy:	10 years

#### **Detailed Project Description:**

The banks of Imhoff Creek are severely eroded and destabilized. The purpose of this project is to provide an engineering study of the hydraulic and hydrologic functions of the stream above and below the Imhoff Road bridge and to provide the necessary analysis and design of a stabilization project to address the severe erosion on the banks of Imhoff Creek beginning at Highway 9 and continuing north approximately 4200 feet. This project is identified as Project IC-2 in the Storm Water Master Plan. Meshek and Associates have prepared a conceptual design for this section of Imhoff Creek. Due to the extent of repairs needed and the associated costs, the design recommended the stabilization work be conducted in two phase. The first phase will involve Imhoff Creek from below the Imhoff Road bridge to Highway 9. The second phase will stabilize the banks of Imhoff Creek north of Imhoff Road bridge and continuing north for approximately 4200 feet. The FYE 2025 funds being requested will continue the process of funding construction costs for Phases 1 & 2, which are estimated at approximately \$7.5 million.

: Expenditure Schedule Through Account 50595531				by F	iscal Year:				
Account & Object	Total ALL Fiscal Years	Actual Prior Years	Budget FYE 2024	FYE 2025	FYE 2026	FYE 2027	FYE 2028	FYE 2029	Beyond 5 Years
46201 - DESIGN	\$309,872	\$309,872							
46001 LAND	\$0								
46701 UTILITIES	\$0								
46101 CONST	\$3,853,090	\$3,090	\$550,000	\$550,000	\$550,000	\$550,000	\$550,000	\$550,000	\$550,000
46301 MATLS	\$0								
TOTAL	\$4,162,962	\$312,962	\$550,000	\$550,000	\$550,000	\$550,000	\$550,000	\$550,000	\$550,000

Operating	Impact:
Operating	impact.

Positive

**General Fund** 

The impact of this project will improve and reduce loss of property, increase channel stability, and reduce maintenance activities required.									
This Project Needs Assistance From:	Bldg Maint IT	Pub Wks	Utils	Parks					
Reimbursable Account?									
Is This Project Funded From More Than *Project includes multiple city funds or State and Fe			s, Please Sp h Sources						



Project Title:	Urban Asphalt	Project Type:	Transportation City Funding Only
Project Category:	Bond Projects	Project Number:	See attached listing
Department:	Public Works	Account Number:	50594401
Manager:	Joseph Hill	Begin & End Dates:	7/1/2024 To 6/30/2025
Ward(s):	All	Life Expectancy:	20 Years

## **Detailed Project Description:**

These projects are designed to improve urban asphalt streets. These projects can include deep patch repairs, micro-surfacing, asphalt milling and asphalt overlay. Locations are identified on a separate page.

#### : Expenditure Schedule Through Account 50594401 by Fiscal Year:

Account & Object	Total ALL Fiscal Years	Actual Prior Years	Budget FYE 2024	FYE 2025	FYE 2026	FYE 2027	FYE 2028	FYE 2029	Beyond 5 Years
46201 - DESIGN	\$0								
46001 LAND	\$0								
46701 UTILITIES	\$0								
46101 CONST	\$5,242,475	\$2,251,365	\$1,075,360	\$968,320	\$947,430				
46301 MATLS	\$0								
TOTAL	\$5,242,475	\$2,251,365	\$1,075,360	\$968,320	\$947,430	\$0	\$0	\$0	\$0

Operating Impact: High Fund(s			d(s) Impa	acted	_			
This Project Needs As	ssistance From:	Bldg Maint I	T Pu	ıb Wks	Utils	Parks		
Reimbursable Accour	<u>nt?</u>							
Is This Project Funded From More Than One Source? No *Project includes multiple city funds or State and Federal funds.					Please Sp Sources:			

120

		URBAN AS	SPHALT	
PROJ #	YEAR	STREET NAME	LIMITS OR SUBDIVISION	COST
BP	2025	<b>Parsons Addition</b>		\$ 477,930
		Flood Ave	Lindsey St/Boyd St	\$ 477,930
BP	2025	Sherwood Forest Addition		\$ 56,800
		Imhoff Rd	Walnut Rd/Berry Rd	\$ 56,800
BP	2025	Highland Addition		\$ 166,000
		Peters Ave	Frank St/Robinson St	\$ 166,000
BP	2025	University Heights Addition		\$ 125,990
		Barkley St	Lindsey St/Brooks St	\$ 125,990
BP	2025	Classen-Miller Addition		\$ 141,600
		Keith St	Ponca Ave/Classen Blvd	\$ 43,200
		Macy St	Oklahoma Ace/Classen Blvd	\$ 98,400
		YEAR 2025		\$ 968,320



Project Title:	Urban Concrete	Project Type:	Transportation City Funding Only			
Project Category:	Bond Projects	Project Number:	See attached listing			
Department:	Public Works	Account Number:	50593393			
Manager:	Joseph Hill	Begin & End Dates:	7/1/2024 <sub>To</sub> 6/30/2025			
Ward(s):	All	Life Expectancy:	20 Years			

#### **Detailed Project Description:**

These projects are designed to improve urban concrete streets. These projects will include removal and replacement of select broken, damaged and compromised panels, as well as, joint crack sealing of streets in the urban concrete street system. Locations are identified on a separate page.

#### : Expenditure Schedule Through Account 50593393 by Fiscal Year:

Account & Object	Total ALL Fiscal Years	Actual Prior Years	Budget FYE 2024	FYE 2025	FYE 2026	FYE 2027	FYE 2028	FYE 2029	Beyond 5 Years
46201 - DESIGN	\$0								
46001 LAND	\$0								
46701 UTILITIES	\$0								
46101 CONST	\$12,177,000	\$4,672,100	\$2,434,320	\$2,569,650	\$2,500,930				
46301 MATLS	\$0								
TOTAL	\$12,177,000	\$4,672,100	\$2,434,320	\$2,569,650	\$2,500,930	\$0	\$0	\$0	\$0

<b>Operating Impact:</b>	High	Fund(s) Impacted						
This Project Needs As	ssistance From:	Bldg Maint	IT	Pub Wks	Utils	Parks		
Reimbursable Accour	<u>nt?</u>							
Is This Project Funded From More Than One Source? No					s, Please Sp h Sources			
*Project includes multiple cit	ty funds or State and I	122						

PROJ #	YEAR	STREET NAME	ONCRETE LIMITS OR SUBDIVISION	COST
r noj #	ILAN	SIREEINAME	LIVITIS OK SUDDIVISION	0.051
BP	2025	<b>Colonial Estates</b>	(two locations)	\$ 92,600
		Mobile Cir	Louisiana St/Cul-de-Sace	\$ 55,560
		Brooks St	Biloxi Dr/Richmond Dr	\$ 37,040
BP	2025	Edgemere Addition	(two locations)	\$ 185,200
		Huntington Way	Berry Rd/Rosedale Dr	\$ 92,600
		Mercedes Dr	Melrose Dr/Main St	\$ 92,600
BP	2025	Westfield Manor Addition	(three locations)	\$ 347,25
		Nebraska St	Barbour Ave/Berry Rd	\$ 115,75
		Iowa St	Sherry Ave/Rodewood Dr	\$ 231,500
BP	2025	Westwood Estates	(three locations)	\$ 740,80
		Merkle Dr	Main St/Dakota St	\$ 439,85
		Rosewood Dr	Dakota St/Crestmont St	\$ 208,35
		Mercedes Dr	Main St/Cul-de-Sac	\$ 92,60
BP	2025	<b>Brookhaven Addition</b>		\$ 92,60
		Brookhaven Blvd	Hidden Hill Rd/Rock Creek Rd	\$ 92,60
BP	2025	Highmeadow Addition		\$ 115,75
		Wind Hill Rd	Fairlawn Dr/Cul-de-Sac	\$ 115,75
BP	2025	<b>Edgemere Addition</b>		\$ 347,25
		Berry Rd	Main St/Robinson St	\$ 347,25
BP	2025	Westwood Estates	(three locations)	\$ 648,20
		Dakota St	24th Ave NW/Merkle Dr	\$ 324,10
		Morgan Dr	Fairway Dr/Cul-de-Sac	\$ 92,60
		Parkland Way	Sundown Dr/Fairway Dr	\$ 231,50
		YEAR 2025	1	\$ 2,569,65



Project Title:	Rural Road	Project Type:	Transportation City Funding Only			
Project Category:	Bond Projects	Project Number:	See attached listing			
Department:	Public Works	Account Number:	50593376			
Manager:	Joseph Hill	Begin & End Dates:	7/1/2024 To 6/30/2025			
Ward(s):	All	Life Expectancy:	20 Years			

#### **Detailed Project Description:**

This project is designed to improve the condition of rural roads. These projects can include roadside drainage improvements, sub grade stabilization, deep patch repairs, asphalt pavement applications or any combination of treatments to the rural street network. Locations are identified on a separate page.

#### : Expenditure Schedule Through Account 50593376 by Fiscal Year:

Account & Object	Total ALL Fiscal Years	Actual Prior Years	Budget FYE 2024	FYE 2025	FYE 2026	FYE 2027	FYE 2028	FYE 2029	Beyond 5 Years
46201 - DESIGN	\$0								
46001 LAND	\$0								
46701 UTILITIES	\$0								
46101 CONST	\$2,575,760	\$1,161,600	\$454,080	\$960,080					
46301 MATLS	\$0								
TOTAL	\$2,575,760	\$1,161,600	\$454,080	\$960,080	\$0	\$0	\$0	\$0	\$0

<b>Operating Impact:</b>	High	<u> </u>	Fund(s) I	mpacted				
This Project Needs A	ssistance From:	Bldg Maint	IT	Pub Wks	Utils	Parks		
Reimbursable Accour	<u>nt?</u>							
Is This Project Funded		s, Please Sp h Sources						

ct includes multiple city funds or State and Federal funds

	RURAL ASPHALT										
PROJ #	YEAR	EAR STREET NAME LIMITS OR SUBDIVISION									
BP	2025	48th Ave NE	<b>Robinson St/Alameda St</b>	\$	237,600						
BP	2025	<b>Robinson St</b>	48th Ave NW/60th Ave NW	\$	234,405						
BP	2025	<b>Robinson St</b>	72nd Ave NE/84th Ave NE	\$	245,195						
BP	2025	<b>Robinson St</b>	60th Ave NE/72nd Ave NE	\$	242,880						
	YEAR 2025										



Project Title:	Urban Reconstruction	Project Type:	Transportation City Funding Only			
Project Category:	Bond Projects	Project Number:	See attached listing			
Department:	Public Works	Account Number:	50593385			
Manager:	Joseph Hill	Begin & End Dates:	7/1/2024 To 6/30/2025			
Ward(s):	All	Life Expectancy:	20 Years			

#### **Detailed Project Description:**

This project is designed to completely reconstruct an urban street. This project can include removal of existing pavement curb and/or gutter, stabilization of sub grade, construction of new curb and/or gutter and driveway approaches, full depth paving, and drainage improvements if required. The location is identified on a separate page.

#### : Expenditure Schedule Through Account 50593385 by Fiscal Year:

Account & Object	Total ALL Fiscal Years	Actual Prior Years	Budget FYE 2024	FYE 2025	FYE 2026	FYE 2027	FYE 2028	FYE 2029	Beyond 5 Years
46201 - DESIGN	\$0								
46001 LAND	\$0								
46701 UTILITIES	\$0								
46101 CONST	\$4,158,000	\$1,684,000	\$967,000	\$604,200	\$902,800				
46301 MATLS	\$0								
TOTAL	\$4,158,000	\$1,684,000	\$967,000	\$604,200	\$902,800	\$0	\$0	\$0	\$0

<b>Operating Impact:</b>	High		Fund(s)	Impacted				
This Project Needs As	ssistance From:	Bldg Maint	IT	Pub Wks	Utils	Parks	 	
Reimbursable Accour	nt?							
Is This Project Funded From More Than One Source? No *Project includes multiple city funds or State and Federal funds.					s, Please Sj h Sources			

	URBAN RECONSTRUCTION								
PROJ #	YEAR	STREET NAME LIMITS OR SUBDIVISION			COST				
		Krunke	l Addition						
BP	2025	North Base Ave	Main St/Kansas St	\$	604,200				
			YEAR 2025	\$	604,200				



Project Title:	Preventative Maintenance	Project Type:	Transportation City Funding Only
Project Category:	Bond Projects	Project Number:	See attached listing
Department:	Public Works	Account Number:	50593399
Manager:	Joseph Hill	Begin & End Dates:	7/1/2024 To 6/30/2025
Ward(s):	All	Life Expectancy:	20 Years

#### **Detailed Project Description:**

Preventative maintenance are street maintenance strategies used to extend the life of pavement by protecting the street surface from the effects of aging, cracking, deterioration, and water infiltration. Prolonging the life of our city streets saves time and taxpayer money by intervening before full maintenance or reconstruction is needed. Preventative maintenance strategies can include crack sealing, chip sealing, micro-surfacing, slurry seal, and rejuvenators or any combination of actions.

#### : Expenditure Schedule Through Account 50593399 by Fiscal Year:

Account & Object	Total ALL Fiscal Years	Actual Prior Years	Budget FYE 2024	FYE 2025	FYE 2026	FYE 2027	FYE 2028	FYE 2029	Beyond 5 Years
46201 - DESIGN	\$0								
46001 LAND	\$0								
46701 UTILITIES	\$0								
46101 CONST	\$1,980,001	\$859,360	\$336,424	\$394,604	\$389,613				
46301 MATLS	\$0								
TOTAL	\$1,980,001	\$859,360	\$336,424	\$394,604	\$389,613	\$0	\$0	\$0	\$0

<b>Operating Impact:</b>	High		Fund(s)	Impacted				
This Project Needs As	ssistance From:	Bldg Maint	IT	Pub Wks	Utils	Parks		
Reimbursable Accour	<u>nt?</u>							
Is This Project Funded *Project includes multiple ci			<u>ce?</u> No		s, Please Sj h Sources			

PREVENTATIVE MAINTENANCE           PROJ #         YEAR         STREET NAME         LIMITS OR SUBDIVISION         COST								
YEAR	STREET NAME	LIMITS OR SUBDIVISION		COST				
2025	Carter Ave	Robinson St/Main St	\$	12,060				
2025	Kansas St	Berry Rd/Flood Ave	\$	10,272				
2025	Apache St	Carter Ave/Cook Ave	\$	4,958				
2025	Symmes St	Carter Ave/Reed Ave	\$	4,896				
2025	Eufaula St	Carter Ave/Reed Ave	\$	5,000				
2025	Aniol	Apache St/Symmes St	\$	2,328				
2025	Cook Ave	Apache St/Main St	\$	8,460				
2025	Rancho Dr	Creston Way/Alameda St	\$	4,986				
2025	Villa Dr	Creston Way/Alameda St	\$	5,992				
2025	Creston Way	Reed Ave/Tollie Dr	\$	4,826				
2025	Tollie Dr	North End /South End	\$	2,982				
2025	Boyd St	Berry Rd/Wylie Rd	\$	9,792				
2025	Boyd St	Wylie Rd/McGee Dr	\$	10,136				
2025	Murphy St	Lindsey St / S. 1300 Block	\$	18,529.00				
2025	24th Ave SW	Hwy 9 / End	\$	27,355				
2025	Rivercross Ct	24th Ave Sw / End	\$	6,026				
2025	Olde Brook Ct	Main St/End	\$	10,508				
2025	Ladbrook St	Baker St / Laws Dr	\$	14,213				
2025	Laws Dr	Ladbrook St / Avon Dr	\$	41,422				
2025	Winston Dr	Baker St / Edwards Dr	\$	2,220				
2025	Heritage Place Dr	48th Ave NW / Pinafore Dr	\$	31,414				
2025	Copperfield Dr	Northwest Blvd / N Interstate Dr	\$	21,538				
	2025 2025 2025 2025 2025 2025 2025 2025		YEARSTREET NAMELIMITS OR SUBDIVISION2025Carter AveRobinson St/Main St2025Kansas StBerry Rd/Flood Ave2025Apache StCarter Ave/Cook Ave2025Symmes StCarter Ave/Reed Ave2025Eufaula StCarter Ave/Reed Ave2025Eufaula StCarter Ave/Reed Ave2025Cook AveApache St/Symmes St2025Cook AveApache St/Main St2025Cook AveApache St/Main St2025Cook AveApache St/Main St2025Villa DrCreston Way/Alameda St2025Villa DrCreston Way/Alameda St2025Tollie DrNorth End /South End2025Boyd StBerry Rd/Wylie Rd2025Boyd StBerry Rd/Wylie Rd2025Murphy StLindsey St / S. 1300 Block2025Rivercross Ct24th Ave Sw / End2025Colde Brook CtMain St/End2025Ladbrook StBaker St / Laws Dr2025Laws DrLadbrook St / Avon Dr2025Winston DrBaker St / Edwards Dr2025Winston DrBaker St / Edwards Dr2025Heritage Place Dr48th Ave NW / Pinafore Dr	YEARSTREET NAMELIMITS OR SUBDIVISION2025Carter AveRobinson St/Main St\$2025Kansas StBerry Rd/Flood Ave\$2025Kansas StCarter Ave/Cook Ave\$2025Symmes StCarter Ave/Reed Ave\$2025Eufaula StCarter Ave/Reed Ave\$2025Cook AveApache St/Symmes St\$2025Cook AveApache St/Main St\$2025Villa DrCreston Way/Alameda St\$2025Tollie DrNorth End /South End\$2025Tollie DrNorth End /South End\$2025Boyd StBerry Rd/Wylie Rd\$2025Murphy StLindsey St / S. 1300 Block\$2025Rivercross Ct24th Ave Sw / End\$2025Ladbrook StBaker St / Laws Dr\$2025Ladbrook St / Avon Dr\$\$2025Heritage Place Dr48th Ave NW / Pinafore Dr\$				

			<b>YEAR 2025</b>	\$	394,604
BP	2025	Montrose Cir	Rhoades Dr / W.5200 Blk	\$	17,326
Dr	2025		Victory Dr / Heritage Pl	<b>D</b>	15,005
BP	2025	Midway Dr	Victory Dr / Heritage Pl	\$	15,603
BP	2025	Independence Dr	Main St / Midway Dr	\$	12,100
BP	2025	Portland St	Rhoades Dr / Ramsey St	\$	7,138
BP	2025	Rhoades Dr	48th Ave SW / Montrose Cir	\$	4,858
BP	2025	Newport Dr	Victory Dr / Galant Way	\$	9,542
BP	2025	Pinafore Dr	Midway Dr / Heritage Pl	\$	28,022
BP	2025	Northwest Blvd	Rambling Oaks / N Interstate Dr	\$	31,727
BP	2025	Gallant Way	Midway Dr / Saratoga Dr	\$	8,375



Project Title:	Cedar Lane- E. of 24th to 36th SE	Project Type:	Transportation w/ St or Fedl Funds
Project Category:	Widening and Reconstruction	Project Number:	BP0420
Department:	Public Works	Account Number:	5059552
Manager:	Tim Miles	Begin & End Dates:	12/1/2015 <sub>To</sub> 12/30/2028
Ward(s):	5	Life Expectancy:	20 Years

#### **Detailed Project Description:**

The project widens and improves safety on Cedar Lane Road just east of 12th Avenue SE to 24th Avenue NE.

#### : Expenditure Schedule Through Account 5059552 by Fiscal Year:

Account & Object	Total ALL Fiscal Years	Actual Prior Years	Budget FYE 2024	FYE 2025	FYE 2026	FYE 2027	FYE 2028	FYE 2029	Beyond 5 Years
46201 - DESIGN	\$400,000	\$400,000							
46001 LAND	\$1,647,365	\$720,000		\$927,365					
46701 UTILITIES	\$350,000	\$350,000							
46101 CONST	\$3,005,652	\$0	\$3,005,652						
46301 MATLS	\$0	\$0							
TOTAL	\$5,403,017	\$1,470,000	\$3,005,652	\$927,365	\$0	\$0	\$0	\$0	\$0

<b>Operating Impact:</b>	
Operating impact:	-

Negligible

Fund(s) Impacted

\$5,000 per year for electricity and preventative federal funds for the project. Federal funds the					
City bond funds will be used to fund the local	share of the c	onstructior	n cost.		
This Project Needs Assistance From:	Bldg Maint	IT	Pub Wks	Utils	Parks
Reimbursable Account?					
Is This Project Funded From More Tha	n One Sourc	e? Yes		, Please Sp 2 Sources:	ecify 2019 Bond and Federal Funds

\*Project includes multiple city funds or State and Federal funds.



Project Title:	36th Ave. SE- Cedar Lane Rd. to SH-9	Project Type:	Transportation w/ St or Fedl Funds
Project Category:	Widening and Reconstruction	Project Number:	BP0423
Department:	Public Works	Account Number:	50594019
Manager:	Tim Miles	Begin & End Dates:	1/10/2023 <sub>To</sub> 12/30/2030
Ward(s):	5	Life Expectancy:	20 Years

#### **Detailed Project Description:**

The project widens and reconstructs 36th Avenue SE, between Cedar Lane Road and State Highway 9.

#### : Expenditure Schedule Through Account 50594019 by Fiscal Year:

Account & Object	Total ALL Fiscal Years	Actual Prior Years	Budget FYE 2024	FYE 2025	FYE 2026	FYE 2027	FYE 2028	FYE 2029	Beyond 5 Years
46201 - DESIGN	\$864,514	\$772,512		\$92,002					
46001 LAND	\$575,000	\$0	\$575,000						
46701 UTILITIES	\$300,000	\$0		\$300,000					
46101 CONST	\$1,268,980	\$0		\$1,268,980					
46301 MATLS	\$0	\$0							
TOTAL	\$3,008,494	\$772,512	\$575,000	\$1,660,982	\$0	\$0	\$0	\$0	\$0

Operating Impact: Negligible

Fund(s) Impacted

\$5,000 per year for electricity and preventative maintenance. City Council will be required to approve a programming resolution requesting federal funds for the project. Federal funds through ACOG to pay for 80% of the construction cost will be requested in the coming years.							
The proposed improvements are eligible for recoupment.							
BI <u>This Project Needs Assistance From:</u>	ldg Maint	IT	Pub Wks	Utils	Parks		
Reimbursable Account?							
Is This Project Funded From More Than C	One Source	<u>e?</u> Yes		Please Spe Sources:	cify 2019 Bond and Federal Funds		

\*Project includes multiple city funds or State and Federal funds.



Project Title:	36th NW Phase 3- Indian Hills to Moore	Project Type:	Transportation w/ St or Fedl Funds
Project Category:	Widening and Reconstruction	Project Number:	BP0425
Department:	Public Works	Account Number:	50594019
Manager:	Tim Miles	Begin & End Dates:	12/1/2020 <sub>To</sub> 5/1/2028
Ward(s):	8	Life Expectancy:	20 Years

#### **Detailed Project Description:**

The project widens and improves safety on 36th Avenue NW from north of Indian Hills Road to the City Limits.

#### : Expenditure Schedule Through Account <sup>50594019</sup> by Fiscal Year:

Account & Object	Total ALL Fiscal Years	Actual Prior Years	Budget FYE 2024	FYE 2025	FYE 2026	FYE 2027	FYE 2028	FYE 2029	Beyond 5 Years
46201 - DESIGN	\$505,205	\$458,835		\$46,370					
46001 LAND	\$979,700	\$979,700							
46701 UTILITIES	\$300,000		\$300,000						
46101 CONST	\$740,009			\$740,009					
46301 MATLS	\$0								
TOTAL	\$2,524,914	\$1,438,535	\$300,000	\$786,379	\$0	\$0	\$0	\$0	\$0

	_
<b>Operating</b>	Impact:

Negligible

Fund(s) Impacted

	-					
\$5,000 per year for electricity and preventative maintenance. City Council approved a programming resolution requesting federal funds for the project during the November 10, 2015 Council meeting. Federal funds through ACOG to pay for 80% of the construction cost will be requested in the coming years.						
City bond funds will be used to fund the local shar	re of the constru	ction cost.				
This Project Needs Assistance From:	Bldg Maint	IT	Pub Wks	Utils	Parks	
Reimbursable Account?						
Is This Project Funded From More Than One Source? Yes						
*Project includes multiple city funds or State and I	Federal funds.		133 Whi	ch Sources	S:	



Project Title:	24th Ave NE-Rock Creek to Tecumseh	Project Type:	Transportation w/ St or Fedl Funds
Project Category:	Widening and Reconstruction	Project Number:	BP0426
Department:	Public Works	Account Number:	50594019
Manager:	Jeff Fordice	Begin & End Dates:	4/3/2021 <sub>To</sub> 12/30/2027
Ward(s):	6	Life Expectancy:	20 Years

#### **Detailed Project Description:**

The project widens and improves safety on 24th Avenue NE from Rock Creek Road to Tecumseh Road.

#### : Expenditure Schedule Through Account 50594019 by Fiscal Year:

Account & Object	Total ALL Fiscal Years	Actual Prior Years	Budget FYE 2024	FYE 2025	FYE 2026	FYE 2027	FYE 2028	FYE 2029	Beyond 5 Years
46201 - DESIGN	\$1,113,183	\$991,926		\$121,257					
46001 LAND	\$420,000		\$420,000						
46701 UTILITIES	\$500,000			\$500,000					
46101 CONST	\$1,629,404				\$1,629,404				
46301 MATLS	\$0								
TOTAL	\$3,662,587	\$991,926	\$420,000	\$621,257	\$1,629,404	\$0	\$0	\$0	\$0

<b>Operating Impact:</b>	Negligible		Fund(s)	Impacted				
\$5,000 per year for electricity and preventive maintenance.								
Federal funds through ACOG to pay for 80% of the construction cost will be requested in the coming years.								
This Project Needs A	ssistance From:	Bldg Maint	IT	Pub Wks	Utils	Parks		
<u>Reimbursable Accou</u>	nt?							
Is This Project Funded	l From More Tha	n One Sourc	e? Yes		s, Please Sj h Sources	End Euroda	Funds and ACOG/O	DOT

\*Project includes multiple city funds or State and Federal funds.



Project Title:	48th NW Ph. 1-Robinson to Rock Creek	Project Type:	Transportation w/ St or Fedl Funds
Project Category:	Widening and Reconstruction	Project Number:	BP0427
Department:	Public Works	Account Number:	50594019
Manager:	Paul D'Andrea	Begin & End Dates:	12/1/2022 To 12/30/2028
Ward(s):	3	Life Expectancy:	20 Years

#### **Detailed Project Description:**

The project widens and improves safety on 48th Avenue NW from Robinson Street to Rock Creek Road.

#### : Expenditure Schedule Through Account 50594019 by Fiscal Year:

Account & Object	Total ALL Fiscal Years	Actual Prior Years	Budget FYE 2024	FYE 2025	FYE 2026	FYE 2027	FYE 2028	FYE 2029	Beyond 5 Years
46201 - DESIGN	\$748,509	\$735,033		\$13,476					
46001 LAND	\$1,729,400			\$1,729,400					
46701 UTILITIES	\$400,000				\$400,000				
46101 CONST	\$1,229,367					\$1,229,367			
46301 MATLS	\$0								
TOTAL	\$4,107,276	\$735,033	\$0	\$1,742,876	\$400,000	\$1,229,367	\$0	\$0	\$0

<b>Operating Impact:</b>	Negligible		Fund(s) I	mpacted				
\$5,000 per year for electricity and preventive maintenance.								
City Council approved a meeting. Federal funds								5 Council
This Project Needs A	ssistance From:	Bldg Maint	IT	Pub Wks	Utils	Parks		
Reimbursable Accou	nt?							
Is This Project Funded	l From More Tha	n One Sourc	<u>:e?</u> Yes		s, Please Sp		3ond Funds and	Federal Funds

\*Project includes multiple city funds or State and Federal funds.



Project Title:	Lindsey St. Ph. 2- Pickard to Elm	Project Type:	Transportation w/ St or FedI Funds
Project Category:	Widening and Reconstruction	Project Number:	BP0432
Department:	Public Works	Account Number:	50594019
Manager:	Tim Miles	Begin & End Dates:	4/3/2019 <sub>To</sub> 12/30/2031
Ward(s):	4 & 7	Life Expectancy:	20 Years

#### **Detailed Project Description:**

The project widens and improves safety on Lindsey Street from Pickard Avenue to Elm Avenue. Work will include a road section with curb and gutter, bike lanes, sidewalks and drainage. Consideration will be given to turn lanes at major intersections.

#### : Expenditure Schedule Through Account 50594019 by Fiscal Year:

Account & Object	Total ALL Fiscal Years	Actual Prior Years	Budget FYE 2024	FYE 2025	FYE 2026	FYE 2027	FYE 2028	FYE 2029	Beyond 5 Years
46201 - DESIGN	\$395,694		\$395,694						
46001 LAND	\$956,300			\$956,300					
46701 UTILITIES	\$0								
46101 CONST	\$697,266				\$697,266				
46301 MATLS	\$0								
TOTAL	\$2,049,260	\$0	\$395,694	\$956,300	\$697,266	\$0	\$0	\$0	\$0

<b>Operating Impact:</b>	1
Operating impact:	

Negligible

Fund(s) Impacted

\$5,000 per year for electricity and preventative federal funds for the project. Federal funds the					
City bond funds will be used to fund the local	share of the c	onstructio	n cost.		
This Project Needs Assistance From:	Bldg Maint	IT	Pub Wks	Utils	Parks
Reimbursable Account?					
Is This Project Funded From More Tha	n One Sourc	e? Yes		, Please Sp	pecify 2019 Bond and Federal Funds

\*Project includes multiple city funds or State and Federal funds.



Project Title:	East Post Oak Road Bridge	Project Type:	Transportation City Funding Only
Project Category:	Bond Projects	Project Number:	See attached listing
Department:	Public Works	Account Number:	
Manager:	Joseph Hill	Begin & End Dates:	7/1/2024 To 6/30/2025
Ward(s):	5	Life Expectancy:	

#### **Detailed Project Description:**

This project is included in the Bridge Maintenance Bond Program. These projects are to address the City's aging bridge infrastructure. This project is for the full replacement of the East Post Oak Road Bridge.

#### : Expenditure Schedule Through Account by Fiscal Year:

Account & Object	Total ALL Fiscal Years	Actual Prior Years	Budget FYE 2024	FYE 2025	FYE 2026	FYE 2027	FYE 2028	FYE 2029	Beyond 5 Years
46201 - DESIGN	\$0								
46001 LAND	\$282,700			\$282,700					
46701 UTILITIES	\$164,300			\$164,300					
46101 CONST	\$1,372,111			\$1,372,111					
46301 MATLS	\$0								
TOTAL	\$1,819,111	\$0	\$0	\$1,819,111	\$0	\$0	\$0	\$0	\$0

<b>Operating Impact:</b>	High		Fund(s)	Impacted				
This Project Needs As	ssistance From:	Bldg Maint	IT	Pub Wks	Utils	Parks		
Reimbursable Accour	nt?							
Is This Project Funded *Project includes multiple ci			<u>ce?</u> No		s, Please Sj h Sources	•		



Project Title:	Main Street Bridge	Project Type:	Transportation City Funding Only
Project Category:	Bond Projects	Project Number:	See attached listing
Department:	Public Works	Account Number:	
Manager:	Joseph Hill	Begin & End Dates:	7/1/2024 To 6/30/2025
Ward(s):	2	Life Expectancy:	

#### **Detailed Project Description:**

This project is included in the Bridge Maintenance Bond Program. These projects are to address the City's aging bridge infrastructure. This bridge is to be rehabilitated. Rehabilitation can include, but is not limited to, such items as deck removal, deck patching, rigid overlays, epoxy overlays, substructure patching, joint repair or replacement, crack sealing, crack injection, grouting, carbon fiber pier wrapping, and bearing replacement.

#### : Expenditure Schedule Through Account by Fiscal Year:

Account & Object	Total ALL Fiscal Years	Actual Prior Years	Budget FYE 2024	FYE 2025	FYE 2026	FYE 2027	FYE 2028	FYE 2029	Beyond 5 Years
46201 - DESIGN	\$0								
46001 LAND	\$0								
46701 UTILITIES	\$0								
46101 CONST	\$645,905			\$645,905					
46301 MATLS	\$0								
TOTAL	\$645,905	\$0	\$0	\$645,905	\$0	\$0	\$0	\$0	\$0

<b>Operating Impact:</b>	High		Fund(s)	mpacted				
This Project Needs A	ssistance From:	Bldg Maint	IT	Pub Wks	Utils	Parks		
Reimbursable Accou	<u>nt?</u>							
Is This Project Funded			rce? No		s, Please Sj ch Sources			

\*Project includes multiple city funds or State and Federal funds.



Photo courtesy of Visit Norman

## NORMAN FORWARD SALES TAX FUND

#### CAPITAL IMPROVEMENTS PLAN

## **NORMAN FORWARD SALES TAX FUND - 51**

#### ASSUMPTIONS

- 1. This fund accounts for the proceeds of specific revenue sources that are legally restricted to expenditure for specific purposes.
- 2. Some of the projects will be funded on a pay as you go basis. Some of the projects are of higher importance and greater costs, and therefore require borrowing funds through general obligation bonds.
- 3. In FYE 25, \$730,000 is scheduled for two pay-go funded projects. The individual projects' impacts on the operating budget may be significant because they are new and expanded facilities.

Δ
₹
5
<u>ر</u>
ш
Δ
Ľ
•
S
2
Ř
Ο
Ű.
_
4
◄
Σ
~
Ĕ
Ο
Z
5
LO,
Δ
7
5
<u> </u>
ш

		FYE 23 ACTUAL	- A	FYE 24 ADOPTED	Ш	FYE 24 ESTIMATED	PRE	FYE 25 PRELIMINARY	Ŕ	FYE 26 PROJECTED	Я	FYE 27 PROJECTED	FYE 28 PROJECTED
1 Beginning Fund Balance	÷	62,575,441	÷	610,037	ь	18,323,562	÷	1,287,576	φ	5,729,680	÷	10,554,092	\$ 14,937,034
ĽĽ.		12,062,398 1,928,453		12,675,272 1,890,533		12,675,272 1,890,533		12,928,778 1,966,154		13,187,353 2,044,800		13,451,100 2,126,592	13,720,122 2,211,656
6 Interest Income - Bonds 7 Interest Income 8 Donations/Other		- 881,695 2,473,314		15,000 - 2,678,295		15,000 - 2,678,295		15,000 - 400,000		15,000 - 400,000		15,000 - 400,000	15,000 - 400,000
9 10 Subtotal	ь	17,345,860	÷	17,259,100	<b>\$</b>	17,259,100	÷	15,309,932	÷	15,647,154	\$	15,992,693	\$ 16,346,779
11 12 I/F Transf - General Fund 13 I/F Transf - UNP TIF Fund 14 I/F Transf - Room Tax Fund		1,197,277 -											
15 16 Subtotal	÷	1,197,277	÷		<b>в</b>		ь		φ		\$		\$
17 18 Total Revenue	ø	18,543,137	¢	17,259,100	\$	17,259,100	¢	15,309,932	φ	15,647,154	÷	15,992,693	\$ 16,346,779
ш		161,510		-				-		-		-	
		246,243 23,272,817		- 4,254,415		78,389 21,834,836		- 730,000		- 730,000		- 730,000	- 680,000
24 Capital Projects - 2017 Bonds 25 Capital Projects - 2020 Bonds		5,220,084 21,968,594		- 788,352		- 2,369,953				•		•	•
26 Capital Projects - 2021 Room Tax Bds 27 Debt Service - 2015 Bonds		2,683,864 4,005,473		5,250,613		- 5,250,613		5,986,289		6,189,326		6,176,172	6,146,842
		2,626,262 2,211,600		2,577,300 1 770 998		2,577,300 1 770 998		2,529,300		2,481,300 978.061		3,228,500 1 014 321	3,461,300
		75,000		75,000		75,000		75,000		75,000		75,000	75,000
		124,246 164,323		130,459 172,539		130,459 172,539		136,981 181,166		143,831 190,224		151,022 199,736	158,573 209,722
33 I/F Transf - Westwood Fund 34		35,000		35,000		35,000		35,000		35,000		35,000	35,000
35 Total Expenditures 36	\$	62,795,016	÷	15,054,676	\$	34,295,087	÷	10,867,827	φ	10,822,742	\$	11,609,751	\$ 12,013,582
37 Net Difference	⇔	(44,251,879)	⇔	2,204,425	Ф	(17,035,986)	Ф	4,442,105	Ф	4,824,412	⇔	4,382,942	\$ 4,333,196
39 Ending Fund Balance	φ	18,323,562	φ		\$	1,287,576	φ	5,729,680	φ	10,554,092	÷	14,937,034	
40 41 Reserves: 42 General Contingency		844,368		887,269		887,269		905,014		923,115		941,577	960,409
<ul> <li>43 Reserve for Bond Proceeds - 2017 Bonds</li> <li>44 Reserve for Bond Proceeds - 2020 Bonds</li> </ul>		2.369.953		- (4.057.266)									
		- 15,109,241		5,984,458		- 400,307		- 4,824,666		- 9,630,977		- 13,995,457	- 18,309,821
4.1 48 Total Reserves	6 B	\$ 18,323,562	φ	\$ 2,814,461		\$ 1,287,576	<b>∽</b>	\$ 5,729,680	<i>ф</i>	\$ 10,554,092	<b>φ</b> ∥	\$ 14,937,034 ====================================	\$ 19,270,230

#### Norman Forward Sales Tax Fund Project Table Fund 51

Acct No	Project Number	Project Name		FYE 2024 /ised Budget	FYE 202 Prelimina		F	FYE 2026	F	YE 2027	FYE 2	028		FYE 2029	-	BEYOND 5 YEARS
				E	KPENDITU	RES	5									
I. Bond Fu	nded															
51796639	NFB001	Griffin Park Remodel		3,409,725		-		-		-			-	-		-
51795546	NFB002	Indoor Aquatic Facility		494,121		-		-		-		-	-	-		-
51796601	NFB003	Indoor Sports Facility		51,144		-		-		-		-	-	-		-
51794442	NFB005	Community Sports Park Development		203,068		-		-		-			-	-		-
51792205	NFB006	Reaves Park Remodel		16,886		-		-		-		-	-	-		-
51790050	NFB019	Andrews Park Improvements		29,970		-		-		-		-	-	-		-
		SUBTOTAL BOND FUNDED	\$	4,204,914	\$	-	\$	-	\$	-	\$	-	\$	-	\$	-
II. Paygo Fι 051-	unded NFP	Canadian River Park Development		-		-		-		-		-		-		-
51795500	NFP100	Public Arts Projects		513.609		-		-		-			-	-		-
51798830	NFP101	Neighborhood Park Improvements		652,977	65(	0.000		650,000		650,000	60	0.000	)	700.000		700,000
51794442	NFP103	Lease Payments for Griffin Park		80.000		0.000		80.000		80,000		0,000		80,000		100,000
51798830	NFP104	New Neighborhood Park Development		1,094,787	0.	-,000							_			-
51796674	NFP106	Saxon Park Development		1,251,581		-		-		-		_	-	-		-
51790097	NFP107	New Trail Development Throughout Town				-		-		-			-	-		-
51594403	NFP109	James Garner Blvd: Flood to Acres		663.368		-		-		-			-	-		-
51790601	NFP110	Young Family Athletic Center PayGo		10,688,868		-		-		-			-	-		-
51793365	NFP111	New Senior Citizens Center		3,037,300		-		-		-			-	-		-
51596688	NFP112	Flood Ave MultiModal Path NF		1,082,224		-		-		-		-	-	-		-
51594405	NFP120	Traffic and Road Improvements		929,446		-		-		-		-	-	-		-
		SUBTOTAL PAYGO FUNDED	\$	19,994,160	\$ 730	0,000	\$	730,000	\$	730,000	\$68	0,000	)\$	780,000	\$	700,000
	TOTAL		*	24 400 074	¢ 70		¢	720.000	*	720.000	¢ 60	0.000		790.000	¢	700.000
	TOTAL	NORMAN FORWARD FUND 51 PROJECTS	Þ	24,199,074	\$ 730	),000	\$	730,000	Þ	730,000	\$68	0,000	1 3	780,000	Ą	700,000



Project Title:	Neighborhood Park Improvements	Project Type:	Parks & Recreation
Project Category:	Parks and Recreation	Project Number:	NFP101
Department:	Parks & Recreation	Account Number:	051-9830-452
Manager:	Bethany Grissom	Begin & End Dates:	7/1/2023 To 6/30/2030
Ward(s):	All	Life Expectancy:	25 years

#### **Detailed Project Description:**

This project is designated to make improvements to all the neighborhood parks in the City of Norman. The level of improvement needed at each park varies from site to site; however, there is work to do at each park. Staff will prioritize and execute a plan for each park, in a way that maximizes our bidding prices each year to get the best value for similar improvement that may occur in the various parks. We will use the 2009 Parks and Recreation Master Plan as a guiding document for these improvements, along with continued staff evaluations of each park site on an annual basis to determine each park site's needs in the year when funding is available to tackle any given site. When possible, input from the neighborhoods served by each each park site will be gathered as part of the renovation process.

Account & Object	Total ALL Fiscal Years	Actual Prior Years	Budget FYE 2024	FYE 2025	FYE 2026	FYE 2027	FYE 2028	FYE 2029	Beyond 5 Years
46201 - DESIGN	\$0								
46001 LAND	\$0								
46701 UTILITIES	\$0								
46101 CONST	\$6,500,000	\$1,900,000	\$650,000	\$650,000	\$650,000	\$650,000	\$600,000	\$700,000	\$700,000
46301 MATLS	\$0								
TOTAL	\$6,500,000	\$1,900,000	\$650,000	\$650,000	\$650,000	\$650,000	\$600,000	\$700,000	\$700,000

#### • Expenditure Schedule Through Account 051-9830-452 by Fiscal Year

Operating	Impact:
Operating	Impact:

Moderate

General Fund

The parks scheduled for renovation in FYE2025 included William Morgan, Russel Bates and Pebblebrook Parks, with continued small projects at other parks to improve the park shelters, landscapes and amenities as-allowed by the annual funding.

This Project Needs Assistance From:	Bldg Maint	IT	Pub Wks	Utils	Parks
Reimbursable Account?					
Is This Project Funded From More Tha	n One Sourc	e? No	If Yes	s, Please Sp	pecify

\*Project includes multiple city funds or State and Federal funds.



Project Title:	Griffin Land Lease Payments	Project Type:	Transportation w/ St or Fedl Funds
Project Category:		Project Number:	NFP103
Department:		Account Number:	51794442
Manager:		Begin & End Dates:	То
Ward(s):		Life Expectancy:	15 years

#### **Detailed Project Description:**

Lease payments for the Griffin property, including current Sutton Wilderness Park, Griffin Park, and Frances Cate Park.

#### <u>: Expenditure Schedule Through Account 51794442</u> **by Fiscal Year:**

Account & Object	Total ALL Fiscal Years	Actual Prior Years	Budget FYE 2024	FYE 2025	FYE 2026	FYE 2027	FYE 2028	FYE 2029	Beyond 5 Years
46201 - DESIGN	\$0								
46001 LAND	\$80,000			\$80,000					
46701 UTILITIES	\$0								
46101 CONST	\$0								
46301 MATLS	\$0								
TOTAL	\$80,000	\$0	\$0	\$80,000	\$0	\$0	\$0	\$0	\$0

<b>Operating Impact:</b>	High		Fund(s)	Impacted				
This Project Needs A	ssistance From:	Bldg Maint	IT	Pub Wks	Utils	Parks		
Reimbursable Accou	<u>nt?</u>							
Is This Project Funded *Project includes multiple c			<u>ce?</u> No		, Please Sp h Sources:			




Photo courtesy of Visit Norman

## PARK LAND AND DEVELOPMENT FUND

#### CAPITAL IMPROVEMENTS PLAN

## PARK LAND AND DEVELOPMENT FUND - 52

#### ASSUMPTIONS

- 1. Revenues are earmarked for capital improvements to neighborhood and community parks
- 2. The funds specifically designated for community public parks improvements can only be spent in Griffin Community Park, Reaves Community Park, Andrews Community Park, Sutton Urban Wilderness Area, John Saxon Park and Ruby Grant Park.
- 3. The funds specifically designated for neighborhood parks, paid with the building permit for any new dwelling, may be spent to improve the neighborhood public park serving that dwelling, or nearby park.
- 4. Neighborhood park improvements will be scheduled when the Parks Board and City Council determine that there have been sufficient residential units constructed to warrant a capital project and sufficient fees have been collected to construct the project. This information changes daily and is maintained by the Parks Department.
- 5. No new projects are scheduled for FYE 25.

**PARK LAND AND DEVELOPMENT - FUND 52** 

	- 4	FYE 23 ACTUAL	AD	FYE 24 ADOPTED	ES' F	FYE 24 ESTIMATED	PRE	FYE 25 PRELIMINARY	PRO	FYE 26 PROJECTED	PRO	FYE 27 PROJECTED	PRO	FYE 28 PROJECTED
1 Beginning Fund Balance	φ	792,355	φ	504,558	φ	853,282	φ	221,518	φ	316,518	φ	411,518	φ	506,518
z 3 Revenues														
4 Interest/Investment Income	θ	15,543 24 160	θ	10,000	<del>ഗ</del>	10,000	θ	10,000	<del>ഗ</del>	10,000 50,000	φ	10,000	φ	10,000
		24,130 14,850		35,000		35,000		35,000		35,000		35,000		35,000
		5,494		ı		,				ı		ı		'
8 I/F Transfer - Capital						'				•		•		
9 10 Total Revenue	e e	60.037	e.	95,000	e.	95 000	¢.	95 000	e.	95,000	e.	95 000	e.	95,000
				00000	•	000,000	<i>•</i>	000,000	<i>•</i>		•	000	>	000,000
12 Expenditures														
13 Community Park Projects	Ф		θ	300,000	ŝ	688,022	θ		θ	ı	φ	'	φ	'
14 Neighborhood Park Projects		'		ı		38,742		'		·		·		ı
15 Parkland acquisition		'		ı		ı		'		ı		ı		'
16 I/F Transf - Norman Forward		'												
_		'				•		'						
_		'				•		'		'		'		
		•				•		•		•		•		•
		•		•		•		•		•		•		•
21 Audit Accruals/Adjustments		(890)		'		1		'		ı		,		'
22														
23 Total Expenditures	θ	(890)	φ	300,000	φ	726,764	θ	'	θ	•	θ		θ	
25 Net Difference	<del>G</del>	60.927	¢.	(205 000)	¢.	(631.764)	¢.	95,000	<del>v</del> .	95,000	¢.	95 000	¢.	95,000
26	•					·····								
27 Ending Fund Balance	÷	853,282	θ	299,558	θ	221,518	φ	316,518	ŝ	411,518	θ	506,518	θ	601,518
28														
œ														
	Ф	113,340	ф	(110,810)	θ	(524,682)	θ	(474,682)	θ	(424,682)	φ	(374,682)	φ	(324,682)
		1,425,180		1,097,533		1,421,438		1,456,438		1,491,438		1,526,438		1,561,438
32 Reserve for Park Land		(685,238)		(687,165)		(675,238)		(665,238)		(655,238)		(645,238)		(635,238)
34 Total Reserves	ø	853,282	ю	299,558	ŝ	221,518	ъ	316,518	ŝ	411,518	ω	506,518	ф	601,518

#### Park Land Development Fund Project Table Fund 52

Acct No	Project Number	Project Name	FYE 2024 Revised Budget	FYE 2025 Preliminary	FYE 2026	FYE 2027	FYE 2028	FYE 2029	BEYOND 5 YEARS
			EXPEN	IDITURES					
		COMMUNITY PARKS							
52792205	PC0013	Volleyball Court Improvements Reaves	12,035	-	-	-	-	-	-
52794442	PC0018	Sports Complex Bleachers	474	-	-	-	-	-	-
52790074	PC0019	Sutton Wilderness Trail	43,967	-	-	-	-	-	-
52795518	PC0022	Legacy Pk Foundation Strm Damg Repair	22,020	-	-	-	-	-	-
52790050	PC0023	Andrews Park Master Plan	50,000	-	-	-	-	-	-
52792205	PC0024	Reaves Park Restroom Building	260,000	-	-	-	-	-	-
52792205	PC0027	Reaves Park Maintenance Building	300,000	-	-	-	-	-	-
		Subtotal Community Parks	\$ 688,496	\$-	\$-	\$-	\$-	\$-	\$-
		NEIGHBORHOOD PARKS							
52770342	PR0129	The Links Park Improvements	25,000	-		-	-	-	-
52796609	PR0155	Brookhaven Park Improvements	5,943	-	-	-	-	-	-
52793067	PR0171	Summit Lakes Park Improv	7,325	-	-	-	-	-	-
		Subtotal Neighborhood Parks	\$ 38,268	\$-	\$-	\$-	\$-	\$-	\$-
	тс	OTAL PARK DEVELOPMENT FUND 52 PROJECTS	\$ 726,764	\$ -	\$ -	\$ -	\$ -	\$ -	\$ -



Jim (James Garner) with nephews Terry Bumgarner (left) and Scott Bumgarner (right) when James Garner was inducted into the Cowboy Hall of fame at the National Cowboy & Western Heritage Museum in Oklahoma City, Oklahoma.

(Photo courtesy of Scott Bumgarner)

## UNIVERSITY NIRTH PARK TIF FUND

#### CAPITAL IMPROVEMENTS PLAN

## **UNIVERSITY NORTH PARK TIF FUND - 57**

#### ASSUMPTIONS

- 1. This fund accounts for proceeds of specific revenue sources that are legally restricted to expenditure for specific purposes.
- 2. Projects were identified and approved by City Council in accordance with the provisions of the Local Development Act.
- 3. The Tax Increment Finance District was created to facilitate development and improvements in an area where such improvement would not have otherwise occurred.
- 4. The University North Park Area includes land adjacent to 24th Avenue NW, between Robinson Street and Tecumseh Road.
- 5. No new projects are scheduled for FYE 25.

University North Park TIF - Fund 57

		FYE 23 ACTUAL	4	ADOPTED	Ш	FYE 24 ESTIMATED	Ы	FYE 25 PRELIMINARY		FYE 26 PROJECTED	۵.	FYE 27 PROJECTED	Ē	FYE 28 PROJECTED
1 Beginning Fund Balance	φ	10,535,206	φ	5,462,042	φ	10,860,713	φ	5,866,167	φ	5,941,911	φ	5,965,911	φ	5,989,911
3 Revenues 4 Interest Income	θ	334,392	÷	24,000	÷	24,000	\$	24,000	\$	24,000	¢	24,000	÷	24,000
Misc Income BID Assessment Receipts		10,644 189,356		200,000		200,000		200,000						
Total Revenue	\$	534,392	ь	224,000	ь Ф	224,000	¢	224,000	¢	24,000	\$	24,000	ь	24,000
y 10 Expenditures 11 Services /Maintenance	<del>ა</del>	4,610	÷	11,371	с Ф	11,371	φ	11,371	φ		÷		<b>ф</b>	
BID Expenses Capital Projects		104,141 100,134		136,885 -		289,872 4,917,303		136,885 -						
Audit adjustments I/F Transf - Norman Forward Fund														
Total Expenditures	\$	208,885	<del>ه</del>	148,256	\$	5,218,546	\$	148,256	\$		<del>ه</del>		<b>\$</b>	
18 19 Net Difference	<del>о</del>	325,507	\$	75,744	\$	(4,994,546)	\$	75,744	\$	24,000	φ	24,000	\$	24,000
20 21 Ending Fund Balance	<del>(</del>	\$ 10,860,713	φ	\$ 5,537,786		\$ 5,866,167	6	5,941,911	6	\$ 5,965,911	<b>φ</b>	\$ 5,989,911	6	\$ 6,013,911
23 Reserves 23 Reserved for BID	ι •	676,320	¦ ∽	585,864		586,448	l o	1	l o	649,563	<del>ه</del> ا	649,563	i • •	649,563
25 Available for Debt Kepayment 26 Uhreserved		- 10,184,393		- 4,951,922		- 5,279,719		- 5,292,348		- 5,316,348		- 5,340,348		- 5,364,348
2/ 28 Total Reserves	<del>ഗ</del>	10,860,713	s s	5,537,786	с Ф	5,866,167	φ	5,941,911	φ	5,965,911	\$	5,989,911	φ	6,013,911

#### University North Park Tax Incremnet Finance District Fund Project Table Fund 57

Acct No	Project Number Project Name	FYE 2024 Revised Budget	FYE 2025 Preliminary	FYE 2026	FYE 2027	FYE 2028	FYE 2029	BEYOND 5 YEARS
		EXPE	NDITURES					
57595512	UT0008 Economic Development	367,669	-				-	-
57595552	UT0011 Robinson Street West of I-35 (MATCH Fund 5	0) 678	-				-	-
57595552	UT0015 24th & Flood at Tecumseh Intersection	2,478,984	-				-	-
57595512	UT0016 Legacy Park Parking Lot	-	-				-	-
57796601	UT0017 Recreation Facility	2,069,971	-				-	-
	TOTAL UNIVERSITY NORTH PARK TIF FUND 57 PROJ	ECTS \$ 4,917,302	\$-	\$-	\$-	\$-	\$-	\$-



# CENTER CITY TIFFUND

#### CAPITAL IMPROVEMENTS PLAN

#### **CENTER CITY TAX INCREMENT FINANCE DISTRICT FUND - 58**

#### ASSUMPTIONS

- 1. The Norman City Council adopted the Norman Center City Project Plan and Tax Increment Finance District No. 3 on December 19, 2017 (O-1718-27).
- 2. The project plan authorizes \$44,000,000 in project costs for public infrastructure, and an additional \$3,400,000 in projects costs for contingencies and implementation/administration costs.
- 3. The project plan authorizes 90 percent of the incremental tax revenue generated from increases in property taxes resulting from new private investment in the Increment District to be used to pay authorized project costs.
- 4. In FYE 25, there are no new projects scheduled.

		FYE 23 ACTUAL	4	FYE 24 ADOPTED	Ш	FYE 24 ESTIMATED	РК	FYE 25 PRELIMINARY	Ц	FYE 26 PROJECTED	Ē	FYE 27 PROJECTED	ī	FYE 28 PROJECTED
1 Beginning Fund Balance	θ	891,421	φ	2,207,281	ь	2,685,064	φ	3,882,324	φ	5,354,738	φ	6,885,969	\$	8,478,370
2 3 Revenues 4 Property Tax 6 Interest Income	φ.	1,767,205 26,438	<b>φ</b>	1,470,414 2,000	<b>ф</b>	1,413,860 2,000	\$	1,470,414 2,000	\$	1,529,231 2,000	φ.	1,590,400 2,000	\$	1,654,016 2,000
12 13 Subtotal	<b>ω</b>	1,793,643	φ	1,472,414	\$	1,415,860	÷	1,472,414	÷	1,531,231	φ	1,592,400	\$	1,656,016
14 15 I/F Transf - General Fund	θ		θ		⇔	,	θ		θ	,	θ		⇔	·
16 Total Revenue	<b>ω</b>	1,793,643	φ	1,472,414	с.	1,415,860	÷	1,472,414	÷	1,531,231	φ	1,592,400	÷	1,656,016
19 20 Expenditures 21 Capital Projects 22 Audit adjustments 23 I/F Transf - General Fund	φ 		<b>в</b>	1 1	<b>∽</b>	218,600 -	<b>в</b>		<b>в</b>		φ		<b>в</b>	
24 25 Total Expenditures	<b>φ</b>		φ		60	218,600	ь С		ь С	-	φ		\$	-
27 Net Difference	<b>ω</b>	1,793,643	φ	1,472,414	с.	1,197,260	÷	1,472,414	с Ф	1,531,231	φ	1,592,400	÷	1,656,016
26 29 Ending Fund Balance 30	φ	\$ 2,685,064	<del>ب</del>	3,679,695	<b>σ</b>	3,882,324	ь	5,354,738	ь	6,885,969	<b>σ</b>	\$ 8,478,370	<del>ہ</del> ا	10,134,386
31 Reserves 32 Unreserved	θ	- 2,685,064	ŝ				\$		\$		φ	- 8,478,370		
35 Total Reserves	<b>φ</b>	2,685,064	с Ф	3,679,695	6	3,882,324	¢	\$ 5,354,738	\$	6,885,969	φ	8,478,370	¢	10,134,386

Center City TIF - Fund 58

#### Center City Tax Incremement Finance District Fund Fund 58

Acct No	Project Number Project Name		FYE 2024 rised Budget	FYE 2025 Preliminary	FY	E 2026	FYE 2027	FYE 2028	FYE 2029	BEYOND 5 YEARS
EXPENDITURES										
58593388	BG0089 CC TIF Urban Design/ Implementation Plan TOTAL CENTER CITY TIF FUND 58 PROJECT	S \$	218,600 218,600	- \$ -	\$	-	<u>-</u>	<u>-</u> \$ -	- \$ -	<u>-</u>

Possible Public Art Piece in Center of Multilane Roundabout

400000

Possible Robinson Street Bridge Aesthetics



James Garner Ave. Bridge Construction

Roundabout Construction

## ARTERIAL ROAD RECOUPMENT FUND

#### CAPITAL IMPROVEMENTS PLAN

#### **ARTERIAL ROAD RECOUPMENT FUND - 78**

#### ASSUMPTIONS


- 1. This fund accounts for the proceeds of a specific revenue that is legally restricted to expenditure for specific purposes.
- 2. Revenue is received from property owners either before development or at the time of land development for all local arterial street construction costs, which they would normally incur under development regulations.
- 3. Capital Sales Tax revenues, totaling \$2,947,732, were transferred from the Capital Fund (Fund 50) to this fund to create the initial funding, with the intent that future revenues would be received as land would be developed, and thereby there would be a revolving funding source to continue the program. The Capital Fund was repaid \$173,280 in FYE 02 and \$27,200 in FYE 07.
- 4. There is no new funding for projects in FYE 25. Additional project appropriations will be presented to council for consideration if they are identified.

78
ND
Γ
Ł
ΜЩ
ПП
õ
ЯЩ И
S
AD
RO
AL
R
R
AF

FYE 24 FYE 24 FYE 25 FYE 26 FYE 27 FYE 28 DOPTED ESTIMATED PRELIMINARY PROJECTED PROJECTED	444 \$ 793,987 \$ 793,987 \$ 793,987 \$ 793,987	· · ·	· & · & · & ·	чч •	· · · · · · · · · · · · · · · · · · ·	· · · · · · · · · · · · · · · · · · ·	¢ 703.087 ¢	0 1 a0'a01 a 1 a0'a01 a 1 a0'a01 a
444 \$		<del>∽</del>	ι <del>σ</del>	<del>φ</del> • •	φ 	φ 	444 \$	
	\$ 773,444	φ	\$	φ	\$	\$	\$ 773,444	
FYE 23 ACTUAL	\$ 773,444	20,543 -	\$ 20,543			20,543	793,987	
	φ	ŝ	φ	φ	φ	<del>ه</del>	ۍ ا	
	1 Beginning Fund Balance	3 Revenues 3 Revenues 4 Reimbursements/Interest 5 I/F Transf - Capital Fund	Total Revenues	9 Expenditures 10 Capital Projects 11 Audit Adjustments	Total Expenditures	15 Net Difference	10 17 Ending Fund Balance	

#### Arterial Road Recoupment Fund Project Table Fund 78

Acct No	Project Number	Project Name		E 2024 ed Budget	FYE 2025 Preliminary	FYE	2026	FYE 2027	FYE 2028	FYE 2029	BEYOND 5 YEARS
				EXPE	NDITURES						
78599964	AR	TBD		-	-		-	-	-	-	-
78595517	AR	TBD		-	-		-	-	-	-	-
TOTAL	ARTERIAL F	ROAD RECOUPMENT FUND 78 PROJECT	S\$	-	\$ -	\$	-	\$-	\$ -	\$-	\$ -



Young James Scott Bumgarner (James Garneer) photo courtesy of Terry Bumgarner (nephew)

# APPENDIX

## **APPENDIX**

### Unfunded Project Requests FYE 25

Department	Amount		
Fire	Request Fire Station 1 Rebuild	\$	5,962,500
Fire	Fire Station 10 Eastside	ŝ	7,106,750
IT	ERP Replacement Project	Š	350,000
п	Security System Replacement	Š	290,000
PD	Police Training Range Tower	Š	195,000
PD	Police Training Facility Security	Š	225,000
PD	Police Training Berm Reno	Š	4,750,000
PD	ECOC Vehicle Storage	Š	1,500,000
PD	Building B Space Updates	\$	550,000
Parks	Downtown Holiday Decorations	\$	70,000
Parks	AWE Parking Expansion	\$	275,000
Parks	Kidspace Playground Replace	\$	80,000
Parks	Little Axe Sports Complex upgrades	\$	200,000
Parks	New Community Park Splashpad	\$	700,000
Parks	Park Sign Update	\$	50,000
Parks	Public Beautification	\$	150,000
Parks	Ruby Grant Football Field Upgrade	\$	55,000
Parks	Ruby Grant Maintenance Building	\$	425,000
Parks	Tennis and Pickleball Projects	\$	175,000
Parks	Sooner Theatre Upgrades	\$	100,000
Parks	Westwood Aquatics Upgrade	\$	1,500,000
Parks	YFAC Parking Expansion	\$	375,000
Public Works	Cedar Lane Road Extension	\$	2,000,000
Public Works	Main St 2 Way Conversion	\$	600,000
Public Works	Fleet Facility Reno	\$	619,748
Public Works	CNG Station Compressor Replace	\$	1,420,000
Public Works	Bishop Creek Rehab	\$	2,463,000
Public Works	12th/Alameda Intersection Study	\$	50,000
Public Works	12th East/Beaumont Signal	\$	150,000
Public Works	Alameda/Crawford Intersection Study	\$	50,000
Public Works	Boyd/Classen Intersection Study	\$	50,000
Public Works	Classen/Post Oak Signal	\$	100,000
Public Works	Main/Wylie Signal	\$	100,000
Public Works	Paving Area West of Traffic Office	\$	125,000
Public Works	Rock Creek/Pendleton Signal	\$	100,000
Public Works	SH9 Multimodal 72nd to 96th	\$	225,000
Public Works	ADA Bus Stop Remediation	\$	112,035
Public Works	Municipal Complex Parking Exp	\$	390,000
Public Works	Transit Center Paving	\$	156,500
Public Works	West Gray St Parking Lot	\$	221,000

#### **GLOSSARY OF TERMS and ACRONYMS**

ACOG – Association of Central Oklahoma Governments.

ADA – American Disabilities Act

**AERATION** – The addition of air or oxygen to water or wastewater, usually by mechanical means, increases dissolved oxygen levels and maintains aerobic conditions.

ARR – Arterial Road Recoupment.

ASSETS – Resources owned or held by the City, which have monetary value.

**BASIN** - An area defined by the network of sewer line segments that are tributary to and terminate at a designated and control point.

**BIOSOLIDS** – Solid organic matter recovered from municipal wastewater treatment that can be beneficially used, especially as a fertilizer. Biosolids are solids that have been stabilized within the treatment process, whereas sludge has not.

**BOND** - A written promise to pay a sum of money on a specific date and at a specified interest rate. The interest payments and the repayments of the principal are detailed in a bond ordinance. The most common types of bonds are general obligation (GO) and revenue (Water/Sewer) bonds. These are most frequently used for construction of large capital projects, such as buildings and streets.

**BUDGET** - A plan of financial operation embodying an estimate of proposed means of financing them. The term usually indicates a financial plan for a single fiscal year. The term "budget" is used in two senses in practice. Sometimes it designates the financial plan presented to the City Council for adoption and sometimes it designates the plan finally approved by the body. It is usually necessary to specify whether the budget under consideration is preliminary and tentative or whether the appropriating body has approved it.

**BUDGETARY CONTROL** - The control or management of the organization in accordance with an approved budget for the purpose of keeping expenditures within the limitations of available appropriations and available resources.

**CAPITAL IMPROVEMENT CHARGE (CIC)** – A charge placed upon all consumers and users for sewer or water service furnished by the City. The current CIC is 1.00 per month for a residential customer. City code section 21-107(a)(1) requires the CIC amount to equal 60 percent of the actual monthly sewer charge for commercial and industrial customers. The CIC was implemented on March 24, 1970 as part of Ordinance 2156.

CIP - Capital Improvement Project or Capital Improvements Plan.

CAPITAL OUTLAY - Expenditures that result in the acquisition of or additions to fixed assets.

**CAPITAL PROJECT FUNDS** – An accounting fund type recommended by the Oklahoma Municipal Budget Act to account for financial resources segregated for the acquisition, construction or other improvement related to Capital Facilities other than those accounted for in Enterprise Funds and Trust Funds.

**CLEANOUT** - Outside access point on a property owner's service lateral that allows for cleaning in the event of a blockage.

**COLLECTION SYSTEM** – In wastewater, a system of conduits, generally underground pipes, that receives and conveys sanitary wastewater and/or stormwater. In water supply, a system of conduits or canals used to capture a water supply and convey it to a common point.

**COMCD** – Central Oklahoma Master Conservancy District.

**CONNECTION FEE** – Previously known as the tap fee, was first developed in 1970. A charge for sewer or water connection based upon the size of the service line leading into and to be utilized for the furnishing of water or sewer to any use or structure. Monies received from the Connection charge are proportionally divided between the City of Norman's Water and Wastewater funds. Collected fees are used to fund activities performed in both the water and sewer utility systems.

**CORE AREA** – The area bounded by Berry Road on the west, Robinson Street on the north, 12<sup>th</sup> Avenue on the east, and Constitution/Imhoff extended on the south.

**COST ALLOCATION** - Distribution of costs of centrally provided support services such as management, accounting, purchasing, payroll, information services and legal.

**DEBT SERVICE** - The City's obligation to pay the principal and interest of general obligation and revenue bonds according to a predetermined payment schedule.

**DISINFECTION** – The selective destruction of disease-causing microbes through the application of chemicals or energy.

**DIVISION** - A sub-section of a Department which carries out a specific line of work assigned to the Department.

EFFLUENT – Partially or completely treated water or wastewater flowing out of a basin or treatment plant.

**EID** – Environmental Information Document is the document which provides the basic information about a project and its environmental effects.

**ENCUMBRANCE** - A commitment related to unperformed contracts or goods or services. Encumbrances represent the estimated amount of expenditures ultimately to result if unperformed contracts in process are completed.

**ENTERPRISE FUND** - A fund established to account for operations that are financed and operated in a manner similar to private business enterprises, where the intent of the governing body is that the costs of providing goods or services to the general public on a continuing basis be financed or recovered primarily through user charges.

EPA – Environmental Protection Agency.

**EXCISE TAX** - An excise tax is any tax that is not an ad valorem tax and is generally imposed on the performance of an act, engaging in an occupation, or enjoying a privilege. An ad valorem property tax is a tax imposed on the basis of the "value of the article or thing taxed." An ad valorem tax is usually imposed at recurring intervals on the same piece of property.

**EXPENDITURES (EXPENSES)** - Decrease in net total assets. Expenses represent the total cost of operations during a period regardless of the timing of related expenditures.

**FACE VALUE (PAR, PRINCIPAL)** – The full amount of an investment security, usually appearing on the face of the instrument.

FHWA – Federal Highway Administration.

**FIDUCIARY FUNDS (TRUST & AGENCY FUNDS)** – An accounting fund type recommended by the Oklahoma Municipal Budget Act to account for assets held by the municipality as trustee or agent for individuals, private organizations or other governmental units or purposes.

**FISCAL YEAR (FY)** - The time period designated by the City signifying the beginning and ending period for recording financial transactions. The City of Norman has a fiscal year of July 1 through June 30.

**FIXED ASSETS** - Long-lived tangible assets obtained or controlled as a result of past transactions, events or circumstances. Fixed assets include buildings, equipment and improvements other than building and land.

**FUND** - A fiscal and accounting entity with a self-balancing set of accounts recording cash and other financial resources, together with all related liabilities and residual equities or balances, and changes therein, which are segregated for the purpose of carrying on specific activities or attaining certain objectives in accordance with special regulations, restrictions, or limitations.

FUND BALANCE - Fund Balance is the excess of assets over liabilities.

**FUND BALANCE - RESERVED FOR DEBT SERVICE** - A portion of fund balance that is legally restricted to the payment of long term debt principal and interest maturing in future years.

**GENERAL FUND** – An accounting fund type recommended by the Oklahoma Municipal Budget Act to account for all moneys received and disbursed for general governmental purposes.

**GENERAL OBLIGATION BONDS (GO or GOB)** - Legal debt instruments that finance a variety of public projects such as streets, buildings, and improvements. These bonds are backed by the full faith and credit of the issuing government and are financed through property tax revenues.

**HEADWORKS** – The initial structure and devices located at the receiving end of a water or wastewater treatment plant.

HVAC – Heating, ventilation and air conditioning.

IAV – Individually assessed vehicle.

**IMPACT FEES** – Set aside fees collected from developers causing infrastructure adjustments to the community. Monies to be used as the development further impacts the municipality.

I/I - An abbreviation for Infiltration and Inflow into the Sanitary Sewer System.

**INFILTRATION** - Groundwater that enters into the sanitary sewer through defects in the pipes and manholes such as cracks, separated joints, deteriorated manhole components, building foundation drains, and defective service laterals.

**INFLOW** - Surface stormwater that enters into the sanitary sewer through direct sources such as vented manhole covers, downspouts, area drains, and uncapped cleanouts.

**INFLUENT** – Water or wastewater flowing to a basin or treatment plant.

**INTERCEPTOR** - Sanitary sewer interceptors are those lines that convey sewage from neighborhood to neighborhood in route to the wastewater treatment plant. Pipe diameters are generally larger than lines placed within residential developments.

**INTERCEPTOR SEWER** - A sewer that receives flow from a number of other sewers or outlets for disposal or conveyance to a treatment plant.

**INTERGOVERNMENTAL REVENUE** - Grants, entitlements and cost reimbursements from another federal, state or local government.

**INTERNAL SERVICE FUND** - A fund used to account for the financing of goods or services provided by one department or agency to other departments of a government, on a cost- reimbursement basis.

**ISSUER** – A political subdivision (city, county, state, authority, etc.) that borrows money through the sale of bonds or notes. The Norman Utilities Authority and the Norman Municipal Authority are issuers of Revenue Bonds.

LAND APPLICATION – The disposal of wastewater or municipal solids onto land under controlled conditions.

**LEVY** - (Verb) To impose taxes, special assessments or service charges for the support of government activities. (Noun) The total amount of taxes, special assessments or service charges imposed by a government.

**LIABILITIES** - Debt or other legal obligations arising out of transactions in the past that must be liquidated, renewed, or refunded at some future date. This term does not include encumbrances.

**LIFT STATION** - A pumping facility that conveys wastewater flow, from an area that would not naturally drain to the wastewater treatment plant, into the gravity sewer system for delivery and treatment.

LINE ITEM BUDGET - A budget prepared along divisional line items focusing on what is to be bought.

MATURITY - The date the principal amount of an investment security becomes due and payable.

**NATIONAL POLLUTANT DISCHARGE ELIMINATION SYSTEM (NPDES)** – Program in the U.S. to issue, monitor, and enforce pretreatment requirements and discharge permits under the Clean Water Act.

**NON-EXCESSIVE I/I** - Measured inflow and infiltration within a sanitary sewer system that is considered more expensive to eliminate through rehabilitation than to transport and treat at the Municipality's wastewater treatment facilities.

**ODEQ** – Oklahoma Department of Environmental Quality.

**OG&E** – Oklahoma Gas and Electric Company.

**ODOT** – Oklahoma Department of Transportation.

**OPERATING BUDGET** - Plans of current expenditures and the proposed means of financing them. The annual operating budget is the primary means by which most of the financing acquisition, spending, and service delivery activities of the City are controlled. Municipalities are required by State Law to use annual operating budgets.

**OSHA** – Office of Safety and Health Administration.

**OVERFLOW** - A condition in which the wastewater flow rate in a sewer system exceeds the capacity of the sewer to the extent that raw wastewater is discharged directly to storm and drainage systems.

**PAYBACK ORDINANCE** – Ordinance (0-9697-30) allows the City Council to vote funds to pay costs of extending wastewater & water lines from an existing location to, along side or beyond the boundaries of a developer's new construction.

**PAYGO** – Cash basis of project funding, as opposed to incurring debt.

**PEAK FLOW** – Excessive flows experienced during hours of high demand; usually determined to be the highest 2-hour flow expected under any operational conditions.

**PROPERTY TAX** - Taxes levied on all real and personal property according to the property's valuation and the tax rate, in compliance with State Property Tax Code.

PUBLIC SECTOR - Those facilities operated and maintained by the Municipality.

**REAL PROPERTY** - Property classified by the State Property Tax Board including residential, single, and multi-family, vacant lots, acreage, farm and ranch improvements, commercial and industrial, and oil, gas, and other mineral reserves.

**REFUNDING** - A system by which a bond issue is redeemed by a new bond issue under conditions generally more favorable to the issuer (lower interest rate; fewer restrictions, etc.)

**REPLACEMENT COSTS** - The cost as of a certain date of a property which can render similar service (but which need not be of the same structural form) as the property to be replaced.

**RESERVE, DEBT** - A portion of fund balance equal to the average annual debt service requirement that has been reserved to provide assurance that resources are available to meet each fiscal year's debt service payment.

**RESERVE, CAPITAL** - A portion of fund balance equal to the average of the forecasted capital expenditures during the five year forecasted period has been reserved in each fiscal year budget to provide assurance that resources are available to provide for the normal replacement of depreciable assets.

**RESERVE**, (DEFICIT) - The amount by which fund balance does not meet all reserve requirements.

**RESERVE, LEGAL** - A portion of fund balance that may not be appropriated for expenditures or is legally segregated for a specific future use.

**RESERVE, OPERATING** - A portion of fund balance that has been reserved in each fiscal year budget to protect service delivery from unexpected revenue loss or expenditure requirement.

**RESERVE, SURPLUS** - A portion of fund balance that is not reserved for any specified purpose, and may be appropriated for one-time expenditures as needed.

**REVENUE** - Increases net total assets from other than expense refunds, capital contributions, and residual equity transfers. Funds received as income.

**REVENUE BONDS** - Legal debt instruments which finance public projects for such services as water or sewer. Revenues from the public project are pledged to pay principal and interest of the bonds.

**ROW** – Right of Way.

**SLUDGE** – Accumulated and concentrated solids generated within the wastewater treatment process that have not undergone a stabilization process.

**SPECIAL ASSESSMENT FUNDS** – An accounting fund type recommended by the Oklahoma Municipal Budget Act to account for the financing of public improvements or services deemed to benefit properties in a specified area, against which special assessments are levied.

**SPECIAL REVENUE FUNDS** – An accounting fund type recommended by the Oklahoma Municipal Budget Act to account for the proceeds of specific revenue sources and related expenditures separate and apart from other funds, but for which the specified revenues may be insufficient to meet the related expenditures.

**STATEWIDE REVOLVING FUND (SRF) LOANS** – Under the SRF program, municipalities can obtain up to 40 percent in matching funds for approved projects, when 60 percent of the construction costs can be obtained by the municipality on the open municipal bond market or from available funds of the municipality.

**STP-UZA** – Federal Surface Transportation Program (STP) funds sub allocated by formula to urbanized areas (UZA) with a population greater than 200,000. [Statutory Reference: Title 23, United States Code, 133(d)(3) and 133(f)] authorized under the Surface Transportation Act of 1990 as amended.

**SUBSIDY** – A gift or grant of public moneys to a private individual or corporation or to another governmental jurisdiction, or a gift or grant of moneys from one sub-entity to another within a governmental jurisdiction.

**SURCHARGE** - A condition in which the wastewater flow rate in a sewer system exceeds the capacity of the sewer lines to the extent that raw sewage begins to rise within manholes. A sewer surcharge is experienced in advance of a Backup and Overflow.

TARGET AREA - Area selected for further study under the sewer system evaluation survey (SSES).

**TAXES** - Compulsory charges levied by a government for the purpose of financing services performed for the common benefit.

**TIP** – Transportation Improvement Program is a three-year, prioritized listing of transportation needs in the TMA. The TIP is administered by ACOG, ODOT and FHWA.

TMA – Transportation Management Area is that area where ACOG plans for transportation needs.

**TMDL** – Total Maximum Daily Load is the amount of pollutants, from natural and man-made sources, which can be discharged to a specific body of water without causing harm to the water's quality or aquatic life. Any pollutant loading above the TMDL results in violation of applicable water quality standards.

**WASTEWATER TREATMENT PLANT INVESTMENT FEE (WWTPIF)** – A source of revenue for debt service and other capital and operational expenses of the Wastewater Treatment Plant improvements. The WWTPIF is the Norman Wastewater Utility's version of an impact fee that was authorized by Ordinance 9697-2 on July 23, 1996. The WWTPIF is a one-time charge paid at the time new homes or businesses are permitted for connection to the sewerage system.

WPA – Works Progress Administration.

**WW** – Wastewater.