

# **MERCER ISLAND UTILITY BOARD** 2021 SOLID WASTE RATE UPDATE



November 11, 2020

# Agenda

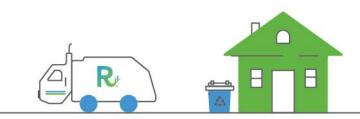


Introduction

2020 Year in Review


2021 Rate Increase

Q&A





# Introduction



#### Recology. WASTE ZERO

#### RECOLOGY IS:

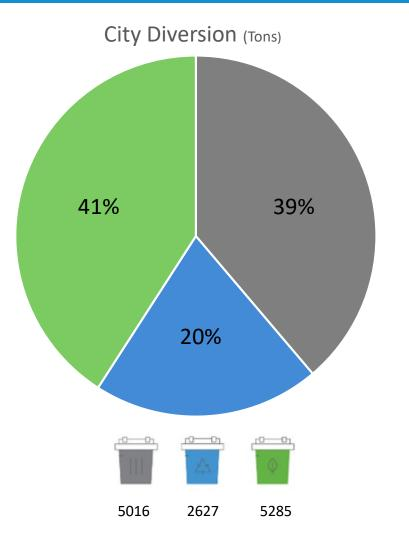
- 100% Employee-Owned
- A Resource Recovery Company

#### RECOLOGY PROVIDES:

- Collection Services
  - Residential: +6,400
  - Commercial/Multifamily: +500
- Recycle Processing
- Public Education & Outreach
- Retail Store/Drop-off Recycling

### **Operations – Waste Diversion**



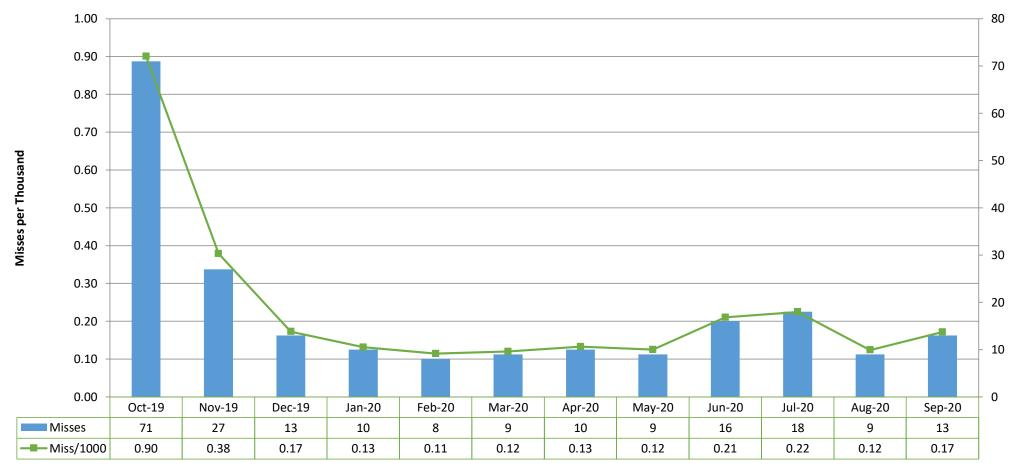




# **Operations - Misses**



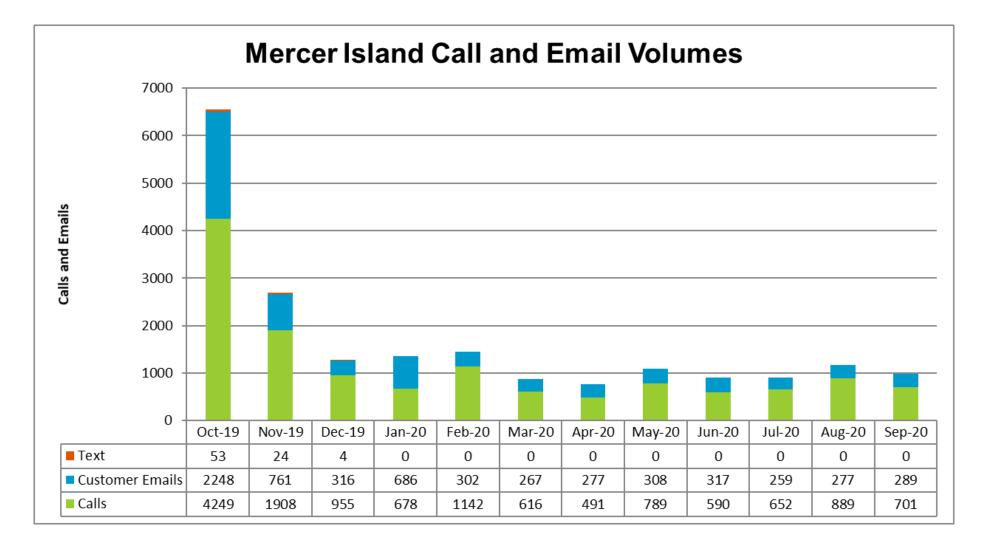
Misses/1000 Collections (target = <1)





### **Customer Service 2020**

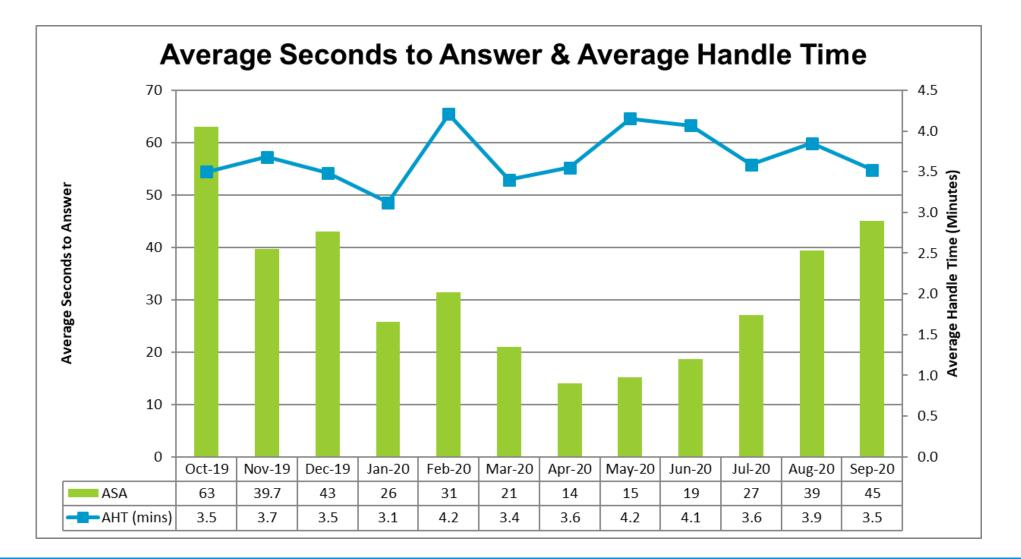






### **Customer Service 2020**







# 2020 Outreach



	DATE	GROUP TYPE	ORGANIZATION	OUTREACH TYPE
	1/20/2020	Multi-Family	Alijoya	Site Visit
	1/21/2020	Multi-Family	Alijoya	Presentation
	2/6/2020	Commercial	Mercer Island Chamber of Commerce	Presentation
	2/18/2020	Community	Congregational Church	Presentation
	2/18/2020	Commercial	Paul Allen Estate	Site Visit
	2/27/2020	Community	Congregational Church	Materials
1001	200			

# 2020 Outreach: Post COVID-19

Recology. WASTE ZERO

- Virtual Presentations
- Virtual workshops
- Virtual technical assistance
- Educational videos
- Social Media campaigns

# Can you Recycle school artwork???



#### **RECYCLING REMINDER**



#### Sign the Pledge!

After you watch the videos with tips to help you recycle right, use the QR code or visit the link below to sign the pledge.



bit.ly/XXXXX



Thank you for doing your part to Recycle Right!



0



	2019 Period	2020 Period	% change to PY Index	% change to rates
CPI (3.3.1)	270.644	275.764	1.892%	1.892%

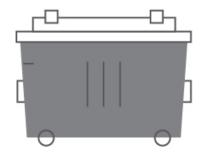
The collection fee component of the Contractor's service fees contained in Exhibit B, and the miscellaneous fees and charges contained in Exhibit B that do not have separate disposal fee components, for each level of service shall increase each year by one hundred percent (100%) of the annual percentage change in the Consumer Price Index (CPI) for Seattle-Tacoma-Bellevue, Urban Wage Earners and Clerical Workers, All items, Series ID: CWURS49DSA0 (1982-84=100) prepared by the United States Department of Labor, Bureau of Labor Statistics, or a replacement index. Adjustments shall be based on the twelve (12) month period ending June 30<sup>th</sup> of the previous year that the request for increase is made. For example, an adjustment to the Contractor's collection service charge effective January 1, 2021 will be based on the CPI for the twelve (12) month period ending June 30, 2020.





Two waste characterizations of the City's residential Recyclables stream will be conducted each calendar year, one on or about May 1 and the other on or about November 1. Each characterization will measure the percentage by weight of each of the following commodity types in the City's residential Recyclables stream: OCC, Mixed Paper, Mixed Glass, Tin/Steel Cans, Aluminum Cans, Mixed HDPE, Natural HDPE, PET. For each commodity type, the weighted average of the May 1 and November 1 percentages will be used for purposes of calculating the following January's credit/debit adjustment.

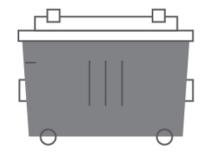






Residential Garbage Collection	Current Rate	January 1, 2021 Rate	Commercial Garbage Collection	Current Rate	January 1, 2021 Rate
32-Gallon Cart - Monthly	\$7.41	\$7.18	2YD - Weekly	\$238.14	\$241.38
32-Gallon Cart - Weekly	\$32.04	\$32.19	4YD - Weekly	\$451.73	\$457.74
64-Gallon Cart - Weekly	\$50.41	\$50.83	6YD - Weekly	\$665.34	\$674.13
96-Gallon Cart - Weekly	\$63.26	\$63.83	8YD - Weekly	\$872.42	\$883.86





# **Upcoming Events**









