

Manor Police Department

Monthly Report February 2023



Manor Police Department By The Numbers February

February	1151 Number of calls for service	41 Average calls per day		
	Total Training Hours	91		
	Mental Health Calls	10		
	Juvenile Detentions	4		

Interactions



5Community Events

Hosted Events

5External Events



0:02:26

Average response time



2.5

The average number of people an officer interacts with per call

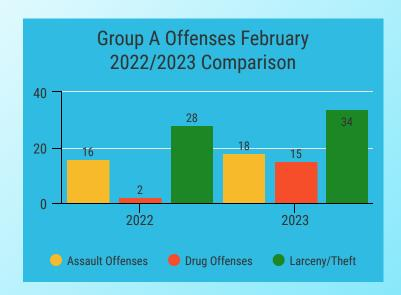


2,878

The estimated number people officers interact with on calls alone

Criminal Offenses

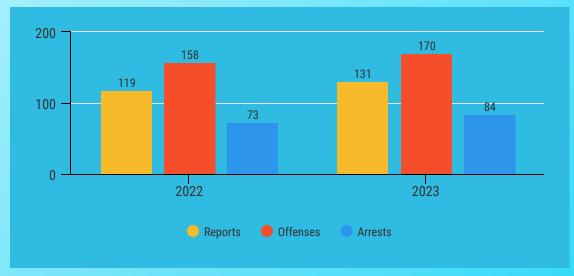
National Incident Based Reporting System



Offense Group	February 2022	February 2023
Group A*	74	77
Group B	61	61

Crime Type	February 2022	February 2023	
Persons	17	16	
Property	37	35	
Fraud	17	6	
Crimes against Children	0	5	

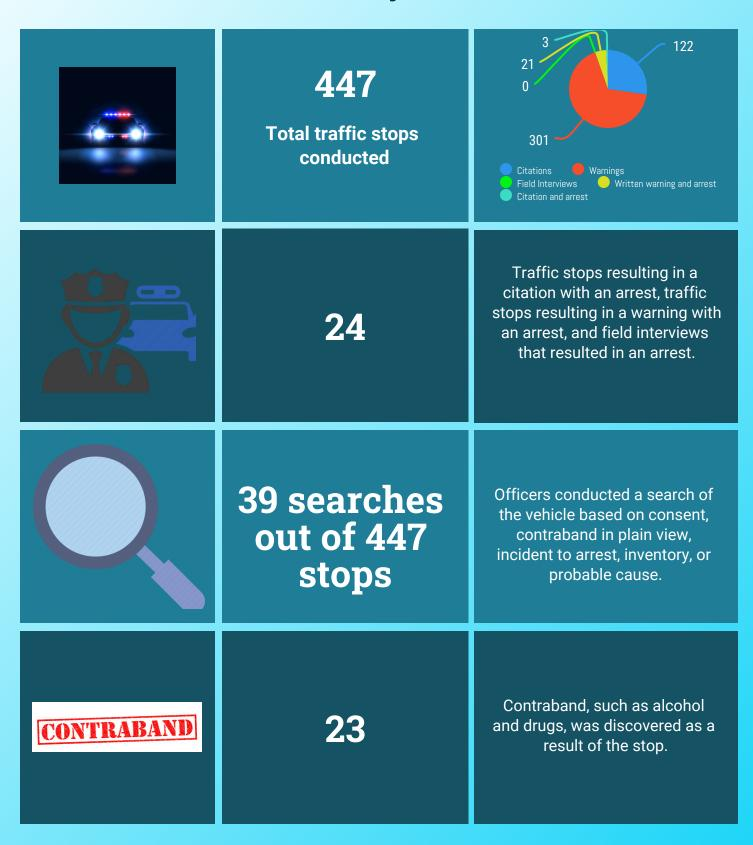
Incident Reports, Total Offenses, and Arrests



^{*}Group A offenses are 22 offense categories, including but not limited to assaultive offenses, sex offenses, larceny, arson, and prostitution, where extensive data is collected.

Group B offenses consist of 11 offense categories, including but not limited to bad checks, DWI, non-violent family offenses, and all other offenses, where only arrest data is collected.

Traffic Enforcement Analysis



Traffic Enforcement Analysis



19 Crashes Involving Alcohol or Drugs

28 DWI Arrests

DWI Arrests by the numbers*

LEADRS Law Enforcement Advanced Data Reporting System Manor Police Department DWI Profile - February 2023								
Sun	day	Monday	Tuesday	Wednesday	Thursday	Friday	Saturd	ay
1	1	2	4	2 1		6	2	
Total Case		The state of the s	20	Reason for C	Contact		12 AM	7
	28	Hispanic	20	Weaving/Fail to mai	ntain single lane	11		
				911 call or Dispatch	ed	8	1 AM	4
			7	Suspicious Vehicle/V	Welfare Concern	7	7	
A.,	- DAC: 0 144	Black		Speeding		7	2 AM	4
Averag	Average BAC: 0.144			Almost striking object or vehicle		6		
				Varying speed		5	3 AM	1
			1	Unnecessary acceler	ration or deceleration	5		
		White		Slow or failing to respond to officer's signals		3	4 AM	1
		l .		Ran stop sign/light		3		
Y				Turning with a wide	radius or improper turn	2	7 AM	1
11%	89%	Suspe	cted Impairment	Inappropriate or uni	usual behaviour (throwing	j 2	2	
1170	8570			Failure to signal or s	ignal inconsistent with a	cti 2	6 PM	1
21 to 29		Alcohol Only	25	Expired Registration	1	2		
	13			Driving on other tha	n designated roadway	2	2 7 PM	
		Alcohol Olly		Driving in opposing	lanes or wrong way	2		
30 to 39	30 to 39			Defective Equipmen	t	2	8 PM	1
				Stopping problems (too far, too short, or to je	r 1	OPIVI	_
40 to 49	4		3	Stopping in lane for	no apparent reason or un	re 1	9 PM	2
		Alcohol and		Requested by other	officer	1	9 PIVI	2
50 to 59	2	Drug		Improper or unsafe	lane change	1		
				Crash	_	1	11 PM	4