

Manor Police Department

Monthly Report January 2024



Manor Police Department By The Numbers

1731 Number of calls for service	56 Average calls per day
Total Training Hours	363
Mental Health Calls	10
Juvenile Detentions	7

Interactions



Community Events

Hosted Events

External Events



0:02:26

Average response time



2.5

The average number of people an officer interacts with per call.

1.67

The average number of people an officer interacts with per stop.



2440

1294 3734

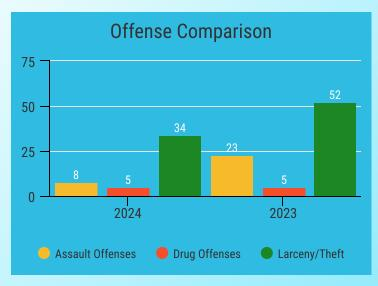
The estimated number with on calls alone.

with on stops alone.

The estimated number
The estimated number people officers interact people officers interact people officers interact with total.

Criminal Offenses

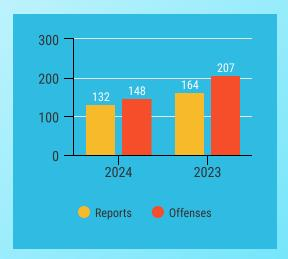
National Incident Based Reporting System



Offense Group	2024	2023
Group A	66	114
Group B	72	93

Crime Type	2022	2023	
Persons	10	25	
Property	40	76	
Fraud	8	4	
Crimes against Children	0	0	
Other	8	9	

Incident Reports, Total Offenses, and Arrests



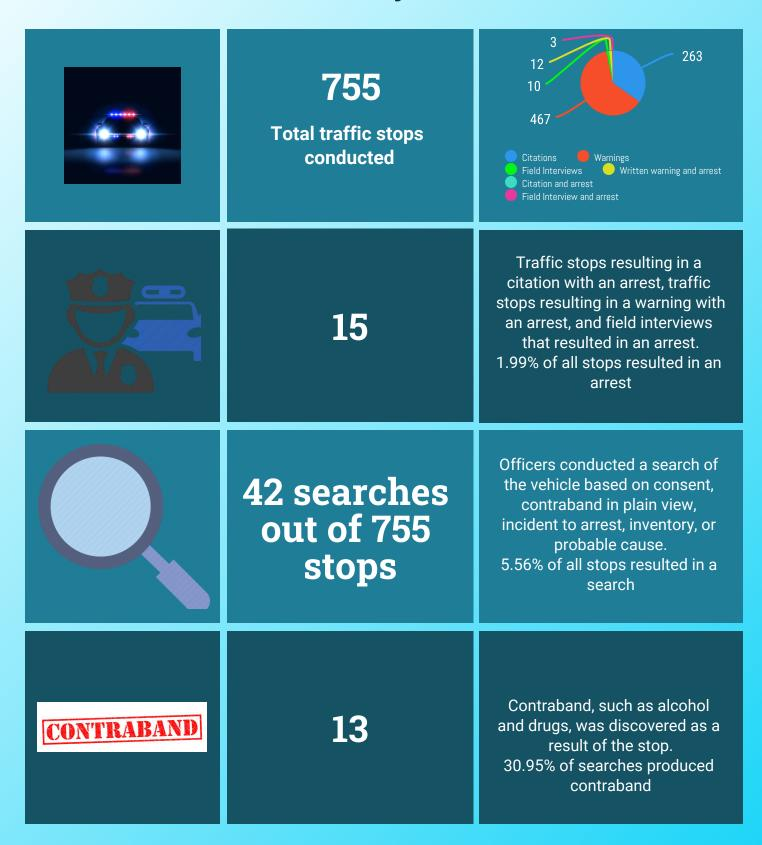




^{*}Group A offenses are 22 offense categories, including but not limited to assaultive offenses, sex offenses, larceny, arson, and prostitution, where

Group B offenses consist of 11 offense categories, including but not limited to bad checks, DWI, non-violent family offenses, and all other offenses, where only arrest data is collected.

Traffic Enforcement Analysis



Traffic Enforcement Analysis



Responded to 39

Involving Alcohol or Drugs

14 DWI Arrests

DWI Arrests by the numbers*

	LEADRS Law Enforcement Advanced Data Reporting System Manor Police Department DWI Profile - January 2024								
	Sunday	Monday		Thursday	Friday		Saturday		
	1		6	1 3		3			
<u>Total Cases</u>		Hispanic 8	Reason for Contact			12 AM	1		
	14			Crash					
			Weaving/Fail to maintain	single lane		1 AM	1		
Average	Average BAC: 0.138	White	4	911 call or Dispatched			2 AM	3	
TO CHARGE THE COLOR OF COLOR O			Failure to signal or signal	inconsistent with acti	2				
P O O O O O O O O O O	Black 2	_	Almost striking object or v	vehicle	2	ЗАМ	2		
		2	Varying speed		1		<i>,</i>		
	Suspected Impairment		Unnecessary acceleration	or deceleration	1	4 AM	1		
			Suspicious Vehicle/Welfar	re Concern	1	V CAN COLUM			
Under 21	1	Alcohol Only	11	Speeding		1	7 PM	2	
21 to 29	3			Ran stop sign/light		1	9 PM	1	
30 to 39	6	Alcohol and	2	Inappropriate or unusual t	behaviour (throwing	1			
40 to 49	2	Drug 💪		Improper or unsafe lane ch	hange	1	10 PM	1	
50 to 59	1	D 01	1	Expired Registration		1			
Over 60	1	Drug Only 1		Driving on other than desi	gnated roadway	11 PM		2	