

Manor Police Department

Monthly Report October 2024



Manor Police Department By The Numbers

1926 Number of calls for service	62 Average calls per day	
Total Training Hours	152	
Mental Health Calls	10	
Juvenile Detentions	13	

^{*} Includes academy training hours

Interactions



13 **Community Events**

Hosted Events

External Events



0:04:01

Average response time



2.5

The average number of people an officer interacts with per call.

1.67

The average number of people an officer interacts with per stop.



4,815

1,608 6,423

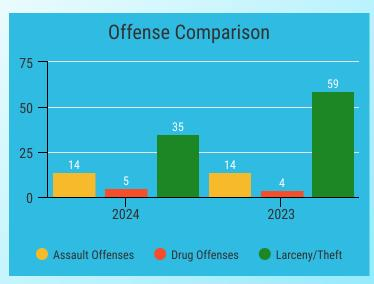
The estimated number with on calls alone.

with on stops alone.

The estimated number The estimated number people officers interact people officers interact people officers interact with total.

Criminal Offenses

National Incident Based Reporting System

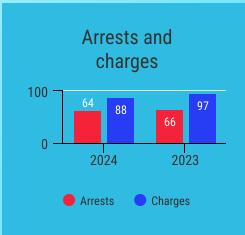


Offense Group	2024	2023
Group A	98	137
Group B	85	90

Crime Type	2024	2023	
Persons	18	22	
Property	48	83	
Fraud	4	3	
Crimes against Children	3	1	
Other	110	118	

Incident Reports, Total Offenses, and Arrests



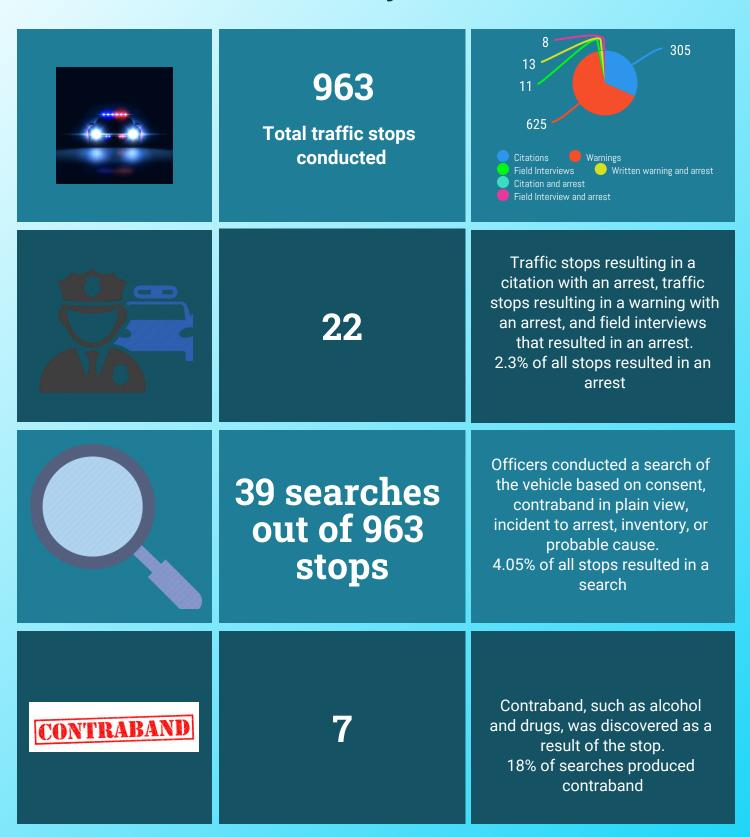




^{*}Group A offenses are 22 offense categories, including but not limited to assaultive offenses, sex offenses, larceny, arson, and prostitution, where extensive data is collected.

Group B offenses consist of 11 offense categories, including but not limited to bad checks, DWI, non-violent family offenses, and all other offenses, where only arrest data is collected.

Traffic Enforcement Analysis



STEP - Selective Traffic Enforcement Program



Traffic Enforcement Analysis



Responded to 81

O Involving Alcohol or Drugs 25 DWI Arrests

DWI Arrests by the numbers*

LEADRS Law Enforcement Advanced Data Reporting System Manor Police Department DWI Profile - October 2024									
S	unday	Mond			Friday	Saturday	/		
-	9	1	3	3 2		7			
<u>Total Cases</u>			10	Reason for Contact		12 AM	1		
	25	Hispanic	19	Weaving/Fail to maintain single lane	11	1 AM	8		
				911 call or Dispatched	7	7			
		Black	4	Suspicious Vehicle/Welfare Concern	5	2 AM	1		
Average BAC: 0.153	e BAC: 0.153			Driving on other than designated roa	dway 4	з АМ	3		
				Almost striking object or vehicle	4				
				Failure to signal or signal inconsister	nt with acti 3	4 AM	1		
		White	2	Unnecessary acceleration or decelera	ation 2	7 AM	1		
				Ran stop sign/light	2	7.60	-		
100%		Suspected Impairment		Stopping problems (too far, too short, or to jer		5 PM	1		
				Speeding	1		-		
Under 21	2	Alcohol Only	22	Slow or failing to respond to officer's	s signals 1	6 PM	1		
21 to 29	4			Requested by other officer	1	8 PM	1		
30 to 39	12	Alcohol and Drug	and 2	Inappropriate or unusual behaviour (throwing 1				
301033				Following too closely	1	9 PM	1		
40 to 49	40 to 49 5			Expired Registration	1	10 PM	2		
50 to 59	1	Drug Only	1	Driving in opposing lanes or wrong w	ray 1				
Over 60	1	,		Crash	1	11 PM	4		