DEVELOPMENT SERVICES DEPARTMENT REPORT PROJECT VALUATION AND FEE REPORT

November 1-30, 2024

Description	Projects	Valuation	Fees	Detail
Commercial / Education				
Electrical (C)	3	\$6,150.00	\$751.00	
New (C)	2	\$1,828,495.46	\$61,919.10	7 Brew Coffee, Discount Tire
New (E)	1	\$1,426,748.00	\$27,830.00	
New Shell (C)	4	\$22,309,616.91	\$218,473.20	4 shell building in Manor Crossing
Right of Way (C)	1	\$0.00	\$0.00	
Sign (C)	2	\$1.00	\$516.00	
Totals	13	\$25,571,011.37	\$309,489.30	
Residential				
Electrical (R)	3	\$47,830.00	\$414.00	
Foundation Repair (R)	10	\$198,519.50	\$1,230.00	
Irrigation (R)	43	\$86,058.36	\$5,934.00	
Mechanical-HVAC (R)	1	\$13,500.00	\$138.00	
New (R)	27	\$9,726,047.95	\$306,299.25	
Plumbing (R)	3	\$26,000.00	\$517.00	
Totals	87	\$10,097,955.81	\$314,532.25	
Grand Totals	100	\$35,668,967.18	\$624,021.55	

Total Certificate of Occupancies Issued: 43

Total Inspections(Comm & Res): 1,296

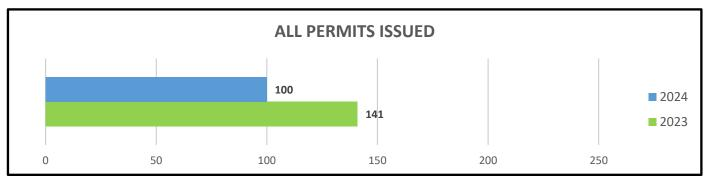
Michael Burrell, Development Services Interim Director

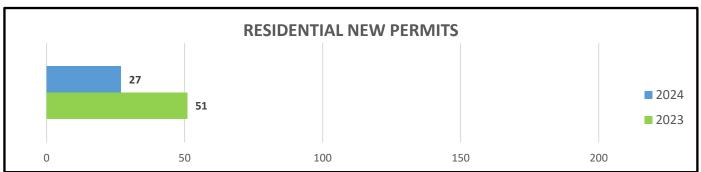


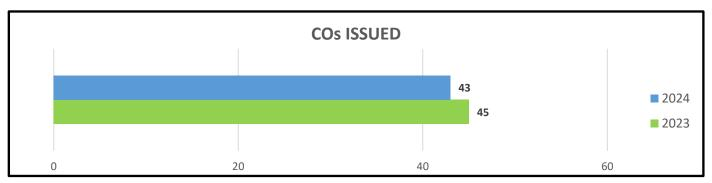


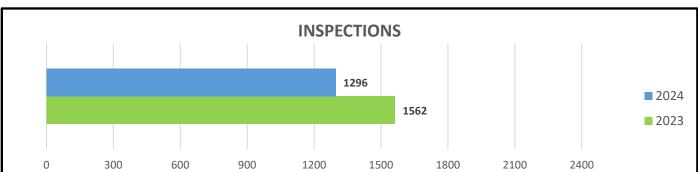
November 2024

DEPARTMENT OF DEVELOPMENT SERVICES MICHAEL BURRELL, INTERIM DIRECTOR









^{*}Charts displayed at different scales