

School Zone Speed Study

Conducted by RedSpeed for Loxahatchee Groves August 29th, 2024

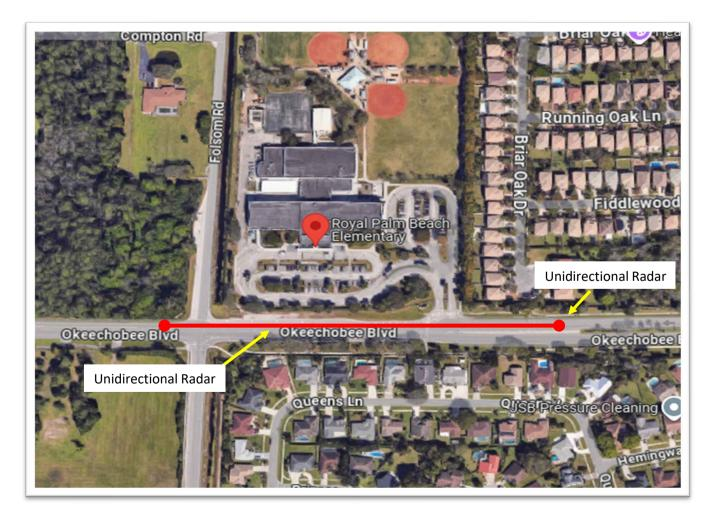


During a one-day traffic study conducted by RedSpeed for the Town of Loxahatchee Groves, it was found that more than 200 drivers exceeded the posted speed limit by over 10 mph in each of the top *two* (2) school zones listed below.

| Schools Studied | Street | Violators 10+ over | |
|-------------------------------|------------------|-----------------------|--|
| Royal Palm Beach Elementary | Okeechobee Blvd. | 1,787 | |
| Loxahatchee Groves Elementary | Okeechobee Blvd. | 784 | |

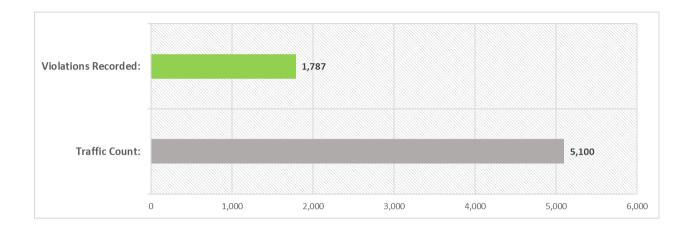
Florida Schools Speed Study Royal Palm Beach Elementary, Loxahatchee Groves

| STUDY LOCATION: OKEECHOBEE BLVD | | | | | |
|------------------------------------------------|-----------------------------------------|--|--|--|--|
| SCHOOL ZONE SPEED LIMIT (During Enforced Hrs): | 20 MPH | | | | |
| SPEED LIMIT (During Normal Hrs): | 30 MPH | | | | |
| VIOLATION TRIGGER SPEED: | 31 MPH and 41 MPH (Respectively) | | | | |
| SCHOOL ZONE HOURS OF OPERATION: | 7:30AM – 8:30AM / 1:35PM – 2:35PM | | | | |
| STUDY DATE & TIME: | 08-29-2024, 6:00 AM – 6:00 PM | | | | |
| TRAFFIC STUDY VEHICLE COUNT: | 5,100 | | | | |
| WEATHER CONDITIONS: | FAIR, NO RAIN | | | | |
| # OF LANES: | TWO LANE IN EACH DIRECTION (Both Lanes) | | | | |
| DIRECTION: | WESTBOUND, EASTBOUND | | | | |
| VIOLATIONS DETECTED: | 1,787 | | | | |



RedSpeed® Florida

Royal Palm Beach Elementary, Loxahatchee Groves





| | 07:00 | 08:00 | 09:00 | 10:00 | 11:00 | 12:00 | 13:00 | 14:00 | Total |
|---------|-------|-------|-------|-------|-------|-------|-------|-------|-------|
| 31+ MPH | 19 | 85 | 0 | 0 | 0 | 0 | 279 | 73 | 456 |
| 41+ MPH | 0 | 120 | 254 | 260 | 282 | 288 | 127 | 0 | 1,331 |
| Total | 19 | 205 | 254 | 260 | 282 | 288 | 406 | 73 | 1,787 |

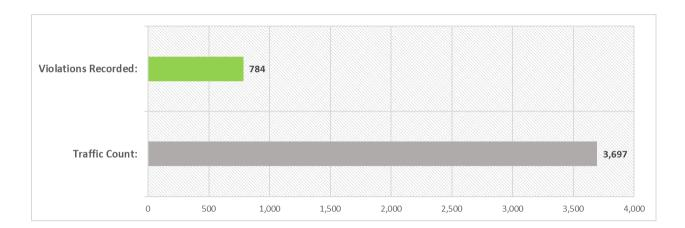
RedSpeed® Florida

Loxahatchee Groves Elementary, Loxahatchee Groves

| STUDY LOCATION: OKEECHOBEE BLVD | | | | | |
|------------------------------------------------|-----------------------------------------|--|--|--|--|
| SCHOOL ZONE SPEED LIMIT (During Enforced Hrs): | 20 MPH | | | | |
| SPEED LIMIT (During Normal Hrs): | 30 MPH | | | | |
| VIOLATION TRIGGER SPEED: | 31 MPH and 41 MPH (Respectively) | | | | |
| SCHOOL ZONE HOURS OF OPERATION: | 7:30AM – 8:30AM / 1:35PM – 2:35PM | | | | |
| STUDY DATE & TIME: | 08-29-2024, 6:00 AM – 6:00 PM | | | | |
| TRAFFIC STUDY VEHICLE COUNT: | 3,697 | | | | |
| WEATHER CONDITIONS: | FAIR, NO RAIN | | | | |
| # OF LANES: | ONE LANE IN EACH DIRECTION (Both Lanes) | | | | |
| DIRECTION: | EASTBOUND, WESTBOUND | | | | |
| VIOLATIONS DETECTED: | 784 | | | | |



Loxahatchee Groves Elementary, Loxahatchee Groves





| | 07:00 | 08:00 | 09:00 | 10:00 | 11:00 | 12:00 | 13:00 | 14:00 | Total |
|---------|-------|-------|-------|-------|-------|-------|-------|-------|-------|
| 31+ MPH | 20 | 129 | 0 | 0 | 0 | 0 | 136 | 18 | 303 |
| 41+ MPH | 0 | 37 | 84 | 99 | 109 | 113 | 39 | 0 | 481 |
| Total | 20 | 166 | 84 | 99 | 109 | 113 | 175 | 18 | 784 |

RedSpeed® Florida