

City of Los Altos, CA

SOW from Tyler Technologies, Inc.

2/1/2022

Presented to: City of Los Altos, CA 1 N San Antonio Road Los Altos, CA 94022-3000

Contact: Katharina Howard Email: Katharina.Howard@TylerTech.com One Tyler Drive, Yarmouth, ME 04096

Table of Contents

PART 1	1: EXECUTIVE SUMMARY	1
1. Pro	oject Overview	1
1.1	Introduction	
1.2	Project Goals	
1.3	Methodology	
1.5	Wethodology	
PART 2	2: PROJECT FOUNDATION	3
2. Pro	ject Governance	3
2	, cot Governance	
3. Pro	ject Scope Control	4
3.1	Managing Scope and Project Change	4
3.2	Change Control	4
3.3	Change Request Management	4
4. Acc	ceptance Process	6
	es and Responsibilities	
5.1	Tyler Roles & Responsibilities	ε
5.1	.1 Tyler Executive Manager	7
5.1	.2 Tyler Implementation Manager	7
5.1	.3 Tyler Project Manager	7
5.1	, ,	
5.1	.5 Tyler Sales	8
5.1	.6 Tyler Technical Services	8
5.1	.7 Tyler SaaS Technicians	9
5.2	Los Altos Roles & Responsibilities	9
5.2	.1 Los Altos Executive Sponsor	9
5.2	.2 Los Altos Steering Committee	9
5.2	.3 Los Altos Project Manager	10
5.2	.4 Los Altos Functional Leads	11
5.2	.5 Los Altos Power Users	12
5.2	.6 Los Altos End Users	12
5.2	.7 Los Altos Technical Lead	12
5.2	.8 Los Altos Change Management Lead	13
рарт з	3: PROJECT PLAN	1/
IANI	J. I ROJECT I LAN	14
	ject Stages	
6.1	Initiate and Plan	
6.1	.1 Initial Coordination	15
6.1	.2 Project/Phase Planning	16

9.	Conv	ersion	44
PA	RT 4:	APPENDICES	44
8.	Glos	ary	41
7	.5	Facilities	40
		Data	
	.3	Resources and Scheduling	
		Organizational Change Management	
		Project	
		ral Assumptions	
		· ·	
	6.6.3	Control Point 6: Close Stage Acceptance	
	6.6.2		
	6.6.1		
6		Close	
	6.5.4		
	6.5.3		
	6.5.2		
J	6.5.1	Go-Live	
6		Production	
	6.4.4	Control Point 4: Production Readiness Stage Acceptance	
	6.4.3	End User Training	
	6.4.2		
J	. 6.4.1	Solution Validation	
6		Production Readiness	
	6.3.7	•	
	6.3.6	Intentionally left blank.	
	6.3.5	Intentionally left blank.	
	6.3.4	Conversion Delivery	
	6.3.3	S	
	6.3.2	, , ,	
b	.3 6.3.1	Initial System Deployment	
c		Control Point 2: Assess & Define Stage Acceptance Prepare Solution	
	6.2.5	Intentionally left blank.	
	6.2.4	Intentionally left blank.	
	6.2.3		
	6.2.2		
	6.2.1	Solution Orientation	
6		Assess & Define	
	6.1.6	Control Point 1: Initiate & Plan Stage Acceptance	
	6.1.5	Intentionally left blank	
	6.1.4	Stakeholder Meeting	
	6.1.3	Infrastructure Planning	17

9.1 Mu	nis Conversion Summary	44
9.1.1	Accounting COA	44
9.1.2	Accounting - Actuals	44
9.1.3	Accounting - Budgets	44
9.1.4	Accounts Payable Master	44
9.1.5	Accounts Payable - Checks	44
9.1.6	Accounts Payable - Invoices	44
9.1.7	Capital Assets Master	44
9.1.8	Contracts	45
9.1.9	General Billing CID	45
9.1.10	Payroll	45
9.1.11	Payroll - Deductions	45
9.1.12	Payroll – Accrual Balances	
9.1.13	Payroll – Accumulators	45
9.1.14	Payroll – Check History	
9.1.15	Payroll – Earning/Deduction Hist.	
9.1.16	Payroll – Certifications	
9.1.17	Payroll – Education	
9.1.18	Payroll – Position Control	
9.1.19	Payroll – PM Action History	
9.1.20	Payroll – Recruiting	
9.1.21	Payroll – State Retirement Tables	
9.1.22	Project Grant Accounting	
9.1.23	Project Grant Accounting - Actuals	
9.1.24	Project Grant Accounting – Budget	
9.1.25	Purchase Orders	46
10. Additi	onal Appendices	47
	ntionally left blank	
10.1		
11. Projec	t Timeline	48
11.1 ERP	Project Timeline	48
11.2 Soc	rata Project Plan	48
11.3 Inte	ntionally left blank	49

Part 1: Executive Summary

1. Project Overview

1.1 Introduction

Tyler Technologies ("Tyler") is the largest and most established provider of integrated software and technology services focused solely on the public sector. Tyler's end-to-end solutions empower public sector entities including local, state, provincial and federal government, to operate more efficiently and connect more transparently with their constituents and with each other. By connecting data and processes across disparate systems, Tyler's solutions transform how clients gain actionable insights that solve problems in their communities.

1.2 Project Goals

This Statement of Work ("SOW") documents the methodology, implementation stages, activities, and roles and responsibilities, and project scope listed in the Investment Summary of the Agreement between Tyler and the Los Altos (collectively the "Project").

The overall goals of the project are to:

- Successfully implement the contracted scope on time and on budget
- Increase operational efficiencies and empower users to be more productive
- Improve accessibility and responsiveness to external and internal customer needs
- Overcome current challenges and meet future goals

1.3 **Methodology**

This is accomplished by the Los Altos and Tyler working as a partnership and Tyler utilizing its depth of implementation experience. While each Project is unique, all will follow Tyler's six-stage methodology. Each of the six stages is comprised of multiple work packages, and each work package includes a narrative description, objectives, tasks, inputs, outputs/deliverables, assumptions, and a responsibility matrix.

Tailored specifically for Tyler's public sector clients, the project methodology contains Stage Acceptance Control Points throughout each Phase to ensure adherence to scope, budget, timeline controls, effective communications, and quality standards. Clearly defined, the project methodology repeats consistently across Phases, and is scaled to meet the Los Altos's complexity and organizational needs.

Tyler's Six Stage Project Methodology



The methodology adapts to both single-phase and multiple-phase projects.

To achieve Project success, it is imperative that both the Los Altos and Tyler commit to including the necessary leadership and governance. During each stage of the Project, it is expected that the Los Altos and Tyler Project teams work collaboratively to complete tasks. An underlying principle of Tyler's Implementation process is to employ an iterative model where the Los Altos's business processes are assessed, configured, validated, and refined cyclically in line with the project budget. This approach is used in multiple stages and work packages as illustrated in the graphic below.

Iterative Project Model



The delivery approach is systematic, which reduces variability and mitigates risks to ensure Project success. As illustrated, some stages, along with work packages and tasks, are intended to be overlapping by nature to complete the Project efficiently and effectively.

Part 2: Project Foundation

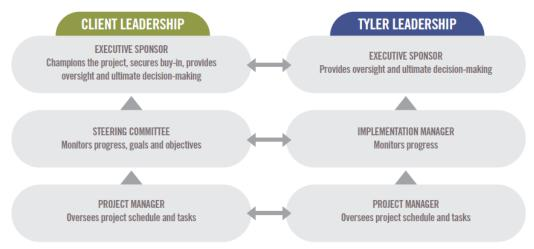
2. Project Governance

Project governance is the management framework within which Project decisions are made. The role of Project governance is to provide a decision-making approach that is logical, robust, and repeatable. This allows organizations to have a structured approach for conducting its daily business in addition to project related activities.

This section outlines the resources required to meet the business needs, objectives, and priorities for the Project, communicate the goals to other Project participants, and provide support and guidance to accomplish these goals. Project governance defines the structure for escalation of issues and risks, Change Control review and authority, and Organizational Change Management activities. Throughout the Statement of Work Tyler has provided RACI Matrices for activities to be completed throughout the implementation which will further outline responsibilities of different roles in each stage. Further refinement of the governance structure, related processes, and specific roles and responsibilities occurs during the Initiate & Plan Stage.

The chart below illustrates an overall team perspective where Tyler and the Los Altos collaborate to resolve Project challenges according to defined escalation paths. If project managers do not possess authority to determine a solution, resolve an issue, or mitigate a risk, Tyler implementation management and the Los Altos Steering Committee become the escalation points to triage responses prior to escalation to the Los Altos and Tyler executive sponsors. As part of the escalation process, each Project governance tier presents recommendations and supporting information to facilitate knowledge transfer and issue resolution. The Los Altos and Tyler executive sponsors serve as the final escalation point.

Project Governance Relationships



3. Project Scope Control

3.1 Managing Scope and Project Change

Project Management governance principles contend that there are three connected constraints on a Project: budget, timeline, and scope. These constraints, known as the "triple constraints" or project management triangle, define budget in terms of financial cost, labor costs, and other resource costs. Scope is defined as the work performed to deliver a product, service or result with the specified features and functions, while time is simply defined as the schedule. The Triple Constraint theory states that if you change one side of the triangle, the other two sides must be correspondingly adjusted. For example, if the scope of the Project is increased, cost and time to complete will also need to increase. The Project and executive teams will need to remain cognizant of these constraints when making impactful decisions to the Project. A simple illustration of this triangle is included here, showing the connection of each item and their relational impact to the overall Scope.



A pillar of any successful project is the ability to properly manage scope while allowing the appropriate level of flexibility to incorporate approved changes. Scope and changes within the project will be managed using the change control process outlined in the following section.

3.2 Change Control

It may become necessary to change the scope of this Project due to unforeseeable circumstances (e.g., new constraints or opportunities are discovered). This Project is being undertaken with the understanding that Project scope, schedule, and/or cost may need to change to produce optimal results for stakeholders. Changes to contractual requirements will follow the change control process specified in the final contract, and as described below.

3.3 Change Request Management

Should the need for a change to Project scope, schedule, and/or cost be identified during the Project, the change will be brought to the attention of the Steering Committee and an assessment of the change will occur. While such changes may result in additional costs and delays relative to the schedule, some changes may result in less cost to the Los Altos; for example, the Los Altos may decide it no longer needs a deliverable originally defined in the Project. The Change Request will include the following information:

- The nature of the change.
- A good faith estimate of the additional cost or associated savings to the Los Altos, if any.
- The timetable for implementing the change.
- The effect on and/or risk to the schedule, resource needs or resource responsibilities.

The Los Altos will use its good faith efforts to either approve or disapprove any Change Request within ten (10) Business Days (or other period as mutually agreeable between Tyler and the Los Altos). Any changes to the Project scope, budget, or timeline must be documented and approved in writing using a Change Request form. These changes constitute a formal amendment to the Statement of Work and will supersede any conflicting term in the Statement of Work.

Change Request Process

NEED	SCOPE	DETAILS	REQUEST	CHANGES	SCHEDULE
CLIENT IDENTIFIES NEED/ DESIRE FOR CHANGE	TYLER ASSESSES / DETERMINES OUT OF SCOPE	CLIENT DETAILS NEED IN CHANGE REQUEST FORM	IF TYLER AGREES WITH THE REQUEST	CLIENT AUTHORIZES OR DECLINES THE CHANGE	SCHEDULE ADJUSTED TO ACCOMMODATE THE CHANGE IF NECESSARY
			If Tyler Agrees with Request, Estimate provided to client, otherwise reason for denial provided		Including addition of new tasks that result from the change

4. Acceptance Process

The implementation of a Project involves many decisions to be made throughout its lifecycle. Decisions will vary from higher level strategy decisions to smaller, detailed Project level decisions. It is critical to the success of the Project that each Los Altos office or department designates specific individuals for making decisions on behalf of their offices or departments.

Both Tyler and the Los Altos will identify representative project managers. These individuals will represent the interests of all stakeholders and serve as the primary contacts between the two organizations.

The coordination of gaining Los Altos feedback and approval on Project deliverables will be critical to the success of the Project. The Los Altos project manager will strive to gain deliverable and decision approvals from all authorized Los Altos representatives. Given that the designated decision-maker for each department may not always be available, there must be a designated proxy for each decision point in the Project. Assignment of each proxy will be the responsibility of the leadership from each Los Altos department. The proxies will be named individuals that have the authorization to make decisions on behalf of their department.

The following process will be used for accepting Deliverables and Control Points:

- The Los Altos shall have five (5) business days from the date of delivery, or as otherwise mutually agreed upon by the parties in writing, to accept each Deliverable or Control Point. If the Los Altos does not provide acceptance or acknowledgement within five (5) business days, or the otherwise agreed upon timeframe, not to be unreasonably withheld, Tyler deems the Deliverable or Control Point as accepted.
- If the Los Altos does not agree the Deliverable or Control Point meets requirements, the Los Altos shall notify Tyler project manager(s), in writing, with reasoning within five (5) business days, or the otherwise agreed-upon timeframe, not to be unreasonably withheld, of receipt of the Deliverable.
- Tyler shall address any deficiencies and redeliver the Deliverable or Control Point. The Los Altos shall then have two (2) business days from receipt of the redelivered Deliverable or Control Point to accept or again submit written notification of reasons for rejecting the milestone. If the Los Altos does not provide acceptance within two (2) business days, or the otherwise agreed upon timeframe, not to be unreasonably withheld, Tyler deems the Deliverable or Control Point as accepted.

5. Roles and Responsibilities

The following defines the roles and responsibilities of each Project resource for the Los Altos and Tyler. Roles and responsibilities may not follow the organizational chart or position descriptions at the Los Altos, but are roles defined within the Project. It is common for individual resources on both the Tyler and Los Altos project teams to fill multiple roles. Similarly, it is common for some roles to be filled by multiple people.

5.1 Tyler Roles & Responsibilities

Tyler assigns a project manager prior to the start of each Phase of the Project (some Projects may only be one Phase in duration). Additional Tyler resources are assigned as the schedule develops and as needs arise.



5.1.1 Tyler Executive Manager

Tyler executive management has indirect involvement with the Project and is part of the Tyler escalation process. This team member offers additional support to the Project team and collaborates with other Tyler department managers as needed to escalate and facilitate implementation Project tasks and decisions.

- Provides clear direction for Tyler staff on executing on the Project Deliverables to align with satisfying the Los Altos 's overall organizational strategy.
- Authorizes required Project resources.
- Resolves all decisions and/or issues not resolved at the implementation management level as part of the escalation process.
- Acts as the counterpart to the Los Altos 's executive sponsor.

5.1.2 Tyler Implementation Manager

- Tyler implementation management has indirect involvement with the Project and is part of the Tyler escalation process. The Tyler project managers consult implementation management on issues and outstanding decisions critical to the Project. Implementation management works toward a solution with the Tyler Project Manager or with Los Altos management as appropriate. Tyler executive management is the escalation point for any issues not resolved at this level.
- Assigns Tyler Project personnel.
- Provides support for the Project team.
- Provides management support for the Project to ensure it is staffed appropriately and staff have necessary resources.
- Monitors Project progress including progress towards agreed upon goals and objectives.

5.1.3 Tyler Project Manager

The Tyler project manager(s) provides oversight of the Project, coordination of Tyler resources between departments, management of the Project budget and schedule, effective risk, and issue management, and is the primary point of contact for all Project related items. As requested by the Los Altos, the Tyler Project Manager provides regular updates to the Los Altos Steering Committee and other Tyler governance members. Tyler Project Manager's role includes responsibilities in the following areas:

5.1.3.1 Contract Management

- Validates contract compliance throughout the Project.
- Ensures Deliverables meet contract requirements.
- Acts as primary point of contact for all contract and invoicing questions.
- Prepares and presents contract milestone sign-offs for acceptance by the Los Altos project manager(s).
- Coordinates Change Requests, if needed, to ensure proper Scope and budgetary compliance.

5.1.3.2 Planning

- Delivers project planning documents.
- Defines Project tasks and resource requirements.
- Develops initial Project schedule and Project Management Plan.



• Collaborates with the Los Altos project manager(s) to plan and schedule Project timelines to achieve on-time implementation.

5.1.3.3 Implementation Management

- Tightly manages Scope and budget of Project to ensure Scope changes and budget planned versus actual are transparent and handled effectively and efficiently.
- Establishes and manages a schedule and Tyler resources that properly support the Project Schedule and are also in balance with Scope/budget.
- Establishes risk/issue tracking/reporting process between the Los Altos and Tyler and takes all
 necessary steps to proactively mitigate these items or communicate with transparency to the Los
 Altos any items that may impact the outcomes of the Project.
- Collaborates with the Los Altos 's project manager(s) to establish key business drivers and success
 indicators that will help to govern Project activities and key decisions to ensure a quality outcome of
 the project.
- Collaborates with the Los Altos 's project manager(s) to set a routine communication plan that will
 aide all Project team members, of both the Los Altos and Tyler, in understanding the goals,
 objectives, status, and health of the Project.

5.1.3.4 Resource Management

- Acts as liaison between Project team and Tyler manager(s).
- Identifies and coordinates all Tyler resources across all applications, Phases, and activities including development, forms, installation, reports, implementation, and billing.
- Provides direction and support to Project team.
- Manages the appropriate assignment and timely completion of tasks as defined in the Project Schedule, task list, and Go-Live Checklist.
- Assesses team performance and adjusts as necessary.
- Consulted on in Scope 3rd party providers to align activities with ongoing Project tasks.

5.1.4 Tyler Implementation Consultant

- Completes tasks as assigned by the Tyler project manager(s).
- Documents activities for services performed by Tyler.
- Guides the Los Altos through software validation process following configuration.
- Assists during Go-Live process and provides support until the Los Altos transitions to Client Services.
- Facilitates training sessions and discussions with the Los Altos and Tyler staff to ensure adequate discussion of the appropriate agenda topics during the allotted time.
- May provide conversion review and error resolution assistance.

5.1.5 Tyler Sales

- Supports Sales to Implementation knowledge transfer during Initiate & Plan.
- Provides historical information, as needed, throughout implementation.
- Participates in pricing activities if additional licensing and/or services are needed.

5.1.6 Tyler Technical Services

- Maintains Tyler infrastructure requirements and design document(s).
- Involved in system infrastructure planning/review(s).
- Provides first installation of licensed software with initial database on servers.



- Supports and assists the project team with technical/environmental issues/needs.
- Deploys Tyler products.

5.1.7 Tyler SaaS Technicians

- Sets up Tyler-hosted servers.
- Provides maintenance of hosted server hardware, operating system, and software upgrades.
- Provides IT-related services for server environment.
- Provides remote technical assistance and tracks issues.
- Provides system management and disaster recovery services within hosting services.
- Performs Tyler software upgrades through coordination with the Los Altos.

5.2 Los Altos Roles & Responsibilities

Los Altos resources will be assigned prior to the start of each Phase of the Project. One person may be assigned to multiple Project roles.

5.2.1 Los Altos Executive Sponsor

The Los Altos executive sponsor provides support to the Project by providing strategic direction and communicating key issues about the Project and its overall importance to the organization. When called upon, the executive sponsor also acts as the final authority on all escalated Project issues. The executive sponsor engages in the Project, as needed, to provide necessary support, oversight, guidance, and escalation, but does not participate in day-to-day Project activities. The executive sponsor empowers the Los Altos steering committee, project manager(s), and functional leads to make critical business decisions for the Los Altos.

- Champions the project at the executive level to secure buy-in.
- Authorizes required project resources.
- Actively participates in organizational change communications.

5.2.2 Los Altos Steering Committee

The Los Altos steering committee understands and supports the cultural change necessary for the Project and fosters an appreciation for the Project's value throughout the organization. The steering committee oversees the Los Altos project manager and Project through participation in regular internal meetings. The Los Altos steering committee remains updated on all Project progress, Project decisions, and achievement of Project milestones. The Los Altos steering committee also serves as primary level of issue resolution for the Project.

- Works to resolve all decisions and/or issues not resolved at the project manager level as part of the escalation process.
- Attends all scheduled steering committee meetings.
- Provides support for the project team.
- Assists with communicating key project messages throughout the organization.
- Prioritizes the project within the organization.
- Ensures the project staffed appropriately and that staff have necessary resources.
- Monitors project progress including progress towards agreed upon goals and objectives.
- Has the authority to approve or deny changes impacting the following areas:
 - o Cost
 - o Scope



- o Schedule
- o Project Goals
- o Los Altos Policies
- o Needs of other client projects

5.2.3 Los Altos Project Manager

The Los Altos shall assign project manager(s) prior to the start of this project with overall responsibility and authority to make decisions related to Project Scope, scheduling, and task assignment. The Los Altos Project Manager should communicate decisions and commitments to the Tyler project manager(s) in a timely and efficient manner. When the Los Altos project manager(s) do not have the knowledge or authority to make decisions, he or she engages the necessary resources to participate in discussions and make decisions in a timely fashion to avoid Project delays. The Los Altos project manager(s) are responsible for reporting to the Los Altos steering committee and determining appropriate escalation points.

5.2.3.1 Contract Management

- Validates contract compliance throughout the project.
- Ensures that invoicing and Deliverables meet contract requirements.
- Acts as primary point of contact for all contract and invoicing questions. Collaborates on and approves Change Requests, if needed, to ensure proper scope and budgetary compliance.

5.2.3.2 **Planning**

- Reviews and accepts project planning documents.
- Defines project tasks and resource requirements for the Los Altos project team.
- Collaborates in the development and approval of the project schedule.
- Collaborates with Tyler project manager(s) to plan and schedule project timelines to achieve on-time implementation.

5.2.3.3 Implementation Management

- Tightly manages project budget and scope.
- Collaborates with Tyler project manager(s) to establish a process and approval matrix to ensure that scope changes and budget (planned versus actual) are transparent and handled effectively and efficiently.
- Collaborates with Tyler project manager to establish and manage a schedule and resource plan that properly supports the project schedule as a whole and is also in balance with scope and budget.
- Collaborates with Tyler project manager(s) to establish risk and issue tracking and reporting process
 between the Los Altos and Tyler and takes all necessary steps to proactively mitigate these items or
 communicate with transparency to Tyler any items that may impact the outcomes of the project.
- Collaborates with Tyler project manager(s) to establish key business drivers and success indicators
 that will help to govern project activities and key decisions to ensure a quality outcome of the project.
- Routinely communicates with both the Los Altos staff and Tyler, aiding in the understanding of goals, objectives, current status, and health of the project by all team members.
- Manages the requirements gathering process and ensure timely and quality business requirements are being provided to Tyler.

5.2.3.4 Resource Management

• Acts as liaison between project team and stakeholders.

- Identifies and coordinates all Los Altos resources across all modules, phases, and activities including data conversions, forms design, hardware and software installation, reports building, and satisfying invoices.
- Provides direction and support to project team.
- Builds partnerships among the various stakeholders, negotiating authority to move the project forward
- Manages the appropriate assignment and timely completion of tasks as defined.
- Assesses team performance and takes corrective action, if needed.
- Provides guidance to Los Altos technical teams to ensure appropriate response and collaboration with Tyler Technical Support Teams to ensure timely response and appropriate resolution.
- Owns the relationship with in-Scope 3rd party providers and aligns activities with ongoing project tasks.
- Ensures that users have appropriate access to Tyler project toolsets as required.
- Conducts training on proper use of toolsets.
- Validates completion of required assignments using toolsets.

5.2.4 Los Altos Functional Leads

- Makes business process change decisions under time sensitive conditions.
- Communicates existing business processes and procedures to Tyler consultants.
- Assists in identifying business process changes that may require escalation.
- Contributes business process expertise for Current & Future State Analysis.
- Identifies and includes additional subject matter experts to participate in Current & Future State Analysis.
- Validates that necessary skills have been retained by end users.
- Provides End Users with dedicated time to complete required homework tasks.
- Acts as an ambassador/champion of change for the new process and provide business process change support.
- Identifies and communicates any additional training needs or scheduling conflicts to the Los Altos project manager.
- Actively participates in all aspects of the implementation, including, but not limited to, the following key activities:
 - o Task completion
 - Stakeholder Meeting
 - o Project Management Plan development
 - o Schedule development
 - o Maintenance and monitoring of risk register
 - o Escalation of issues
 - o Communication with Tyler project team
 - Coordination of Los Altos resources
 - Attendance at scheduled sessions
 - o Change management activities
 - Modification specification, demonstrations, testing and approval assistance
 - o Data analysis assistance
 - o Decentralized end user training
 - o Process testing
 - Solution Validation



5.2.5 Los Altos Power Users

- Participate in project activities as required by the project team and project manager(s).
- Provide subject matter expertise on the Los Altos business processes and requirements.
- Act as subject matter experts and attend Current & Future State Analysis sessions as needed.
- Attend all scheduled training sessions.
- Participate in all required post-training processes as needed throughout project.
- Test all application configuration to ensure it satisfies business process requirements.
- Become application experts.
- Participate in Solution Validation.
- Adopt and support changed procedures.
- Complete all deliverables by the due dates defined in the project schedule.
- Demonstrate competency with Tyler products processing prior to Go-live.
- Provide knowledge transfer to the Los Altos staff during and after implementation.
- Participate in conversion review and validation.

5.2.6 Los Altos End Users

- Attend all scheduled training sessions.
- Become proficient in application functions related to job duties.
- Adopt and utilize changed procedures.
- Complete all deliverables by the due dates defined in the project schedule.
- Utilize software to perform job functions at and beyond Go-live.

5.2.7 Los Altos Technical Lead

- Coordinates updates and releases with Tyler as needed.
- Coordinates the copying of source databases to training/testing databases as needed for training days
- Coordinates and adds new users, printers and other peripherals as needed.
- Validates that all users understand log-on process and have necessary permission for all training sessions
- Coordinates interface development for Los Altos third party interfaces.
- Develops or assists in creating reports as needed.
- Ensures on-site system meets specifications provided by Tyler.
- Assists with software installation as needed.
- Extracts and transmits conversion data and control reports from the Los Altos's legacy system per the conversion schedule set forth in the project schedule.

5.2.7.1 Los Altos Upgrade Coordination

- Becomes familiar with the software upgrade process and required steps.
- Becomes familiar with Tyler's releases and updates.
- Utilizes Tyler resources to stay abreast of the latest Tyler releases and updates, as well as the latest helpful tools to manage the Los Altos's software upgrade process.
- Assists with the software upgrade process during implementation.
- Manages software upgrade activities post-implementation.
- Manages software upgrade plan activities.
- Coordinates software upgrade plan activities with Los Altos and Tyler resources.
- Communicates changes affecting users and department stakeholders.



• Obtains department stakeholder acceptance to upgrade production environment.

5.2.8 Los Altos Change Management Lead

- Validates that users receive timely and thorough communication regarding process changes.
- Provides coaching to supervisors to prepare them to support users through the project changes.
- Identifies the impact areas resulting from project activities and develops a plan to address them proactively.
- Identifies areas of resistance and develops a plan to reinforce the change.
- Monitors post-production performance and new process adherence.

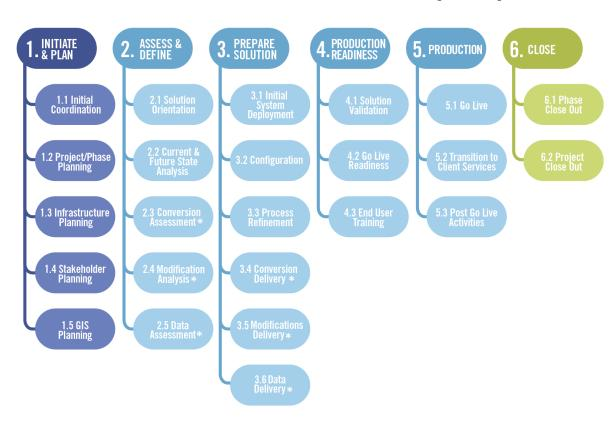
Part 3: Project Plan

6. **Project Stages**

Work Breakdown Structure

The Work Breakdown Structure (WBS) is a hierarchical representation of a Project or Phase broken down into smaller, more manageable components. The top-level components are called "Stages" and the second level components are called "Work Packages". The work packages, shown below each stage, contain the high-level work to be done. The detailed Project Schedule, developed during Project/Phase Planning and finalized during subsequent stages, lists the tasks to be completed within each work package. Each stage ends with a "Control Point", confirming the work performed during that stage of the Project has been accepted by the Los Altos.

Work Breakdown Structure (WBS)



*Items noted with an asterisk in the graphic above relate to specific products and services. If those products and services are not included in the scope of the contract, these specific work packages will be noted as "Intentionally Left Blank" in Section 6 of the Statement of Work.

6.1 Initiate and Plan

The Initiate and Plan stage involves Project initiation, infrastructure, and planning. This stage creates a foundation for the Project by identifying and establishing sequence and timing for each Phase as well as verifying scope for the Project. This stage will be conducted at the onset of the Project, with a few unique items being repeated for the additional Phases as needed.

6.1.1 Initial Coordination

Prior to Project commencement, Tyler management assigns project manager(s). Additional Project resources will be assigned later in the Project as a Project schedule is developed. Tyler provides the Los Altos with initial Project documents used to gather names of key personnel, their functional role as it pertains to the Project, as well as any blackout dates to consider for future planning, the Los Altos gathers the information requested by the provided deadline ensuring preliminary planning and scheduling can be conducted moving the Project forward in a timely fashion. Internally, the Tyler Project Manager(s) coordinate with sales to ensure transfer of vital information from the sales process prior to scheduling a Project Planning Meeting with the Los Altos's team. During this step, Tyler will work with the Los Altos to establish the date(s) for the Project and Phase Planning session.

- Formally launch the project.
- Establish project governance.
- Define and communicate governance for Tyler.
- Identify Los Altos project team.

STAGE 1	Init	ial Co	oordi	natio	on												
	Tyle	r							Los Altos								
RACI MATRIX KEY: R = Responsible A = Accountable C = Consulted I = Informed	Executive Manager	Implementation Manager	Project Manager	Implementation Consultant	Data Experts	Modification Services	Technical Services	Client Services	Executive Sponsor	Steering Committee	Project Manager	Functional Leads	Change Management Leads	Subject Matter Experts (Power	Department Heads	End Users	Technical Leads
Tyler project team is assigned	Α	R	С	1	1	1	1		1		1						
Los Altosproject team is assigned									А	_	R	_	_	_			
Provide initial project documents to the Los Altos		А	R	С			С		1		1						
Gather preliminary information requested			1						А		R	С		С		С	С
Sales to implementation knowledge transfer		А	R	ı	1	1	1				1						
Create Project Portal to store project artifacts and facilitate communication		А	R								Ι						

Inputs	Contract documents
	Statement of Work
Outputs/Deliverables	Completed initial project documents
	Project portal

Project activities begin after the agreement has been fully executed.

6.1.2 Project/Phase Planning

Project and Phase planning provides an opportunity to review the contract, software, data conversions and services purchased, identify applications to implement in each Phase (if applicable), and discuss implementation timeframes.

During this work package Tyler will work with the Los Altos to coordinate and plan a formal Project planning meeting(s). This meeting signifies the start of the Project and should be attended by all Los Altos Project team members and the Tyler Project Manager. The meeting provides an opportunity for Tyler to introduce its implementation methodology, terminology, and Project management best practices to the Los Altos's Project Team. This will also present an opportunity for project managers and Project sponsors to begin to discuss Project communication, metrics, status reporting and tools to be used to measure Project progress and manage change.

Tyler will work with the Los Altos Project Team to prepare and deliver the Project Management Plan as an output of the planning meeting. This plan will continue to evolve and grow as the Project progresses and will describe how the project will be executed, monitored, and controlled.

During project planning, Tyler will introduce the tools that will be used throughout the implementation. Tyler will familiarize the Los Altos with these tools during project planning and make them available for review and maintenance as applicable throughout the project. Some examples are Solution validation plan, issue log, and go-live checklist.

STAGE 1	Proj	Project/Phase Planning															
	Tyle	r							Los Altos								
RACI MATRIX KEY: R = Responsible A = Accountable C = Consulted I = Informed	Executive Manager	Implementation Manager	Project Manager	Implementation Consultant	Data Experts	Modification Services	Technical Services	Client Services	Executive Sponsor	Steering Committee	Project Manager	Functional Leads	Change Management Leads	Subject Matter Experts (Power	Department Heads	End Users	Technical Leads

Schedule and														
conduct planning	Α	R					1		С	С	1			
session(s)														
Develop Project	٨	R					_		((_			
Management Plan	А						_		ر	ر	-			
Develop initial	٨	D	_	_	-	_	_	_	((_	_	(_
project schedule	А	Λ	1	1	_	_	-	-	ر	١	_	ı	ر	

Inputs	Contract documents
	Statement of Work
	Guide to Starting Your Project

Outputs / Deliverables		Acceptance Criteria [only] for Deliverables
	Project Management Plan	Delivery of document
	Project Operational Plan	Delivery of document
	Initial Project Schedule	Los Altos provides acceptance of schedule
		based on resource availability, project
		budget, and goals.

• Los Altos has reviewed and completed the Guide to Starting Your Project document.

6.1.3 Infrastructure Planning

Procuring required hardware and setting it up properly is a critical part of a successful implementation. This task is especially important for Tyler-hosted/SaaS deployment models. Tyler will be responsible for building the environments for a hosted/SaaS deployment, unless otherwise identified in the Agreement. Tyler will install Licensed Software on application server(s) or train the Los Altos to install License Software. The Los Altos is responsible for the installation and setup of all peripheral devices.

- Ensure the Los Altos's infrastructure meets Tyler's application requirements.
- Ensure the Los Altos's infrastructure is scheduled to be in place and available for use on time.

STAGE 1	Infr	nfrastructure Planning															
	Tyle	ır.							Los	Altos							
RACI MATRIX KEY: R = Responsible A = Accountable C = Consulted I = Informed	Executive Manager	Implementation Manager	Project Manager	Implementation Consultant	Data Experts	Modification Services	Technical Services	Client Services	Executive Sponsor	Steering Committee	Project Manager	Functional Leads	Change Management Leads	Subject Matter Experts	Department Heads	End Users	Technical Leads

Provide Infrastructure Requirements and Design Document	А	R	С	С		1			I
Initial Infrastructure Meeting	А	R	С	С		С			С
*Schedule SaaS Environment Availability	А	R		С		1			
*Schedule Hardware to be Available for Installation		1		1	А	R			С
Schedule Installation of All Licensed Software	А	R		С		1			Ι
Infrastructure Audit	Α	R		С		1			С

Inputs	1. Initial Infrastructure Requirements and Designation	L. Initial Infrastructure Requirements and Design Document								
Outputs /		Acceptance Criteria [only] for Deliverables								
Deliverables										
	1. Completed Infrastructure Requirements	Delivery of Document								
	and Design Document									
	2. Infrastructure Audit	System Passes Audit Criteria								

6.1.4 Stakeholder Meeting

Communication of the Project planning outcomes to the Los Altos Project team, executives and other key stakeholders is vital to Project success. The Stakeholder meeting is a strategic activity to inform, engage, gain commitment, and instill confidence in the Los Altos team. During the meeting, the goals and objectives of the Project will be reviewed along with detail on Project scope, implementation methodology, roles and responsibilities, Project timeline and schedule, and keys to Project success.

- Formally present and communicate the project activities and timeline.
- Communicate project expectations.

STAGE 1	Stak	Stakeholder Meeting															
	Tyle	r							Los	Altos							
RACI MATRIX KEY: R = Responsible A = Accountable C = Consulted I = Informed	Executive Manager	Implementation Manager	Project Manager	Implementation Consultant	Data Experts	Modification Services	Technical Services	Client Services	Executive Sponsor	Steering Committee	Project Manager	Functional Leads	Change Management Leads	Subject Matter Experts (Power	Department Heads	End Users	Technical Leads
Create Stakeholder Meeting Presentation	I	А	R	1	1				1	1	С		Ι				

Review Stakeholder Meeting Presentation		1	С				А		R		С				
Perform Stakeholder	-	۸	D	_	-		_		_	1	1	_	_	1	_
Meeting Presentation	1	A						1	C	ı	1		1	1	1

Inputs	Agreement
	SOW
	Project Management Plan

Outputs /		Acceptance Criteria [only] for Deliverables
Deliverables		
	Stakeholder Meeting Presentation	

None

6.1.5 Intentionally left blank.

6.1.6 Control Point 1: Initiate & Plan Stage Acceptance

Acceptance criteria for this stage includes completion of all criteria listed below.

Note: Advancement to the Assess & Define stage is not dependent upon Tyler's receipt of this stage acceptance.

Initiate & Plan Stage Deliverables:

- Project Management Plan
- Initial Project Schedule

Initiate & Plan stage acceptance criteria:

- All stage deliverables accepted based on acceptance criteria previously defined
- Project governance defined
- Project portal made available to the Los Altos
- Stakeholder meeting complete

6.2 Assess & Define

The Assess & Define stage will provide an opportunity to gather information related to current Los Altos business processes. This information will be used to identify and define business processes utilized with Tyler software. The Los Altos collaborates with Tyler providing complete and accurate information to Tyler staff and assisting in analysis, understanding current workflows and business processes.

6.2.1 Solution Orientation

The Solution Orientation provides the Project stakeholders a high-level understanding of the solution functionality prior to beginning the current and future state analysis. The primary goal is to establish a foundation for upcoming conversations regarding the design and configuration of the solution.



Tyler utilizes a variety of tools for the Solution Orientation, focusing on Los Altos team knowledge transfer such as: eLearning, documentation, or walkthroughs. The Los Altos team will gain a better understanding of the major processes and focus on data flow, the connection between configuration options and outcome, integration, and terminology that may be unique to Tyler's solution.

Objectives:

- Provide a basic understanding of system functionality.
- Prepare the Los Altos for current and future state analysis.

STAGE 2	Solu	ıtion	Orier	tatio	n												
	Tyle	r							Los	Altos							
RACI MATRIX KEY: R = Responsible A = Accountable C = Consulted I = Informed	Executive Manager	Implementation Manager	Project Manager	Implementation Consultant	Data Experts	Modification Services	Technical Services	Client Services	Executive Sponsor	Steering Committee	Project Manager	Functional Leads	Change Management Leads	Subject Matter Experts (Power	Department Heads	End Users	Technical Leads
Provide pre-requisites			Α	R							1	1		1	1		1
Complete pre-requisites											Α	R		С			С
Conduct orientation			Α	R							1	1		1	1		1

Inputs	Solution orientation materials
	Training Plan

6.2.2 Current & Future State Analysis

The Current & Future State Analysis provides the Project stakeholders and Tyler an understanding of process changes that will be achieved with the new system.

The Los Altos and Tyler will evaluate current state processes, options within the new software, pros and cons of each based on current or desired state and make decisions about the future state configuration and processing. This may occur before or within the same timeframe as the configuration work package. The options within the new software will be limited to the scope of this implementation and will make use of standard Tyler functionality.

The Los Altos will adopt the existing Tyler solution wherever possible to avoid project schedule and quality risk from over customization of Tyler products. It is the Los Altos's responsibility to verify that in-scope requirements are being met throughout the implementation if functional requirements are defined as part of the contract. The following guidelines will be followed when evaluating if a modification to the product is required:

- A reasonable business process change is available.
- Functionality exists which satisfies the requirement.
- Configuration of the application satisfies the requirement.
- An in-scope modification satisfies the requirement.

Requirements that are not met will follow the agreed upon change control process and can have impacts on the project schedule, scope, budget, and resource availability.

STAGE 2	Cur	rent 8	& Fut	ure S	tate /	Analy	sis										
	Tyle	r							Los	Altos							
RACI MATRIX KEY: R = Responsible A = Accountable C = Consulted I = Informed	Executive Manager	Implementation Manager	Project Manager	Implementation Consultant	Data Experts	Modification Services	Technical Services	Client Services	Executive Sponsor	Steering Committee	Project Manager	Functional Leads	Change Management Leads	Subject Matter Experts (Power	Department Heads	End Users	Technical Leads
Current State process review			А	R	1	1	1				С	С	С	С			С
Discuss future-state options			А	R	С	С	С				С	С	С	С			С
Make future-state decisions (non-COTS)			С	С	С	С	С				А	R	I	С			С
Document anticipated configuration options required to support future state			А	R	С	С	С				I	ı	I	I			I

Inputs	Los Altoscurrent state documentation
	Solution Orientation completion

Outputs / Deliverables		Acceptance Criteria [only] for Deliverables
	Documentation that describes future-state decisions and configuration options to support future-state decisions.	Delivery of document

Work package assumptions:

- Los Altos attendees possess sufficient knowledge and authority to make future state decisions.
- The Los Altos is responsible for any documentation of current state business processes.
- The Los Altos can effectively communicate current state processes.

6.2.3 Conversion Assessment

Data Conversions are a major effort in any software implementation. Tyler's conversion tools facilitate the predictable, repeatable conversion process that is necessary to support a successful transition to the Tyler system. The first step in this process is to perform an assessment of the existing ("legacy") system(s), to better understand the source data, risks, and options available. Once the data has been analyzed, the plan for data conversion is completed and communicated to the appropriate stakeholders.

- Communicate a common understanding of the project goals with respect to data.
- Ensure complete and accurate source data is available for review/transfer.
- Map the data from the source to the Tyler system.
- Document the data conversion/loading approach.

STAGE 2	Data	ta Conversion Assessment															
	Tyle	r							Los	Altos							
RACI MATRIX KEY: R = Responsible A = Accountable C = Consulted I = Informed	Executive Manager	Implementation Manager	Project Manager	Implementation Consultant	Data Experts	Modification Services	Technical Services	Client Services	Executive Sponsor	Steering Committee	Project Manager	Functional Leads	Change Management Leads	Subject Matter Experts (Power	Department Heads	End Users	Technical Leads
Extract Data from Source Systems			1		С						А						R
Review and Scrub Source Data			_	1	T						А	R		С			_
Build/Update Data Conversion Plan			R	С	С						С	1	1	1			1

Inputs	Los Altos Source data
	Los Altos Source data Documentation (if available)

Outputs / Deliverables		Acceptance Criteria [only] for Deliverables
Deliverables	Data Conversion Plan built/updated	Los Altos Acceptance of Data Conversion
		Plan, if Applicable

- Tyler will be provided with data from the Legacy system(s) in a mutually agreed upon format.
- Tyler will work with the Los Altos representatives to identify business rules before writing the conversion.
- Los Altos subject matter experts and resources most familiar with the current data will be involved in the data conversion planning effort.

6.2.4 Intentionally left blank.

6.2.5 Intentionally left blank.

6.2.6 Control Point 2: Assess & Define Stage Acceptance

Acceptance criteria for this Stage includes completion of all criteria listed below.

Note: Advancement to the Prepare Solution Stage is dependent upon Tyler's receipt of the Stage Acceptance.

Assess & Define Stage Deliverables:

- Documentation of future state decisions and configuration options to support future state decisions.
- Modification specification document.
- Assess & Define Stage Acceptance Criteria:
- All stage deliverables accepted based on criteria previously defined.
- Solution Orientation is delivered.
- Conversion data extracts are received by Tyler.
- Data conversion plan built.

6.3 **Prepare Solution**

During the Prepare Solution stage, information gathered during the Initiate & Plan and Assess & Define stages will be used to install and configure the Tyler software solution. Software configuration will be validated by the Los Altos against future state decisions defined in previous stages and processes refined as needed to ensure business requirements are met.

6.3.1 Initial System Deployment

The timely availability of the Tyler Solution is important to a successful Project implementation. The success and timeliness of subsequent work packages are contingent upon the initial system deployment of Tyler Licensed Software on an approved network and infrastructure. Delays in executing this work package can affect the project schedule.

- All licensed software is installed and operational.
- The Los Altos can access the software.

STAGE 3	Initi	al Sys	tem [Peploy	ymen	t (Hos	sted/S	SaaS)*	•								
	Tyle	r							Los Altos								
RACI MATRIX KEY: R = Responsible A = Accountable C = Consulted I = Informed	Executive Manager	Implementation Manager	Project Manager	Implementation Consultant	Data Experts	Modification Services	Technical Services	Client Services	Executive Sponsor	Steering Committee	Project Manager	Functional Leads	Change Management Leads	Subject Matter Experts (Power	Department Heads	End Users	Technical Leads
Prepare hosted environment			А				R				1						С
Install Licensed Software with Initial Database on Server(s) for			А				R				ı						С

Included									
Environments									
Install Licensed									
Software on Los				_		۸			R
Altos Devices (if		1		C		А			N
applicable)									
Tyler System									
Administration		۸		R					_
Training (if		А		N		ı			C
applicable)									

Outputs /		Acceptance Criteria [only] for Deliverables
Deliverables		
	Licensed Software is Installed on the Server(s)	Software is accessible
	Licensed Software is Installed on Los Altos	Software is accessible
	Devices (if applicable)	
	Installation Checklist/System Document	System Passes
	Infrastructure Design Document (C&J – If	
	Applicable)	

- The most current available version of the Tyler Licensed Software will be installed.
- The Los Altos will provide network access for Tyler modules, printers, and Internet access to all applicable Los Altos and Tyler Project staff.

6.3.2 Configuration

The purpose of Configuration is to prepare the software product for validation.

Tyler staff collaborates with the Los Altos to complete software configuration based on the outputs of the future state analysis performed during the Assess and Define Stage. The Los Altos collaborates with Tyler staff iteratively to validate software configuration.

- Software is ready for validation.
- Educate the Los Altos Power User how to configure and maintain software.
- Prepare standard interfaces for process validation (if applicable).

STAGE 3	Configuration	
	Tyler	Los Altos

RACI MATRIX KEY: R = Responsible A = Accountable C = Consulted I = Informed	Executive Manager	mplementation Manager	Project Manager	mplementation Consultant	Data Experts	Modification Services	Fechnical Services	Client Services	Executive Sponsor	ing Committee	Project Manager	Functional Leads	ge Management Leads	Subject Matter Experts (Power	Department Heads	Users	Technical Leads
	Exec	Imple	Proje	ıldwı	Data	роМ	Tech	Clien	Execi	Steering	Proje	Func	Change	Subje	Depa	End (Tech
Conduct configuration			Α	R								С		С			
training			^	11								C		C			
Complete Tyler																	
configuration tasks			Α	R							1	1		1			
(where applicable)																	
Complete Los Altos																	
configuration tasks			1	С							Α	R		С			
(where applicable)																	
Standard interfaces																	
configuration and			Α	R			С					С		С			С
training (if applicable)																	
Updates to Solution			С	С							Α	R		С			С
Validation testing plan											,	• •					

Inputs	Documentation that describes future state decisions and configuration options to support future
	state decisions.

Outputs / Deliverables		Acceptance Criteria [only] for Deliverables
	Configured System	N/A

• Tyler provides guidance for configuration options available within the Tyler software. The Los Altos is responsible for making decisions when multiple options are available.

6.3.3 Process Refinement

Tyler will educate the Los Altos users on how to execute processes in the system to prepare them for the validation of the software. The Los Altos collaborates with Tyler staff iteratively to validate software configuration options to support future state.

- Ensure that the Los Altos understands future state processes and how to execute the processes in the software.
- Refine each process to meet the business requirements.
- Validate standard interfaces, where applicable.
- Validate forms and reports, where applicable.



STAGE 3	Proc	ess R	efine	ment													
	Tyler	r							Los A	Altos							
RACI MATRIX KEY: R = Responsible A = Accountable C = Consulted I = Informed	Executive Manager	Implementation Manager	Project Manager	Implementation Consultant	Data Experts	Modification Services	Technical Services	Client Services	Executive Sponsor	Steering Committee	Project Manager	Functional Leads	Change Management Leads	Subject Matter Experts (Power	Department Heads	End Users	Technical Leads
Conduct process training			А	R							1	С	I	С			
Confirm process decisions			1	С						А	R	С	I	С			
Test configuration			_	С							Α	R		С			
Refine configuration (Los Altos Responsible)			1	С							А	R		С			
Refine configuration (Tyler Responsible)			А	R							I	I		I			
Validate interface process and results			1	С			С				А	R		С			С
Update Los Altos- specific process documentation (if applicable)			ı	С							А	R		С			
Updates to Solution Validation testing plan			С	С							А	R		С			С

Inputs	Initial Configuration
	Documentation that describes future state decisions and configuration options to support
	future state decisions.
	Solution validation test plan

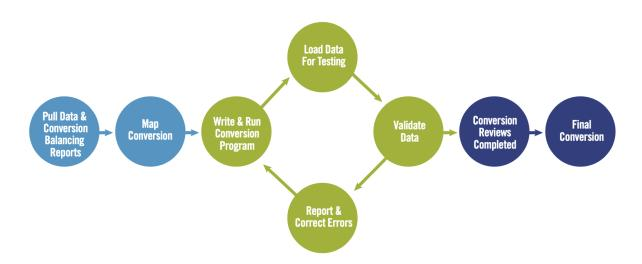
Outputs / Deliverables		Acceptance Criteria [only] for Deliverables
	Updated solution validation test plan	
	Completed Los Altos-specific process	
	documentation (completed by Los Altos)	

None

6.3.4 Conversion Delivery

The purpose of this task is to transition the Los Altos's data from their source ("legacy") system(s) to the Tyler system(s). The data will need to be mapped from the legacy system into the new Tyler system format. A well-executed data conversion is key to a successful cutover to the new system(s).

With guidance from Tyler, the Los Altos will review specific data elements within the system and identify / report discrepancies. Iteratively, Tyler will collaborate with the Los Altos to address conversion discrepancies. This process will allow for clean, reconciled data to transfer from the source system(s) to the Tyler system(s). Reference Conversion Appendix for additional detail.



Objectives:

Data is ready for production (Conversion).

STAGE 3	Data	a Deli	very 8	k Con	versio	n											
	Tylei	r							Los Altos								
RACI MATRIX KEY: R = Responsible A = Accountable C = Consulted I = Informed	Executive Manager	Implementation Manager	Project Manager	Implementation Consultant	Data Experts	Modification Services	Technical Services	Client Services	Executive Sponsor	Steering Committee	Project Manager	Functional Leads	Change Management Leads	Subject Matter Experts (Power	Department Heads	End Users	Technical Leads
Provide data crosswalks/code mapping tool			А	С	R						1	I		I			

Populate data crosswalks/code mapping tool		I	С	С			А	R	С		
Iterations: Conversion Development		А	С	R			_				_
Iterations: Deliver converted data		А		R	_		-				I
Iterations: Proof/Review data and reconcile to source system		С	С	С			А	R	С		С

Inputs	
	Data Conversion Plan
	Configuration

Outputs / Deliverables		Acceptance Criteria [only] for Deliverables
	Code Mapping Complete / Validated	N/A
	Conversion Iterations / Reviews Complete	Conversion complete, verified, and ready for
		final pass

- The Los Altos will provide a single file layout per source system as identified in the investment summary.
- The Los Altos subject matter experts and resources most familiar with the current data will be involved in the data conversion effort.
- The Los Altos project team will be responsible for completing the code mapping activity, with assistance from Tyler.

6.3.5 Intentionally left blank.

6.3.6 Intentionally left blank.

6.3.7 Control Point 3: Prepare Solution Stage Acceptance

Acceptance criteria for this Stage includes all criteria listed below in each Work Package.

Note: Advancement to the Production Readiness Stage is dependent upon Tyler's receipt of the Stage Acceptance.

Prepare Solution Stage Deliverables:

- Licensed software is installed.
- Installation checklist/system document.
- Updated solution design document (Socrata only).



- Prioritized data sets for review in Tyler system (Socrata only).
- Conversion iterations and reviews complete.

Prepare Solution Stage Acceptance Criteria:

- All stage deliverables accepted based on criteria previously defined.
- Software is configured.
- Solution validation test plan has been reviewed and updated if needed.

6.4 Production Readiness

Activities in the Production Readiness stage will prepare the Los Altos team for go-live through solution validation, the development of a detailed go-live plan and end user training. A readiness assessment will be conducted with the Los Altos to review the status of the project and the organizations readiness for go-live.

6.4.1 Solution Validation

Solution Validation is the end-to-end software testing activity to ensure that the Los Altos verifies all aspects of the Project (hardware, configuration, business processes, etc.) are functioning properly, and validates that all features and functions per the contract have been deployed for system use.

- Validate that the solution performs as indicated in the solution validation plan.
- Ensure the Los Altos organization is ready to move forward with go-live and training (if applicable).

STAGE 4	Solu	ution	Valid	ation													
	Tyle	r							Los	Altos							
RACI MATRIX KEY: R = Responsible A = Accountable C = Consulted I = Informed	Executive Manager	Implementation Manager	Project Manager	Implementation Consultant	Data Experts	Modification Services	Technical Services	Client Services	Executive Sponsor	Steering Committee	Project Manager	Functional Leads	Change Management Leads	Subject Matter Experts (Power	Department Heads	End Users	Technical Leads
Update Solution Validation plan			А	R	С						С	С		С			
Update test scripts (as applicable)			С	С	С						А	R		С			
Perform testing			С	С	С						Α	R		С			
Document issues from testing			С	С	С						А	R		С			
Perform required follow- up on issues			А	R	С						С	С		С			

Inputs	Solution Validation plan
	Completed work product from prior stages (configuration, business process, etc.)

Outputs / Deliverables		Acceptance Criteria [only] for Deliverables
	Solution Validation Report	Los Altos updates report with testing results

- Designated testing environment has been established.
- Testing includes current phase activities or deliverables only.

6.4.2 **Go-Live Readiness**

Tyler and the Los Altos will ensure that all requirements defined in Project planning have been completed and the Go-Live event can occur, as planned. A go-live readiness assessment will be completed identifying risks or actions items to be addressed to ensure the Los Altos has considered its ability to successfully Go-Live. Issues and concerns will be discussed, and mitigation options documented. Tyler and the Los Altos will jointly agree to move forward with transition to production. Expectations for final preparation and critical dates for the weeks leading into and during the Go-Live week will be planned in detail and communicated to Project teams.

- Action plan for go-live established.
- Assess go-live readiness.
- Stakeholders informed of go-live activities.

STAGE 4	Go-	Live f	Readi	ness													
	Tyle	r							Los	Altos							
RACI MATRIX KEY: R = Responsible A = Accountable C = Consulted I = Informed	Executive Manager	Implementation Manager	Project Manager	Implementation Consultant	Data Experts	Modification Services	Technical Services	Client Services	Executive Sponsor	Steering Committee	Project Manager	Functional Leads	Change Management Leads	Subject Matter Experts (Power	Department Heads	End Users	Technical Leads
Perform Readiness Assessment	1	Α	R	С	С	1	С	1	1	1	1		1				1
Conduct Go-Live planning session		А	R	С							С	С	С	С	С		С
Order peripheral hardware (if applicable)			1							А	R						С
Confirm procedures for Go-Live issue reporting & resolution		A	R	1	T	1	T				С	С	I	I	I	I	I
Develop Go-Live checklist		Α	R	С	С						С	С	1	С			С
Final system infrastructure review (where applicable)			А				R				С						С

Inputs	Future state decisions
	Go-live checklist

Outputs / Deliverables		Acceptance Criteria [only] for Deliverables
	Updated go-live checklist	Updated Action plan and Checklist for go-live
		delivered to the Los Altos

None

6.4.3 End User Training

End User Training is a critical part of any successful software implementation. Using a training plan previously reviewed and approved, the Project team will organize and initiate the training activities.

Tyler Led: Tyler provides training for all applicable users. One or multiple occurrences of each scheduled training or implementation topic will be covered.

Tyler will provide standard application documentation for the general use of the software. It is not Tyler's responsibility to develop Los Altos specific business process documentation. Los Altos-led training labs using Los Altos specific business process documentation if created by the Los Altos can be added to the regular training curriculum, enhancing the training experiences of the end users.

- End users are trained on how to use the software prior to go-live.
- The Los Altos is prepared for on-going training and support of the application.

STAGE 4	End	User	Traii	ning													
	Tyle	r							Los	Altos							
RACI MATRIX KEY: R = Responsible A = Accountable C = Consulted I = Informed	Executive Manager	Implementation Manager	Project Manager	Implementation Consultant	Data Experts	Modification Services	Technical Services	Client Services	Executive Sponsor	Steering Committee	Project Manager	Functional Leads	Change Management Leads	Subject Matter Experts (Power	Department Heads	End Users	Technical Leads
Update training plan		Α	R	С							С		1		С		
End User training (Tyler-led)		А	R	С							С	С	1	С	С	С	
Train-the-trainer		Α	R	С							С	С	Ī	С			
End User training (Los Altos-led)			С	С							А	R	1	С	С	C	

Inputs	Training Plan
	List of End Users and their Roles / Job Duties



	Configured Tyler System	
Outputs /		Acceptance Criteria [only] for Deliverables
Deliverables		
	End User Training	Los Altos signoff that training was delivered

- The Los Altos project team will work with Tyler to jointly develop a training curriculum that identifies the size, makeup, and subject-area of each of the training classes.
- Tyler will work with the Los Altos as much as possible to provide end-user training in a manner that minimizes the impact to the daily operations of Los Altos departments.
- The Los Altos will be responsible for training new users after go-live (exception—previously planned or regular training offerings by Tyler).

6.4.4 Control Point 4: Production Readiness Stage Acceptance

Acceptance criteria for this stage includes all criteria listed below. Advancement to the Production stage is dependent upon Tyler's receipt of the stage acceptance.

Production Readiness stage deliverables:

- Solution Validation Report.
- Update go-live action plan and checklist.
- End user training.

Production Readiness stage acceptance criteria:

- All stage deliverables accepted based on criteria previously defined.
- Go-Live planning session conducted.

6.5 **Production**

Following end user training the production system will be fully enabled and made ready for daily operational use as of the scheduled date. Tyler and the Los Altos will follow the comprehensive action plan laid out during Go-Live Readiness to support go-live activities and minimize risk to the Project during go-live. Following go-live, Tyler will work with the Los Altos to verify that implementation work is concluded, post go-live activities are scheduled, and the transition to Client Services is complete for long-term operations and maintenance of the Tyler software.

6.5.1 **Go-Live**

Following the action plan for Go-Live, defined in the Production Readiness stage, the Los Altos and Tyler will complete work assigned to prepare for Go-Live.

The Los Altos provides final data extract and Reports from the Legacy System for data conversion and Tyler executes final conversion iteration, if applicable. If defined in the action plan, the Los Altos manually enters any data added to the Legacy System after final data extract into the Tyler system.

Tyler staff collaborates with the Los Altos during Go-Live activities. The Los Altos transitions to Tyler software for day-to day business processing.

Some training topics are better addressed following Go-Live when additional data is available in the system or based on timing of applicable business processes and will be scheduled following Go-Live per the Project Schedule.

Objectives:

- Execute day to day processing in Tyler software.
- Los Altos data available in Production environment.

STAGE 5	Go-	Live															
	Tyle	r							Los	Altos							
RACI MATRIX KEY: R = Responsible A = Accountable C = Consulted I = Informed	Executive Manager	Implementation Manager	Project Manager	Implementation Consultant	Data Experts	Modification Services	Technical Services	Client Services	Executive Sponsor	Steering Committee	Project Manager	Functional Leads	Change Management Leads	Subject Matter Experts (Power	Department Heads	End Users	Technical Leads
Provide final source data extract, if applicable			С		С						А						R
Final source data pushed into production environment, if applicable			А	С	R						I	С		С			С
Proof final converted data, if applicable			С	С	С						А	R		С			
Complete Go-Live activities as defined in the Go-Live action plan			С	С	С					А	R	С	I	С			
Provide Go-Live assistance			А	R	С	С		1			С	С	1	С		1	С

Inputs	Comprehensive Action Plan for Go-Live						
	Final source data (if applicable)	Final source data (if applicable)					
Outputs / Deliverables		Acceptance Criteria [only] for Deliverables					
	Data is available in production environment	Los Altos confirms data is available in production environment					

Work package assumptions:

• The Los Altos will complete activities documented in the action plan for Go-Live as scheduled.

- External stakeholders will be available to assist in supporting the interfaces associated with the Go-Live live process.
- The Los Altos business processes required for Go-Live are fully documented and tested.
- The Los Altos Project team and subject matter experts are the primary point of contact for the end users when reporting issues during Go-Live.
- The Los Altos Project Team and Power User's provide business process context to the end users during Go-Live.
- The Tyler Go-Live support team is available to consult with the Los Altos teams as necessary.
- The Tyler Go-Live support team provides standard functionality responses, which may not be tailored to the local business processes.

6.5.2 Transition to Client Services

On an itama /iaawaa liat

This work package signals the conclusion of implementation activities for the Phase or Project with the exception of agreed-upon post Go-Live activities. The Tyler project manager(s) schedules a formal transition of the Los Altos onto the Tyler Client Services team, who provides the Los Altos with assistance following Go-Live, officially transitioning the Los Altos to operations and maintenance.

Objectives:

- Ensure no critical issues remain for the project teams to resolve.
- Confirm proper knowledge transfer to the Los Altos teams for key processes and subject areas.

STAGE 5	Tra	nsitio	n to (Client	Serv	ices											
	Tyle	r							Los	Altos							
RACI MATRIX KEY: R = Responsible A = Accountable C = Consulted I = Informed	Executive Manager	Implementation Manager	Project Manager	Implementation Consultant	Data Experts	Modification Services	Technical Services	Client Services	Executive Sponsor	Steering Committee	Project Manager	Functional Leads	Change Management Leads	Subject Matter Experts (Power	Department Heads	End Users	Technical Leads
Transfer Los Altos to Client Services and review issue reporting and resolution processes	1	1	А	1	1			R	1	1	С	С		С			
Review long term maintenance and continuous improvement			А					R			С	С		С			

inputs	Open item/issues List	
Outputs /		Acceptance Criteria [only] for Deliverables
Deliverables		
	Client Services Support Document	

Work package assumptions:

• No material project issues remain without assignment and plan.

6.5.3 Post Go-Live Activities

Some implementation activities are provided post-production due to the timing of business processes, the requirement of actual production data to complete the activities, or the requirement of the system being used in a live production state.

Objectives:

- Schedule activities that are planned for after Go-Live.
- Ensure issues have been resolved or are planned for resolution before phase or project close.

STAGE 5	Pos	t Go-	Live A	Activit	ties												
	Tyle	r							Los	Altos							
RACI MATRIX KEY: R = Responsible A = Accountable C = Consulted I = Informed	Executive Manager	Implementation Manager	Project Manager	Implementation Consultant	Data Experts	Modification Services	Technical Services	Client Services	Executive Sponsor	Steering Committee	Project Manager	Functional Leads	Change Management Leads	Subject Matter Experts (Power	Department Heads	End Users	Technical Leads
Schedule contracted activities that are planned for delivery after go-live		А	R	С	С	С	С	1			С	С	1	С			С
Determine resolution plan in preparation for phase or project close out		А	R	С	С	С		1			С	С	I	С			

Inputs	List of post Go-Live activities
--------	---------------------------------

Outputs / Deliverables		Acceptance Criteria [only] for Deliverables
	Updated issues log	

Work package assumptions:

System is being used in a live production state.

6.5.4 Control Point 5: Production Stage Acceptance

Acceptance criteria for this Stage includes completion of all criteria listed below:

- Advancement to the Close stage is not dependent upon Tyler's receipt of this Stage Acceptance.
- Converted data is available in production environment.

Production Stage Acceptance Criteria:

- All stage deliverables accepted based on criteria previously defined.
- Go-Live activities defined in the Go-Live action plan completed.
- Client services support document is provided.

6.6 Close

The Close stage signifies full implementation of all products purchased and encompassed in the Phase or Project. The Los Altos transitions to the next cycle of their relationship with Tyler (next Phase of implementation or long-term relationship with Tyler Client Services).

6.6.1 Phase Closeout

This work package represents Phase completion and signals the conclusion of implementation activities for the Phase. The Tyler Client Services team will assume ongoing support of the Los Altos for systems implemented in the Phase.

Objectives:

Agreement from Tyler and the Los Altos teams that activities within this phase are complete.

STAGE 6	Pha	se Clo	ose O	ut													
	Tyle	r							Los	Altos							
RACI MATRIX KEY: R = Responsible A = Accountable C = Consulted I = Informed	Executive Manager	Implementation Manager	Project Manager	Implementation Consultant	Data Experts	Modification Services	Technical Services	Client Services	Executive Sponsor	Steering Committee	Project Manager	Functional Leads	Change Management Leads	Subject Matter Experts (Power	Department Heads	End Users	Technical Leads
Reconcile project budget and status of contract Deliverables	1	А	R						1	1	С						
Hold post phase review meeting		А	R	С	С	С	С				С	С	С	С			С
Release phase- dependent Tyler project resources	А	R	1								I						

Participants	Tyler	Los Altos
	Project Leadership	Project Manager
	Project Manager	Project Sponsor(s)
	Implementation Consultants	Functional Leads, Power Users,
		Technical Leads

	Technical Consultants (Conversion, Deployment,	
	Development)	
	Client Services	
Inputs	Contract	

	Statement of Work	
	Project artifacts	
Outputs /		Acceptance Criteria [only] for Deliverables

Outputs /		Acceptance Criteria [only] for Deliverables
Deliverables		
	Final action plan (for outstanding items)	
	Reconciliation Report	
	Post Phase Review	

Work package assumptions:

• Tyler deliverables for the phase have been completed.

6.6.2 **Project Closeout**

Completion of this work package signifies final acceptance and formal closing of the Project.

At this time the Los Altos may choose to begin working with Client Services to look at continuous improvement Projects, building on the completed solution.

Objectives:

- Confirm no critical issues remain for the project teams to resolve.
- Determine proper knowledge transfer to the Los Altos teams for key processes and subject areas has occurred.
- Verify all deliverables included in the Agreement are delivered.

STAGE 6	Pro	Project Close Out															
	Tyle	r							Los Altos								
RACI MATRIX KEY: R = Responsible A = Accountable C = Consulted I = Informed	Executive Manager	Implementation Manager	Project Manager	Implementation Consultant	Data Experts	Modification Services	Technical Services	Client Services	Executive Sponsor	Steering Committee	Project Manager	Functional Leads	Change Management Leads	Subject Matter Experts (Power	Department Heads	End Users	Technical Leads
Conduct post project review		А	R	С	С	С	С				С	С	С	С			С
Deliver post project report to Los Altos and Tyler leadership	1	А	R						I	I	С						

Release Tyler resources	oroject	А	R	1								1						
Inputs Contract Statement of Work									7									
Outputs /										 								
Deliverables									71000	СРСИП	ice ci	recita	[OIIIY]	101 0	CIIVCI	ubics		
	Post Proje	Project Report						indid	cating	accep g all p es hav	roject	Deliv	erabl	es and				

Work package assumptions:

- All project implementation activities have been completed and approved.
- No critical project issues remain that have not been documented and assigned.
- Final project budget has been reconciled and invoiced.
- All Tyler deliverables have been completed.

6.6.3 Control Point 6: Close Stage Acceptance

Acceptance criteria for this Stage includes completion of all criteria listed below.

Close Stage Deliverables:

Post Project Report.

Close Stage Acceptance Criteria:

Completed report indicating all Project deliverables and milestones have been completed.

7. General Assumptions

Tyler and the Los Altos will use this SOW as a guide for managing the implementation of the Tyler Project as provided and described in the Agreement. There are a few assumptions which, when acknowledged and adhered to, will support a successful implementation. Assumptions related to specific work packages are documented throughout the SOW. Included here are general assumptions which should be considered throughout the overall implementation process.

7.1 Project

- Project activities will begin after the Agreement has been fully executed.
- The Los Altos Project Team will complete their necessary assignments in a mutually agreed upon timeframe to meet the scheduled go-live date, as outlined in the Project Schedule.
- Sessions will be scheduled and conducted at a mutually agreeable time.
- Additional services, software modules and modifications not described in the SOW or Agreement will be considered a change to this Project and will require a Change Request Form as previously referenced in the definition of the Change Control Process.

- Tyler will provide a written agenda and notice of any prerequisites to the Los Altos project manager(s) ten (10) business days or as otherwise mutually agreed upon time frame prior to any scheduled onsite or remote sessions, as applicable.
- Tyler will provide guidance for configuration and processing options available within the Tyler software. If multiple options are presented by Tyler, the Los Altos is responsible for making decisions based on the options available.
- Implementation of new software may require changes to existing processes, both business and technical, requiring the Los Altos to make process changes.
- The Los Altos is responsible for defining, documenting, and implementing their policies that result from any business process changes.

7.2 Organizational Change Management

Unless otherwise contracted by Tyler, Los Altos is responsible for managing Organizational Change. Impacted Los Altos resources will need consistent coaching and reassurance from their leadership team to embrace and accept the changes being imposed by the move to new software. An important part of change is ensuring that impacted Los Altos resources understand the value of the change, and why they are being asked to change.

7.3 Resources and Scheduling

- Los Altos resources will participate in scheduled activities as assigned in the Project Schedule.
- The Los Altos team will complete prerequisites prior to applicable scheduled activities. Failure to do so may affect the schedule.
- Tyler and the Los Altos will provide resources to support the efforts to complete the Project as scheduled and within the constraints of the Project budget.
- Abbreviated timelines and overlapped Phases require sufficient resources to complete all required work as scheduled.
- Changes to the Project Schedule, availability of resources or changes in Scope will be requested
 through a Change Request. Impacts to the triple constraints (scope, budget, and schedule) will be
 assessed and documented as part of the change control process.
- The Los Altos will ensure assigned resources will follow the change control process and possess the required business knowledge to complete their assigned tasks successfully. Should there be a change in resources, the replacement resource should have a comparable level of availability, change control process buy-in, and knowledge.
- The Los Altos makes timely Project related decisions to achieve scheduled due dates on tasks and
 prepare for subsequent training sessions. Failure to do so may affect the schedule, as each analysis
 and implementation session is dependent on the decisions made in prior sessions.
- The Los Altos will respond to information requests in a comprehensive and timely manner, in accordance with the Project Schedule.
- The Los Altos will provide adequate meeting space or facilities, including appropriate system connectivity, to the project teams including Tyler team members.
- For on-site visits, Tyler will identify a travel schedule that balances the needs of the project and the employee.

7.4 Data

- Data will be converted as provided and Tyler will not create data that does not exist.
- The Los Altos is responsible for the quality of legacy data and for cleaning or scrubbing erroneous legacy data.

- Tyler will work closely with the Los Altos representatives to identify business rules before writing the conversion. The Los Altos must confirm that all known data mapping from source to target have been identified and documented before Tyler writes the conversion.
- All in-scope source data is in data extract(s).
- Each legacy system data file submitted for conversion includes all associated records in a single approved file layout.
- The Los Altos will provide the legacy system data extract in the same format for each iteration unless changes are mutually agreed upon in advance. If not, negative impacts to the schedule, budget and resource availability may occur and/or data in the new system may be incorrect.
- The Los Altos Project Team is responsible for reviewing the converted data and reporting issues during each iteration, with assistance from Tyler.
- The Los Altos is responsible for providing or entering test data (e.g., data for training, testing interfaces, etc.)

7.5 Facilities

- The Los Altos will provide dedicated space for Tyler staff to work with Los Altos resources for both onsite and remote sessions. If Phases overlap, Los Altos will provide multiple training facilities to allow for independent sessions scheduling without conflict.
- The Los Altos will provide staff with a location to practice what they have learned without distraction.

8. **Glossary**

Word or Term	Definition
Acceptance	Confirming that the output or deliverable is suitable and conforms to the agreed upon criteria.
Accountable	The one who ultimately ensures a task or deliverable is completed; the one who ensures the prerequisites of the task are met and who delegates the work to those responsible. [Also see RACI]
Application	A computer program designed to perform a group of coordinated functions, tasks, or activities for the benefit of the user.
Application Programming Interface (API)	A defined set of tools/methods to pass data to and received data from Tyler software products
Agreement	This executed legal contract that defines the products and services to be implemented or performed.
Business Process	The practices, policy, procedure, guidelines, or functionality that the client uses to complete a specific job function.
Business Requirements Document	A specification document used to describe Client requirements for contracted software modifications.
Change Request	A form used as part of the Change Control process whereby changes in the scope of work, timeline, resources, and/or budget are documented and agreed upon by participating parties.
Change Management	Guides how we prepare, equip and support individuals to successfully adopt change in order to drive organizational success & outcomes
Code Mapping [where applicable]	An activity that occurs during the data conversion process whereby users equate data (field level) values from the old system to the values available in the new system. These may be one to one or many to one. Example: Old System [Field = eye color] [values = BL, Blu, Blue] maps to New Tyler System [Field = Eye Color] [value = Blue].
Consulted	Those whose opinions are sought, typically subject matter experts, and with whom there is two-way communication. [Also see RACI]
Control Point	This activity occurs at the end of each stage and serves as a formal and intentional opportunity to review stage deliverables and required acceptance criteria for the stage have been met.
Data Mapping [where applicable]	The activity determining and documenting where data from the legacy system will be placed in the new system; this typically involves prior data analysis to understand how the data is currently used in the legacy system and how it will be used in the new system.
Deliverable	A verifiable document or service produced as part of the Project, as defined in the work packages.
Go-Live	The point in time when the Client is using the Tyler software to conduct daily operations in Production.
Informed	Those who are kept up-to-date on progress, often only on completion of the task or deliverable, and with whom there is just one-way communication. [Also see RACI]

Infrastructure	The composite hardware, network resources and services required for the existence, operation, and management of the Tyler software.
Interface	A connection to and potential exchange of data with an external system or application. Interfaces may be one way, with data leaving the Tyler system to another system or data entering Tyler from another system, or they may be bi-directional with data both leaving and entering Tyler and another system.
Integration	A standard exchange or sharing of common data within the Tyler system or between Tyler applications
Legacy System	The software from which a client is converting.
Modification	Custom enhancement of Tyler's existing software to provide features or functions to meet individual client requirements documented within the scope of the Agreement.
On-site	Indicates the work location is at one or more of the client's physical office or work environments.
Organizational Change	The process of changing an organization's strategies, processes, procedures, technologies, and culture, as well as the effect of such changes on the organization.
Output	A product, result or service generated by a process.
Peripheral devices	An auxiliary device that connects to and works with the computer in some way. Some examples: scanner, digital camera, printer.
Phase	A portion of the Project in which specific set of related applications are typically implemented. Phases each have an independent start, Go-Live and closure dates but use the same Implementation Plans as other Phases of the Project. Phases may overlap or be sequential and may have different Tyler resources assigned.
Project	The delivery of the software and services per the agreement and the Statement of Work. A Project may be broken down into multiple Phases.
RACI	A matrix describing the level of participation by various roles in completing tasks or Deliverables for a Project or process. Individuals or groups are assigned one and only one of the following roles for a given task: Responsible (R), Accountable (A), Consulted (C), or Informed (I).
Remote	Indicates the work location is at one or more of Tyler's physical offices or work environments.
Responsible	Those who ensure a task is completed, either by themselves or delegating to another resource. [Also see RACI]
Scope	Products and services that are included in the Agreement.

Solution	The implementation of the contracted software product(s) resulting in the connected system allowing users to meet Project goals and gain anticipated efficiencies.
Stage	The top-level components of the WBS. Each Stage is repeated for individual Phases of the Project.
Standard	Software functionality that is included in the base software (off-the-shelf) package; is not customized or modified.
Statement of Work (SOW)	Document which will provide supporting detail to the Agreement defining Project-specific activities, services, and Deliverables.
System	The collective group of software and hardware that is used by the organization to conduct business.
Test Scripts	The steps or sequence of steps that will be used to validate or confirm a piece of functionality, configuration, enhancement, or Use Case Scenario.
Training Plan	Document(s) that indicate how and when users of the system will be trained relevant to their role in the implementation or use of the system.
Validation (or to validate)	The process of testing and approving that a specific Deliverable, process, program, or product is working as expected.
Work Breakdown Structure (WBS)	A hierarchical representation of a Project or Phase broken down into smaller, more manageable components.
Work Package	A group of related tasks within a project.

Part 4: Appendices

9. Conversion

9.1 Munis Conversion Summary

9.1.1 Accounting COA

- Chart of Accounts segments, objects, character codes, project codes (if applicable), organization codes (if applicable), control accounts budget rollups, fund attributes, due to/due from accounts
- Requires the use of a Tyler provided spreadsheet for design and entry of the data to be converted

9.1.2 Accounting - Actuals

- Summary account balances
- Up to 3 years

9.1.3 Accounting - Budgets

- Original budget, budget adjustments, revised budget summaries for accounts
- Up to 3 years

9.1.4 Accounts Payable Master

- Vendor Master file including names, addresses, SSN/FID, contacts, phone numbers
- Multiple remittance addresses
- Year-to-date 1099 amounts

9.1.5 Accounts Payable - Checks

- Check header data including vendor, warrant, check number, check date, overall check amount, GL
 cash account and clearing information
- Check detail data including related document and invoice numbers for each check
- Up to 5 years

9.1.6 Accounts Payable - Invoices

- Invoice header data containing general information for the invoice
- Invoice detail data containing line-specific information for the invoice
- Up to 5 years

9.1.7 Capital Assets Master

 Asset description, status, acquisition quantity, date and amount, codes for asset class, subclass, department, custodian, flags for capitalization and depreciation, estimated life, serial number, model, model year, depreciation method, life-to-date depreciation amount, last depreciation date, disposal information (if any), purchase information, if any (vendor, PO, Invoice)

9.1.8 Contracts

Contract header detail with many fields available to convert including fiscal year and period, vendor number, department code, description, enforcement method code, dates for award, approval, entry and expiration, retention information, user-defined type and review codes, status code, user id for entry and approver. Additional fields are also available. A balance forward contract amount is converted, if original amount is required there will be an additional charge and contracts, po's and invoices must be converted together.

9.1.9 General Billing CID

Customer information

9.1.10**Payroll**

 Payroll Employee Master data including data such as name, address, SSN, legacy employee ID, date of birth, hire date, activity status (such as active/inactive), leave/termination code and date, phone(s), eaddress, marital status, gender, race, personnel status (such as full-time, part-time, etc.), highest degree, advice-delivery (print/email/both) and check location, plus primary group, job, location, and account information

9.1.11 Payroll - Deductions

 Employee Deductions - including employee ID, deduction codes, tax information, and direct deposit information

9.1.12 Payroll – Accrual Balances

- Employee Accrual Balances including Vacation, Holiday, and other Leave balances
- Start of year balance, earned to date, used to date

9.1.13 Payroll – Accumulators

- YTD, QTD, MTD amounts for employee pay and deductions
- Needed for mid-calendar-year go-live
- May not be needed if converting earnings/deductions history
- Up to 5 years

9.1.14Payroll – Check History

• Up to 5 years, additional years must be quoted. We convert amounts for earnings and deductions in employee check history, check number and date.

9.1.15 Payroll – Earning/Deduction Hist.

Up to 5 years, additional years must be quoted. Earning and deduction history broken down my
individual codes (earnings and deduction) and amounts per pay period, the detail of these lines, sums
the check history in opt 4.

9.1.16 Payroll - Certifications

 Certification area and certification type codes, certification number and effective date, expiration date, and required-by date, codes for certification level and subjects

9.1.17 Payroll – Education

Codes, for institution, type of degree, and area(s) of study

9.1.18 Payroll – Position Control

 Position, description, status, job code, bargaining group, location, number of employees allowed for each, FTE percentage, GL account, and max/min grade and step

9.1.19 Payroll – PM Action History

- A variety of Personnel actions, such as job or salary changes and dates these events occurred.
- Up to 5 years

9.1.20 Payroll - Recruiting

 Application requisition applicant master data, plus applicant references, certifications, education, skills, tests, work history, and interviews

9.1.21 Payroll – State Retirement Tables

- Specific state-required data, plus related service years information, when appropriate
- Needed for some states

9.1.22 Project Grant Accounting

- Segments, account strings and fund string allocation table
- Requires the use of a Tyler provided (Chart of Accounts) spreadsheet for design and entry of the data to be converted

9.1.23 Project Grant Accounting - Actuals

- Summary project ledger string balances. If linking to GL, must be converted at the same time.
- Up to 3 years

9.1.24 Project Grant Accounting - Budget

- Original project ledger budget amounts. If linking to GL, must be converted at the same time.
- Up to 3 years

9.1.25 Purchase Orders

- Open purchase orders header data including vendor, buyer, date, accounting information, etc.
- Open purchase orders detail data including line item descriptions, quantities, amounts, etc.



10. Additional Appendices

10.1 Intentionally left blank.

11. Project Timeline

11.1 ERP Project Timeline

The Project Timeline establishes a target start and end date for each Phase of the Project. The timeline needs to account for resource availability, business goals, size and complexity of the Project, and task duration requirements. These will be reviewed and adjusted, if needed, during the Initiate and Plan Stage. Refer to the Project Stages section of this SOW for information on work packages associated with each stage of the implementation.

The following dates may be revised based on the date the Agreement is signed and further refined during the course of the project. Tyler requires up to forty-five (45) days to move from Agreement signing to the Initiate & Plan Stage.

Phase	Functional Areas	Modules	Start Date	Go-Live Date
1	Chart of Accounts	Chart of AccountsGeneral Ledger (limited)	July 2022	October 2022
2	Human Capital Management	Payroll w/ ESS	July 2022	January 2023
	System Wide	 Munis Analytics & Reporting Tyler Reporting Services Munis Office HUB Tyler Forms Processing Tyler Content Manager SE 		
2a	HCM and ExecuTime	 HR & Talent Management Recruiting ExecuTime Time and Attendance 	January 2023	July 2023
3	Financials	 Accounting/General Ledger Accounts Payable Bid Management Budgeting Capital Assets Cash Management Contract Management Purchasing w/ e-procurement Project 	April 2023	April 2024



11.2 Socrata Project Plan

Socrata Project Plan												
Week												
	<u>1</u>	<u>2</u>	<u>3</u>	<u>4</u>	<u>5</u>	<u>6</u>	<u>7</u>	<u>8</u>	9	<u>10</u>	<u>11</u>	<u>12</u>
Initiate and Plan												
Assess and Define												
Prepare Solution												
Production Readiness												
Production												
Close												

11.3 Intentionally left blank.