

Santa Clara County Food Recovery Program

Overview, Annual Reporting Results, Work to Date, & Next Steps



SILICON VALLEY FOOD RECOVERY





SB 1383 Goals

- By 2020, reduce organicmaterial in landfills by 50%
- By 2025, reduce organic
 material in landfills by 75%
- By 2025, recover 20% of currently-disposed edible food for human consumption.

Who is Regulated?

Tier 1

January 1, 2022

Tier one businesses typically have more produce, fresh grocery, and shelf-stable foods to donate.



Tier 2

January 1, 2024

Tier two businesses typically have more prepared foods to donate, which often require more careful handling to meet food safety requirements (e.g. time and temperature controls).



Who is Regulated?

	Los Altos	Santa Clara County
Tier 1 Entities	7	391
Tier 2 Entities	34	1,768
Food Recovery Organizations/Services	0	54

Santa Clara County Food Recovery Program



Unified Ordinance Approach



Regular meetings:

- Subcommittees/Steering
- Bay Area SB 1383 food recovery implementation (six counties sharing strategies and best practices)





- Supervising external resource teams (i.e. SCU Capstone, Climate Action Fellows)
- Hiring staff Associate Director, Program Manager, and Outreach Fellow


Ongoing Programmatic Functions

- ★ Plan for Food Recovery Capacity
- ★ Provide Education & Outreach
- ★ Collect & Analyze Reporting
- ★ Inspect & Monitor Compliance
- ★ Report Program Information to CalRecycle

(The Program manages all SB 1383 jurisdictional requirements up to enforcement. Jurisdictions manage enforcement, with support from the Program.)



SCCfoodrecovery.org



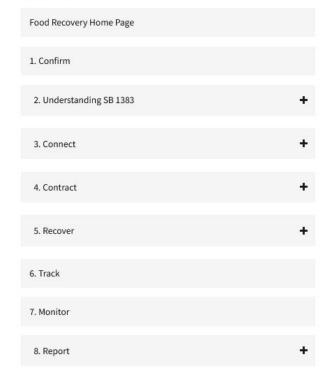
★ Home Food Recovery

Recovering Your Surplus Edible Food: SB 1383 Food Recovery Program Compliance for Businesses

This website is designed to help you develop your own food recovery program in order to comply with new state regulations from Senate Bill 1383 pertaining to surplus edible food. Food recovery is the practice of saving surplus edible food that would otherwise be disposed of and distributing it to people to eat. We will walk you through the steps to compliance, important dates, and how to get help if you need it.



Quick Links



Monitoring & Inspections

Reporting Results

Food Recovery Reports Completed:

- **342** Tier 1 Businesses (87%)
- 54 Food Recovery Orgs (100%)

FROs reported recovering

9,764,987 lbs

Jan-June 2022

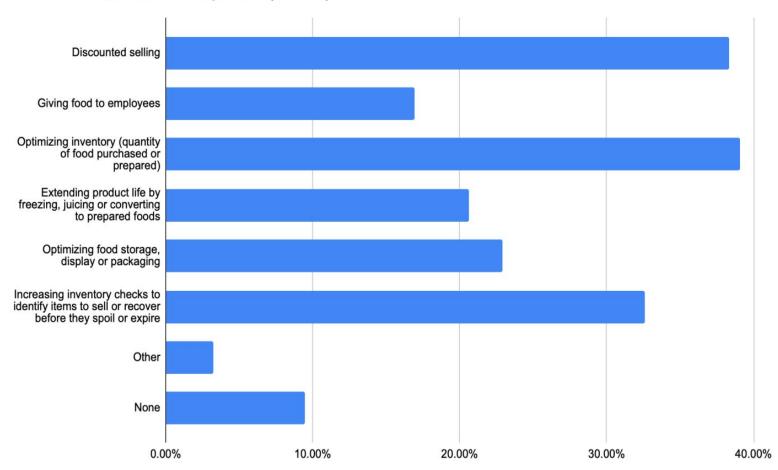
businesses reported recovering

4,936,252 lbs


Jan-June 2022

51 Inspections Conducted





Capacity Planning & Reporting



Capacity Assessment



SB 1383 requirements jurisdiction capacity 2022-24



Ample food recovery capacity (8,676-11,292 tons) for Edible Food Disposed (3,255 tons)


"Making the Most"



3-year collaborative work plan beyond SB 1383 >> county-wide surplus of up to 24,000 tons



Roadmap for action, efficient resource utilization, & funding



What's Next?

In addition to regular Program

Administration in 2023 (including annual education and outreach, list updates, and reporting), we are also working on...




Food Recovery Program Long-Term Budget/Documentation

Full documentation of records, methods, and budgets for 23-24 and beyond



Outreach and Education

Food waste prevention and safe food recovery best practice webinars and outreach



Governance / Long-Term Funding Mechanism Document

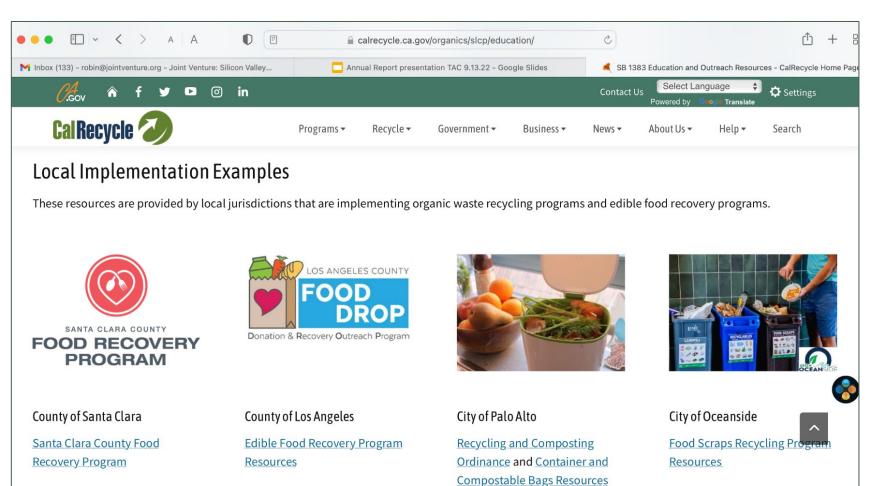


Capacity Building

Equipment grants for Food Recovery Organizations/Services

Identify preferred legal structure, governance document and municipal funding mechanism for Food Recovery Program long-term management

Questions?



Ciara Low Program Manager

low@jointventure.org

