

CURRENT MEMBERSHIP


40 active members


All members are currently or will be:

- Firefighter I or II State Certified
- First Responder or EMT Certified
- HazMat Operations Certified







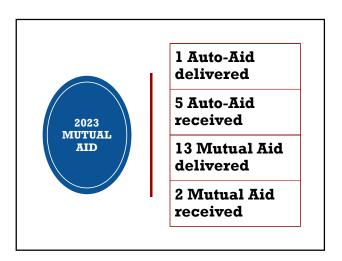


1. Fire 7 1 6 2. Oversheat (No Fire) 1 1 0 3. Rescue & Emergency Medical Service Incident 39 17 127 4. Hazardous Condition (No Fire) 6 3 51 5. Service Call 3 2 5 6. Good Intent Call 5 8 87	1 0 3 5	5 0 0	20 2 186
Overheat (No Fire) 1 1 0 3. Rescue & Emergency Medical Service Incident 39 17 127 4. Hazardous Condition (No Fire) 6 3 51 5. Service Call 3 2 5 6. Good Intent Call 5 8 87	3	0	-
Service Incident 39 11 121 4. Hazardous Condition (No Fire) 6 3 51 5. Service Call 3 2 5 6. Good Intent Call 5 8 87	5	Ū	186
5. Service Call 3 2 5 6. Good Intent Call 5 8 87	-		
6. Good Intent Call 5 8 87		1	66
	0	1	11
	6	2	108
7. False Alarm & False Call 11 6 87	7	1	112
8. Severe Weather and Natural 0 0 0	0	0	0
9. Special Incident Type 0 0 2	0	0	2
Total Incident Count 72 38 365	22	10	507
Percent of Total 14.2% 7.5% 71.9%	4.3%	1.9%	100.00%

2023 EMERGENCY CALL BREAKDOWN

Incident Type	2023	2022	2021	2020	2019	2018	2017
1. Fire	23	29	28	30	24	31	23
2. Overpressure Rupture, Explosion, Overheat (No							
Fire)	2	2	0	1	0	0	0
3. Rescue & Emergency Medical Service Incident	181	136	120	93	123	120	88
4. Hazardous Condition (No Fire)	67	62	57	41	65	72	72
5. Service Call	13	11	22	21	19	18	28
6. Good Intent Call	111	103	85	88	100	99	100
7. False Alarm & False Call	108	88	86	88	83	74	71
8. Severe Weather and Natural Disaster	0	0	2	2	0	0	0
9. Special Incident Type	2	0	0	0	0	0	0
Total Incident Count:	507	431	400	364	415	414	383







2023 FIRST UNIT AVERAGE ON-SCENE TIME

District	Average First Unit On Scene Time
Long Lake	0:07:11
Orono	0:08:28
Medina	0:08:10
Minnetonka Beach	0:08:11
Mutual Aid	0:10:04
ALL	0:08:25



2023 RESPONDERS PER INCIDENT

- We had on average 13.5 members respond per call.
 - We had on average 13.54 members respond to calls that happened weekdays from 06:00 to 18:00 hours.
 - 44.3% of our calls happen weekdays between the hours of 0600 to 1800 hours.

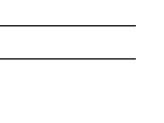


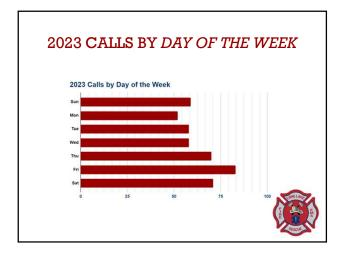
CALL HOURS PER CITY IN 2023


District	Hours	% of Total
Long Lake	1116	14.5%
Medina	614	8.1%
Minnetonka Beach	299	3.9%
Orono	5019	65.4%
Mutual Aid	623	8.1%
Total	7673	100.00%

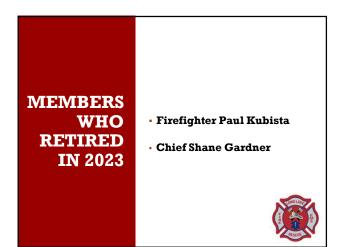








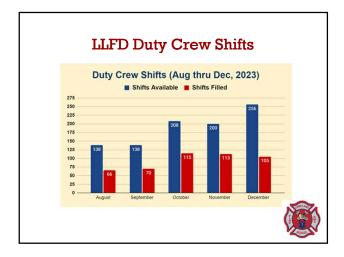




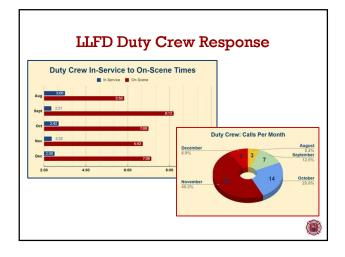


MEMBERS WHO CAME	
PROBATIONARY STATUS	IN 2023
Ben Carlson	
Amanda Straka	
Paul Morse	
AJ Rewerts	
Veronica Vasina	
















Situational Readiness/Response	
Career Development Roadmap	
 Transition Plan/Continuity 	
Duty Officer Program	
Duty Crew Program Outline	
LLFD GOALS FOR 2023	
	U

TOP RESPONDERS STATION 1 IN 2022

- Mike Johnsrud 92%
- Tom Aldrich 87%
- Paul Morse 61%
- Zach Berbig 57%
- Cody Farley 54%

TOP RESPONDERS STATION 2 IN 2022

AJ Re	werts 92%

Chris Adams 84%

Adam Hayden 84%

Shane Gardner 76%

Ryan Gonsior 74%

TOP TRAINING ATTENDANCE FOR STATION 1 IN 2022

Tom Aldrich 103 hours

Matt Smiley 102 hours

Mike Johnsrud 101 hours

John Paszkiewicz 99 hours

Cody Farley 86 hours

TOP TRAINING ATTENDANCE FOR STATION 2 IN 2022

Chris Adams 108 hours

Tom Davis 101 hours

Shaun Rioux 97 hours

Ted Woychick 97 hours

Shane Gardner 96 hours

