

# 144 CELL SERIES

435W-445W

Class Leading Output: 445W top tier power performace



Advanced Technology: Module efficiencies above 21% MONO PERC 5 busbar cells

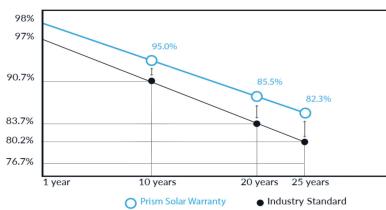


Reduced System Costs: 1500V robust framed design drives lower installation costs



Certified Reliablility: Tested above and beyond IEC Standards

## Linear Performance Warranty



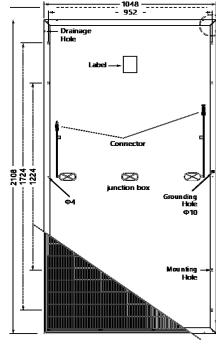
Proudly Engineering, Designed and Tested in the USA.

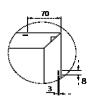


# **144 CELL SERIES**

# 435-445W

Electrical Data PST-X	XX-M72H	435W, 440W, 445W		
Projected specifications @ STC				
Parameters		STC <sup>1</sup>		
Rated Power	Pmax (W)	435/440/445		
Rated Voltage	Vmp (V)	41.66/41.81/41.96		
Rated Current	Imp (A)	10.44/10.52/10.61		
Open Circuit Voltage	Voc (V)	50.35/50.50/50.58		
Short Circuit Current	lsc (A)	11.31/11.34/11.37		
Module Efficiency	(%)	20.94/21.06/21.18		
Max System Voltage	UL/IEC	1500V		
Series Fuse Rating/Limiting Reverse Current		20A		
PowerTolerance		-0/+5W		
Electrical Parameter Tolerance		-5%/+5%		
Power Temperature Coefficient		−0.37 %/°C		
Voltage Temperature Coefficient (Voc)		−0.29 %/°C		
Current Temperature Coefficient (lsc)		+0.05 %/°C		
NOCT (C°)		45°C +/- 2°C		









## Dimensions, mm [in]

Length & width dimensions and j-box location are +/- 5mm.



Meenamea Data		
Front Glass	3.2mm Tempered Low Iron, Anti-reflective coating	
Frame Type	Anodized Aluminum Alloy	
Bypass Diodes	3 IP68 with bypass-diodes	
Junction Box		
Cable (Type/Gauge/Length)	PV Wire 12 AWG 1400mm 4mm <sup>2</sup>	
Connectors	MC4 compatible	
Exterior Glass Dimensions	2108mm X 1048mm X 35mm (83in X 41.26in X 1.38in)	
Weight	25kg (55 lbs.)	
Operating Conditions		
Temperature	–40°C to 85°C (–40°F to 185°F)	
Max Mechanical Load <sup>3</sup>	5400 Pa wind load 5400 Pa snow load	
Hail Safety Impact Velocity		

**Certifications & Warranty** 

Certifications and Listings	IEC61215/61730, CEC, Salt Mist
Fire Rating	Type=1 ; Class C
Limited Warranty (Workmanship/Power)	25 Years/25 Years Output <sup>4</sup>

1 - Measured at Standard Testing Conditions (STC): cell temp 25°C, AM1.5, 1000W/m<sup>2</sup>.

2 - Length and width dimensions are +/- 5mm.
3 - To achieve this max weight loading, the support and racking system must meet the mechanical weight loading specified.

4 - Please see the Prism Solar Warranty for complete details.

IMPORTANT: Prism modules are rated at STC conditions

CAUTION: Read the Installation Manual and Design Guide carefully before using this product. All specifications are subject to change without notice.

PST-xxxW-M72H specifications, all values subject to change without notice. All rights reserved. rev 1

### Temperature Dependence PST-445W-M72H



www.prismsolar.com



## 100/125kW, 1500Vdc String Inverters for North America



### CPS SCH100/125KTL-DO/US-600

The 100 & 125kW high power CPS three phase string inverters are designed for ground mount applications. The units are high performance, advanced and reliable inverters designed specifically for the North American environment and grid. High efficiency at 99.1% peak and 98.5% CEC, wide operating voltages, broad temperature ranges and a NEMA Type 4X enclosure enable this inverter platform to operate at high performance across many applications. The CPS 100/125kW products ship with the Standard or Centralized Wire-box, each fully integrated and separable with AC and DC disconnect switches. The Standard Wire-box inlcudes touch safe fusing for up to 20 strings. The CPS Flex Gateway enables communication, controls and remote product upgrades.

### **Key Features**

- NFPA 70, NEC 2014 and 2017 compliant
- Touch safe DC Fuse holders adds convenience and safety
- CPS Flex Gateway enables remote FW upgrades
- Integrated AC & DC disconnect switches
- 1 MPPT with 20 fused inputs for maximum flexibility
- Copper and Aluminum compatible AC connections

- NEMA Type 4X outdoor rated, tough tested enclosure
- Advanced Smart-Grid features (CA Rule 21 certified)
- kVA Headroom yields 100kW @ 0.9PF and 125kW @ 0.95PF
- Generous 1.87 and 1.5 DC/AC Inverter Load Ratios
- Separable wire-box design for fast service
- Standard 5 year warranty with extensions to 20 years



100/125KTL Standard Wire-box



© CHINT POWER SYSTEMS AMERICA 2020/01-MKT NA



100/125KTL Centralized Wire-box



Model Name	CPS SCH100KTL-DO/US-600	CPS SCH125KTL-DO/US-600	
DC Input			
Max. PV Power	187.5	kW	
Max. DC Input Voltage	1500	VV	
Operating DC Input Voltage Range	860-145	50Vdc	
Start-up DC Input Voltage / Power	900V / 2		
Number of MPP Trackers	1		
MPPT Voltage Range <sup>1</sup>	870-130	00Vdc	
Max. PV Input Current (Isc x1.25)	275		
Max. 1 V Input Ourient (130 x1.23)			
Number of DC Inputs	20 PV source circuits, pos. & neg. fused (Standard Wire-box) 1 PV output circuit, 1-2 terminations per pole, non-fused (Centralized Wire-box)		
DC Disconnection Type	Load-rated DC switch		
DC Surge Protection	Type II MOV (with indicator/remote signaling), Up=2.5kV, In=20kA (8/20uS)		
AC Output			
Rated AC Output Power	100kW	125kW	
Max. AC Output Power <sup>2</sup>	100kVA (111KVA @ PF>0.9)	125kVA (132KVA @ PF>0.95)	
Rated Output Voltage	600V	600Vac	
Output Voltage Range <sup>3</sup>	528-66	528-660Vac	
Grid Connection Type <sup>4</sup>	3Φ / PE / N (Ne	3Φ / PE / N (Neutral optional)	
Max. AC Output Current @600Vac	96.2/106.8A	120.3/127.2A	
Rated Output Frequency		60Hz	
Output Frequency Range <sup>3</sup>		57-63Hz	
Power Factor	>0.99 (±0.8 adjustable)	>0.99 (±0.8 adjustable)	
Current THD	<39 <39 <39 <39 <39 <39 <39 <39 <39 <39		
	41.4		
Max. Fault Current Contribution (1-cycle RMS)			
Max. OCPD Rating	150A	175A	
AC Disconnection Type			
AC Surge Protection	Type II MOV (with indicator/remote sign	naling), Up=2.5kV, In=20kA (8/20uS)	
System			
Topology	Transformerless		
Max. Efficiency	99.1%		
CEC Efficiency	98.5%		
Stand-by / Night Consumption	<41	N	
Environment			
Enclosure Protection Degree	NEMA Type 4X		
Cooling Method	Variable speed cooling fans		
Operating Temperature Range	-22°F to +140°F / -30°C to +60°C (derating from +113°F / +45°C)		
Non-Operating Temperature Range <sup>5</sup>	-40°F to +158°F / -40°C to +70°C maximum		
Operating Humidity	0-100%		
Operating Altitude	8202ft / 2500m (no derating)		
Audible Noise	<65dBA@1m and 25°C		
Display and Communication			
	LED Indicators		
User Interface and Display	Modbus		
Inverter Monitoring			
Site Level Monitoring	CPS Flex Gateway (		
Modbus Data Mapping	SunSpe		
Remote Diagnostics / FW Upgrade Functions	Standard / (with	Flex Gateway)	
Mechanical			
Dimensions (WxHxD)	45.28x24.25x9.84in (1150x616x2 39.37x24.25x9.84in (1000x616x25	,	
Weight	Inverter: 121lbs / 55kg; Wire-box: 55lbs / 25kg (Stand	dard Wire-box); 33lbs / 15kg (Centralized Wire-box)	
Mounting / Installation Angle	15 - 90 degrees from horiz		
AC Termination	M10 Stud Type Terminal Block [34] (Wire range: 1/0AWG - 500kcmil CU/AL, Lugs not supplied)		
DC Termination	Screw Clamp Terminal Block [N] (#12 - 1/0AWG CU/AL) Screw Clamp Fuse Holder (Wire range: #12 - #6AWG CU) - Standard Wire-box Busbar, M8 PEMserts (Wire range: #1AWG - 250kcmil CU/AL, Lugs not supplied) - Centralized Wire-box		
Fund String Innuts			
Fused String Inputs	15A or 20A fuses provided (D	eleminea by product SKU)	
Safety			
Safety and EMC Standard		UL1741-SA-2016, CSA-C22.2 NO.107.1-01, IEEE1547a-2014; FCC PART15	
Selectable Grid Standard	IEEE 1547a-2014, C		
Smart-Grid Features	Volt-RideThru, Freq-RideThru, Ramp-Rate, S	Volt-RideThru, Freq-RideThru, Ramp-Rate, Specified-PF, Volt-VAr, Freq-Watt, Volt-Watt	
Warranty			
Standard <sup>6</sup>	5 yea	ars	
Extended Terms	10, 15 and	20 years	
See user manual for further information regarding MPPT Voltage P			

 I) See user manual for further information regarding MPPT Voltage Range when operating at non-unity PF
 2) "Max. AC Apparent Power" rating valid within MPPT voltage range and temperature range of -30°C to +40°C (-22°F to +104°F) for 100KW PF ≥0.9 and 125KW PF ≥0.95

 3) The "Output Voltage Range" and "Output Frequency Range" may differ according to the specific grid standard.

 4) Wye neutral-grounded, Delta may not be corner-grounded.

 5) See user manual for further requirements regarding non-operating conditions.

 6) 5 year warranty effective for units purchased after October 1st, 2019.