Filter statement

Filters

Alarm Date Range 5/1/25 to 5/31/25 | Is Locked true | Is Active true

Fire Index - Incident Type

This measure comes from the ESO Fire Index. See national performance at: https://www.eso.com/resources/fire-index/

Count of Total Incidents & Exposures

Count of Incidents

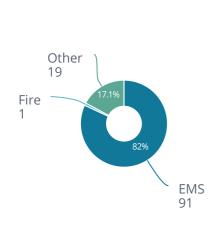
Additional Exposures 0

Aid Given/Received

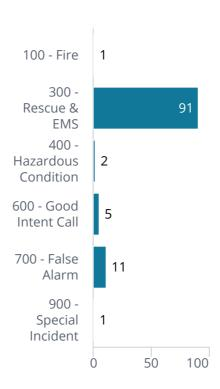
Aid Given

Aid Received 0

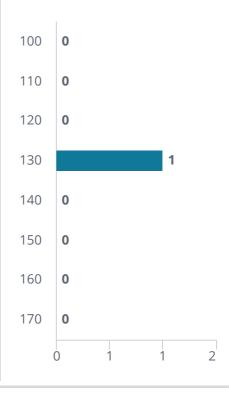
EMS/Fire Incident Breakdown



Count of Incidents by Incident T...



Count of Fire Incidents by Type



2024 Fire Index - Incident Types Jun 6, 2025 12:57:06 PM Fire Incidents

Filter statement

Filters Alarm Date Range 5/1/25 to 5/31/25 | Is Locked true | Is Active true

Incident Details

Incident Number	Time in Alarm DateTime	Incident Type Group	Incident Type Code
LC202500473	05/01/2025 04:32:40	300 - Rescue & EMS	321
LC202500474	05/01/2025 06:27:35	300 - Rescue & EMS	311
LC202500475	05/01/2025 08:00:46	300 - Rescue & EMS	322
LC202500476	05/01/2025 12:33:29	700 - False Alarm	745
LC202500477	05/01/2025 15:35:28	300 - Rescue & EMS	311
LC202500478	05/01/2025 16:38:51	300 - Rescue & EMS	322
LC202500479	05/02/2025 13:58:04	700 - False Alarm	745
LC202500480	05/02/2025 14:51:52	300 - Rescue & EMS	311
LC202500481	05/03/2025 10:06:17	300 - Rescue & EMS	311
LC202500482	05/03/2025 17:29:34	300 - Rescue & EMS	311
LC202500483	05/04/2025 00:42:22	300 - Rescue & EMS	311
LC202500484	05/04/2025 04:55:46	300 - Rescue & EMS	311
LC202500485	05/04/2025 19:56:37	300 - Rescue & EMS	311
	05/05/0005 05 40 00	000 0 0 5000	~4.4