TOWN OF JOHNSTOWN
2022 F-600 CHASSIS
TRUCK AS SPEC'D BELOW-----\$ 51,340.00
OJ WATSON UPFIT--BSR214-1--\$ 60,722.00

COMPLETE VEHICLE PRICE = \$ 112,062.00

John Wieneke Commercial Account Manger Spradley Barr Greeley 970-506-3621 jwieneke@sbgford.com State Award 166122 Arapahoe Award RFP-19-48

2021 F-600 Chassis 4x4 SD Regular Cab 145" WB DRW XL (F6L)

Price Level: 115



Client Proposal

Prepared by: John Wieneke

Office: 970-506-3621

Email: jwieneke@sbgford.com

Date: 03/23/2021



Office: 970-506-3621



03/23/2021

SPRADLEY BARR GREELEY | 4901 29th Street Greeley Colorado | 80634

2021 F-600 Chassis 4x4 SD Regular Cab 145" WB DRW XL (F6L)

Price Level: 115

As Configured Vehicle

Code **Description**

Base Vehicle

F₆L Base Vehicle Price (F6L)

Packages

680A Order Code 680A

Includes:

Transmission: TorqShift 10-Speed Automatic Includes neutral idle and selectable drive modes: normal, tow/haul, eco, deep sand/snow and slippery.

- Limited Slip w/4.88 Axle Ratio - GVWR: 22,000 lbs Payload Package - Wheels: 19.5" x 6.75" Argent Painted Steel - HD Vinyl 40/20/40 Split Bench Seat

Include's center armrest, cupholder and driver's side manual lumbar.

- Radio: AM/FM Stereo w/MP3 Player

Includes 4 speakers.

- SYNC Communications & Entertainment System Includes enhanced voice recognition, 911 Assist, 4.2" LCD center stack screen, AppLink, 1 smart-charging USB-C port and steering wheel audio

Powertrain

99T Engine: 6.7L 4V OHV Power Stroke V8 Turbo Diesel B20

> Includes Diesel Exhaust Fluid (DEF) tank, intelligent oil-life monitor and manual push-button engine-exhaust braking

- Dual 78-AH 750 CCA Batteries

44G Transmission: TorqShift 10-Speed Automatic

Includes neutral idle and selectable drive modes: normal, tow/haul, eco,

deep sand/snow and slippery.

X8L Limited Slip w/4.88 Axle Ratio

STDGV GVWR: 22,000 lbs Payload Package

Wheels & Tires

TGT Tires: 245/70Rx19.5 BSW Traction (6)

Spare may not be the same as road tire.

64B Wheels: 19.5" x 6.75" Argent Painted Steel

51D Spare Tire & Wheel Delete (Regional)

Only available to pool accounts for sales to Rhode Island.

Seats & Seat Trim

Α HD Vinyl 40/20/40 Split Bench Seat

Includes center armrest, cupholder and driver's side manual lumbar.



03/23/2021

2021 F-600 Chassis 4x4 SD Regular Cab 145" WB DRW XL (F6L)

Price Level: 115

As Configured Vehicle (cont'd)

Code **Description**

61J_

90L

PAINT Monotone Paint Application

145WB 145" Wheelbase

STDRD Radio: AM/FM Stereo w/MP3 Player

Includes 4 speakers.

Includes.

- SYNC Communications & Entertainment System

Includes enhanced voice recognition, 911 Assist, 4.2" LCD center stack screen, AppLink, 1 smart-charging USB-C port and steering wheel audio

6-Ton Hydraulic Jack (Regional)

Standard in Rhode Island.

Power Equipment Group

Deletes passenger side lock cylinder. Includes upgraded door-trim panel. Includes:

- Accessory Delay- Advanced Security Pack

Includes SecuriLock Passive Anti-Theft System (PATS) and inclination/intrusion sensors

Includes owner controls feature.

Power Front Side Windows

Includes 1-touch up/down driver/passenger window.

Power Locks

- Remote Keyless Entry

473 Snow Plow Prep Package

> Includes pre-selected springs (see Order Guide Supplemental Reference for springs/FGAWR of specific vehicle configurations). Note 1: Restrictions apply; see Supplemental Reference or Body Builders Layout Book for details. Note 2: Also allows for the attachment of a winch.

Includes:

- 332 Amp Alternators

41H **Engine Block Heater**

Transfer Case Skid Plates 41P

98R Operator Commanded Regeneration

67A 332 Amp Alternators

Folding Trailer Tow Mirrors w/Power Heated Glass 54K

Includes manual telescoping, heated convex spotter mirror and integrated

clearance lamps/turn signals

63A Utility Lighting System

Includes LED side-mirror spotlights.

52B **Trailer Brake Controller**

Prices and content availability as shown are subject to change and should be treated as estimates only. Actual base vehicle, package and option pricing may vary from this estimate because of special local pricing, availability or pricing adjustments not reflected in the dealer's computer system. See salesperson for the most current information.



Z1_01

03/23/2021

2021 F-600 Chassis 4x4 SD Regular Cab 145" WB DRW XL (F6L)

Price Level: 115

As	Configured	Vehicle	(cont'd)
_			

Code	Description
	Includes smart trailer tow connector. Verified to be compatible with electronic actuated drum brakes only.
59H	Center High-Mounted Stop Lamp (CHMSL)
872	Rear View Camera & Prep Kit
	Pre-installed content includes cab wiring and frame wiring to the rear most cross member. Upfitters kit includes camera with mounting bracket, 20' jumper wire and camera mounting/aiming instructions.
153	Front License Plate Bracket
	Standard in states requiring 2 license plates and optional to all others.
43C	110V/400W Outlet
	Includes 1 in-dash mounted outlet.
76C	Exterior Backup Alarm (Pre-Installed) Custom accessory.
Fleet Options	
525	Steering Wheel-Mounted Cruise Control (LPO)
	Requires valid FIN code.
942	Daytime Running Lamps (DRL) (LPO)
	Requires valid FIN code.
	The non-controllable 942 Daytime Running Lamps (DRL) replace the standard Daytime Running Lamps (DRL) on/off cluster controllable.
Emissions	
425	50-State Emissions System
Interior Color	
AS_01	Medium Earth Gray
Exterior Color	

Prices and content availability as shown are subject to change and should be treated as estimates only. Actual base vehicle, package and option pricing may vary from this estimate because of special local pricing, availability or pricing adjustments not reflected in the dealer's computer system. See salesperson for the most current information.

Oxford White



Ford

Prepared by: John Wieneke 03/23/2021

2021 F-600 Chassis 4x4 SD Regular Cab 145" WB DRW XL (F6L)

Price Level: 115

Selected Equip & Specs

Dimensions

• Exterior length: 230.7" • Cab to axle: 60.0" • Exterior width: 80.0" • Wheelbase: 145.0" • Front track: 74.8" • Rear track: 74.0" • Turning radius: 21.2' • Rear tire outside width: 93.9" • Front legroom: 43.9" • Front headroom: 40.8" • Front hiproom: 62.5" • Front shoulder room: 66.7" • Passenger volume: 64.6cu.ft. • Cargo volume: 11.6cu.ft. • Maximum cargo volume: 11.6cu.ft.

Powertrain

* Powerstroke 330hp 6.7L OHV 32 valve intercooled turbo V-8 engine with diesel direct injection * Recommended fuel: diesel • federal • TorqShift 10 speed automatic transmission with overdrive • Part-time • Limited slip differential • Fuel Economy Cty: N/A • Fuel Economy Highway: N/A • Transmission PTO provision

Suspension/Handling

• Front Mono-beam non-independent suspension with anti-roll bar, HD shocks • Rear DANA M300 rigid axle leaf spring suspension with anti-roll bar, HD shocks • Firm ride Suspension • Hydraulic power-assist re-circulating ball Steering • Front and rear 19.5 x 6.75 argent steel wheels * LT245/70SR19.5 GBSW AT front and rear tires • Dual rear wheels

Body Exterior

• 2 doors * Driver and passenger power remote heated, manual folding door mirrors with turn signal indicator * Turn signal indicator in mirrors • Black door mirrors • Black bumpers • Trailer harness • Clearcoat paint • Front and rear 19.5 x 6.75 wheels • 2 front tow hook(s)

Convenience

• Manual air conditioning with air filter * Cruise control with steering wheel controls * Power front windows * Driver and passenger 1-touch up * Driver and passenger 1-touch down * Remote power door locks with 2 stage unlock and illuminated entry • Manual tilt steering wheel • Manual telescopic steering wheel • Day-night rearview mirror • FordPass Connect 4G internet access • Emergency SOS • Wireless phone connectivity • AppLink smart device integration • 2 1st row LCD monitors • Front cupholders • Passenger visor mirror * Driver and passenger door bins • Upfitter switches

Seats and Trim

• Seating capacity of 3 • Front 40-20-40 split-bench seat • 4-way driver seat adjustment • Manual driver lumbar support • 4-way passenger seat adjustment • Centre front armrest

Entertainment Features

• AM/FM stereo radio • SYNC external memory control • Steering wheel mounted radio controls • 4 speakers • Streaming audio • Fixed antenna

Lighting, Visibility and Instrumentation

• Halogen aero-composite headlights • Delay-off headlights • Fully automatic headlights • Variable intermittent front windshield wipers • Light tinted windows • Front reading lights • Tachometer • Compass • Outside temperature display * Camera(s) - rear • Trip computer • Trip odometer



Price Level: 115

Selected Equip & Specs (cont'd)

Safety and Security

• 4-wheel ABS brakes • Brake assist • 4-wheel disc brakes • Driveline traction control • Dual front impact airbag supplemental restraint system with passenger cancel • Dual seat mounted side impact airbag supplemental restraint system • Safety Canopy System curtain 1st row overhead airbag supplemental restraint system * Remote activated perimeter/approach lighting * Power remote door locks with 2 stage unlock and panic alarm * Security system with SecuriLock immobilizer * MyKey restricted driving mode • Manually adjustable front head restraints

Dimensions

General Weights			
* Curb	7,967 lbs.	GVWR	22,000 lbs.
* Payload	14,030 lbs.		
Front Weights			
Front GAWR	7,500 lbs.	* Front curb weight	4,748 lbs.
Front axle capacity	7,500 lbs.	Front spring rating	7,500 lbs.
Rear Weights			
Rear GAWR	15,500 lbs.	* Rear curb weight	3,218 lbs.
Rear axle capacity	15,500 lbs.	Rear spring rating	15,500 lbs.
Trailering Type			
Harness	Yes	* Brake controller	Yes
Trailer sway control	Yes		
General Trailering			
* 5th-wheel towing capacity	34200 lbs.	* Gooseneck towing capacity	34200 lbs.
* 5th-wheel towing capacity Towing capacity		* Gooseneck towing capacity * GCWR	
Towing capacity	18500 lbs.		
Towing capacity Fuel Tank type	18500 lbs.		
Towing capacity Fuel Tank type Capacity	18500 lbs. 40 gal.		43000 lbs.
Towing capacity Fuel Tank type Capacity Interior cargo	18500 lbs. 40 gal.	* GCWR	43000 lbs.
Towing capacity Fuel Tank type Capacity Interior cargo Cargo volume	18500 lbs. 40 gal. 11.6 cu.ft.	* GCWR	43000 lbs. 11.6 cu.ft.
Towing capacity Fuel Tank type Capacity Interior cargo Cargo volume Rear Frame	18500 lbs. 40 gal. 11.6 cu.ft.	* GCWR Maximum cargo volume	43000 lbs. 11.6 cu.ft.
Towing capacity Fuel Tank type Capacity Interior cargo Cargo volume Rear Frame Height loaded	18500 lbs. 40 gal. 11.6 cu.ft.	* GCWR Maximum cargo volume	43000 lbs. 11.6 cu.ft.
Towing capacity Fuel Tank type Capacity Interior cargo Cargo volume Rear Frame Height loaded Powertrain	18500 lbs. 40 gal. 11.6 cu.ft.	* GCWR Maximum cargo volume	

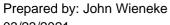
Prices and content availability as shown are subject to change and should be treated as estimates only. Actual base vehicle, package and option pricing may vary from this estimate because of special local pricing, availability or pricing adjustments not reflected in the dealer's computer system. See salesperson for the most current information.



Price Level: 115

elected Equip & Specs (cont'd) *Ignition Compression	* Injection Diesel direct injection
*Liters 6.7L	Orientation Longitudinal
* Recommended fuel Diesel	* Valves per cylinder 4
Valvetrain OHV	* Forced induction Intercooled turbo
Engine Spec	
*Bore 3.90"	* Compression ratio 15.8:1
* Displacement 406 cu.in.	* Stroke 4.25"
Engine Power	
SAEJ1349 AUG2004 compliant Yes	*Output 330 HP @ 2,600 RPM
*Torque 825 ftlb @ 2,000 RPM	
Alternator	
* Type Dual	* Amps 332
Battery	
Amp hours	Cold cranking amps 750
Run down protection Yes	* Type Dual
Engine Extras	
* Block heater Yes	
Transmission	
Electronic control Yes	Lock-up Yes
Overdrive Yes	Speed 10
Type Automatic	
Transmission Gear Ratios	0.005
1st 4.696 3rd 2.146	2nd 2.985 4th 1.769
5th 2.140	6th 1.275
7th	8th 0.854
9th 0.689	10th 0.616
Reverse Gear ratios 4.866	
Transmission Extras	0.1.401%
Driver selectable mode Yes Oil cooler Regular duty	Sequential shift control SelectShift PTO provision Yes
ů ,	1 10 provision
Drive Type 4wd type Part-time	Type Four-wheel
Drive Feature	.,,po dai wildai
Dilve i Ealuie	





03/23/2021

2021 F-600 Chassis 4x4 SD Regular Cab 145" WB DRW XL (F6L)

Price Level: 115

Selected Equip & Specs (cont'd) Limited slip differential Mechanical Power take-off provision Yes Transfer case shift Electronic	Traction control Driveline Locking hub control Auto
Drive Axle	
Ratio 4.88	
Exhaust	
Material Stainless steel	System type Single
Emissions	
CARB Federal	
fuel Economy	
* Fuel type Diesel	
Engine Retarder	
*Type Yes	
Driveability	
Brakes	
ABS 4-wheel Type 4-wheel disc	ABS channels 3 Vented discs Front and rear
Brake Assistance	
Brake assist Yes	
Suspension Control	
Ride Firm	
Front Suspension	
Independence Mono-beam non-independent	Anti-roll bar Regular
Front Spring	
Type Coil	Grade HD
Front Shocks	
Type HD	
Rear Suspension	
Independence DANA M300 rigid axle Anti-roll bar Regular	Type Leaf
Rear Spring	
TypeLeaf	Grade HD
Rear Shocks	
Type HD	

Prices and content availability as shown are subject to change and should be treated as estimates only. Actual base vehicle, package and option pricing may vary from this estimate because of special local pricing, availability or pricing adjustments not reflected in the dealer's computer system. See salesperson for the most current information.



Price Level: 115

Selected	Equip &	& Specs	(conta)	
_				

Steering Activation Hydraulic power-assist	Type Re-circulating ball
Steering Specs # of wheels 2	
Exterior	
Front Wheels	
Diameter 19.5"	Width 6.75"
Rear Wheels	
Diameter 19.5" Dual Yes	Width 6.75"
Front and Rear Wheels	
Appearance Argent	Material Steel
Front Tires	
Aspect 70 Sidewalls BSW *Tread AT	Diameter 19.5" Speed S Type LT
Width 245mm	LT load rating G
	Li load rating
Rear Tires	Diameter 19.5"
Aspect 70 Sidewalls BSW	Speed S
* Tread AT	Type LT
Width 245mm	LT load rating G
Wheels	
Front track 74.8" Turning radius 21.2' Rear tire outside width 93.9"	Rear track 74.0" Wheelbase 145.0"
Body Features	
* Front license plate bracket Yes	Front splash guards Yes
* Skid plate(s) 1	Body material Aluminum
Side impact beams Yes	Front tow hook(s)
Body Doors	
Door count 2	
Exterior Dimensions	
Length 230.7" Cab to axle 60.0"	Body width 80.0" Axle to end of frame 47.2"

Prices and content availability as shown are subject to change and should be treated as estimates only. Actual base vehicle, package and option pricing may vary from this estimate because of special local pricing, availability or pricing adjustments not reflected in the dealer's computer system. See salesperson for the most current information.



03/23/2021

2021 F-600 Chassis 4x4 SD Regular Cab 145" WB DRW XL (F6L)

Price Level: 115

Selected Equip & Spe Frame section modulus Frame rail width Cab to end of frame		Frame yield strength (psi) Front bumper to Front axle Front bumper to back of cab	38.3"
Safety			
Airbags	V		0
Driver front-impact Overhead Safety Canopy row		Driver side-impact Passenger front-impact	
Passenger side-impact	Seat mounted		
Seatbelt			
Height adjustable	Front		
Security			
* Immobilizer	SecuriLock	* Panic alarm	Yes
* Restricted driving mode	MyKey		
Seating			
Passenger Capacity			
Capacity			
Front Seats			
Split	40-20-40	Type	Split-bench
Driver Seat			
Fore/aft Way direction control		Reclining Lumbar support	
Passenger seat			
Fore/aft Way direction control	Manual 4	Reclining	Manual
Front Head Restraint			
Control	Manual	Type	Adjustable
Front Armrest			
Centre	Yes		
Front Seat Trim			
Material	Vinyl	Back material	Vinyl
Convenience			

Convenience

AC And Heat Type

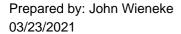
03/23/2021

2021 F-600 Chassis 4x4 SD Regular Cab 145" WB DRW XL (F6L)

Price Level: 115

Selected Equip & Specs (cont'd) Air conditioning Manual	Air filter Yes
Audio System	
Radio AM/FM stereo Seek-scan Yes	Radio grade Regular External memory control SYNC
Audio Speakers	
Speaker type Regular	Speakers 4
Audio Controls	
Steering wheel controls Yes Streaming audio Bluetooth yes	Voice activation Yes
Audio Antenna	
Type Fixed	
LCD Monitors	
1st row	Primary monitor size (inches) 4.2
Cruise Control	
* Cruise control With steering wheel controls	
Convenience Features	
* Retained accessory power Yes	12V DC power outlet 3
Emergency SOS Mobile device	Wireless phone connectivity Bluetooth
* AC power outlet 1	* Back-up alarm Yes
Smart device integration App link	Upfitter switches Yes
Door Lock Activation	
*Type Power with 2 stage unlock	* Remote Keyfob (all doors)
* Integrated key/remote Yes	
Door Locks Extra FOB Controls Remote engine start Smart device only	
Instrumentation Type Display Analog	
Instrumentation Gauges	
Tachometer Yes	Engine temperature Yes
* Turbo/supercharger boost Yes	Transmission fluid temp Yes
Engine hour meter Yes	
Instrumentation Warnings	
Oil pressure Yes	Engine temperature Yes
Battery Yes Key Yes	Lights on Yes Low fuel Yes

Prices and content availability as shown are subject to change and should be treated as estimates only. Actual base vehicle, package and option pricing may vary from this estimate because of special local pricing, availability or pricing adjustments not reflected in the dealer's computer system. See salesperson for the most current information.



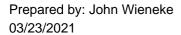




Price Level: 115

1.100 2010.1.10	
Selected Equip & Specs (cont'd) Door ajar Yes Brake fluid Yes	Service interval Yes
Instrumentation Displays	
Clock In-radio display Exterior temp Yes * Camera(s) - rear Yes	Compass Yes Systems monitor Yes
Instrumentation Feature	
Trip computer Yes	Trip odometer Yes
	The dometer
Steering Wheel Type Material Urethane Telescoping Manual	Tilting Manual
Front Side Windows	
* Window 1st row activation Power	
Window Features	
*1-touch down Driver and passenger	* 1-touch up Driver and passenger
Tinted Light	3
Front Windshield	
Wiper Variable intermittent	
Rear Windshield Window Fixed	
Interior	
Passenger Visor	
Mirror Yes	
Rear View Mirror	
Day-night Yes	
Headliner	
Coverage Full	Material Cloth
Floor Trim	
Coverage Full	Covering Vinyl/rubber
Trim Feature	
Gear shifter material Urethane	Interior accents Chrome
Lighting	
Dome light type Fade	Front reading Yes

Prices and content availability as shown are subject to change and should be treated as estimates only. Actual base vehicle, package and option pricing may vary from this estimate because of special local pricing, availability or pricing adjustments not reflected in the dealer's computer system. See salesperson for the most current information.







Price Level: 115

Selected Equip & Specs (cont'd)

Storage

* Driver door bin	Yes
Glove box	Locking
Illuminated Dashboard	
Legroom	
Front	43.9"
Headroom	
Front	40.8"
Hip Room	
Front	62.5"
Shoulder Room	
Front	66.7"
Interior Volume	
Passenger volume	64.6 cu.ft.

Front Beverage holder(s)	Yes
* Passenger door bin	Yes
Instrument panel	Covered bin



03/23/2021

SPRADLEY BARR GREELEY | 4901 29th Street Greeley Colorado | 80634

2021 F-600 Chassis 4x4 SD Regular Cab 145" WB DRW XL (F6L)

Price Level: 115

Warranty

Standard Warranty

Basic			
Distance	36,000 miles	Months	36 months
Powertrain			
Distance	60,000 miles	Months	60 months
Corrosion Perforation			
Distance	Unlimited miles	Months	60 months
Roadside Assistance			
Distance	60,000 miles	Months	60 months

Additional Warranty

Diesel Engine

100,000 miles 60 months Distance