


PROPOSED DRIVE UP STALLS 1" = 10'

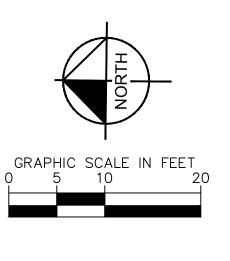


KEY MAP 1" = 150'

CONSTRUCTION NOTES

$\left(1\right)$	REMOVE EXISTING STRIPING AND DRIVE UP SIGN
2	PROTECT IN PLACE EXISTING DRIVE UP BEACON.
4	INSTALL CROSSWALK PER DETAILS SHEET.
5	INSTALL STOP BAR AND MARKING PER DETAILS S
6	INSTALL STOP SIGN PER DETAILS SHEET.
$\overline{7}$	PROTECT IN PLACE EXISTING CURB RAMP.
8	INSTALL DRIVE UP STRIPING AND SIGNAGE PER D SHEET.
(9)	INSTALL DRIVE UP BEACON PER DETAILS SHEET.
(10)	INSTALL STANCHION SIGN AND BASE PER DETAIL
(11)	REMOVE AND RELOCATE EXISTING CART CORRAL CONTRACTOR TO COORDINATE RELOCATION WIT
(17)	PROTECT IN PLACE EXISTING LANDSCAPE ISLAND
(18)	INSTALL WHEEL STOP PER DETAILS SHEET.

(18) INSTALL WHELE STOLFT ENDETAILS SHEET.
 (19) PROTECT IN PLACE EXISTING STORM DRAIN INLET.







SHEET.

R DETAILS

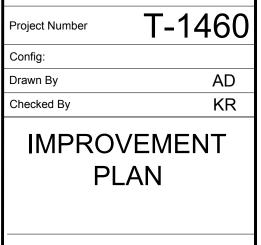
AILS SHEET. RALS. VITH TARGET. NDS.



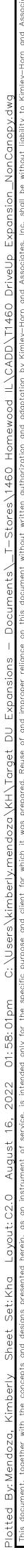


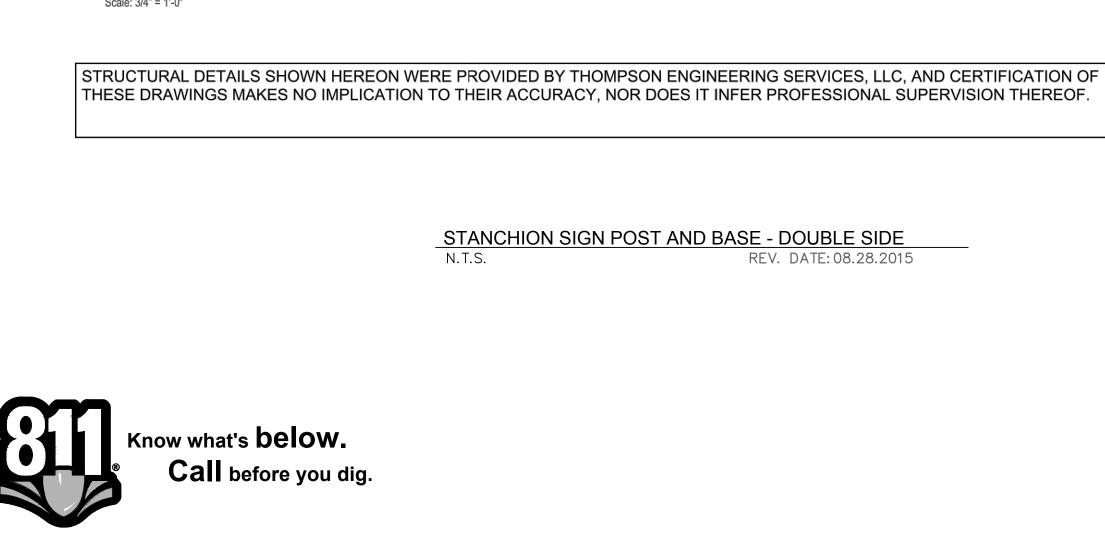




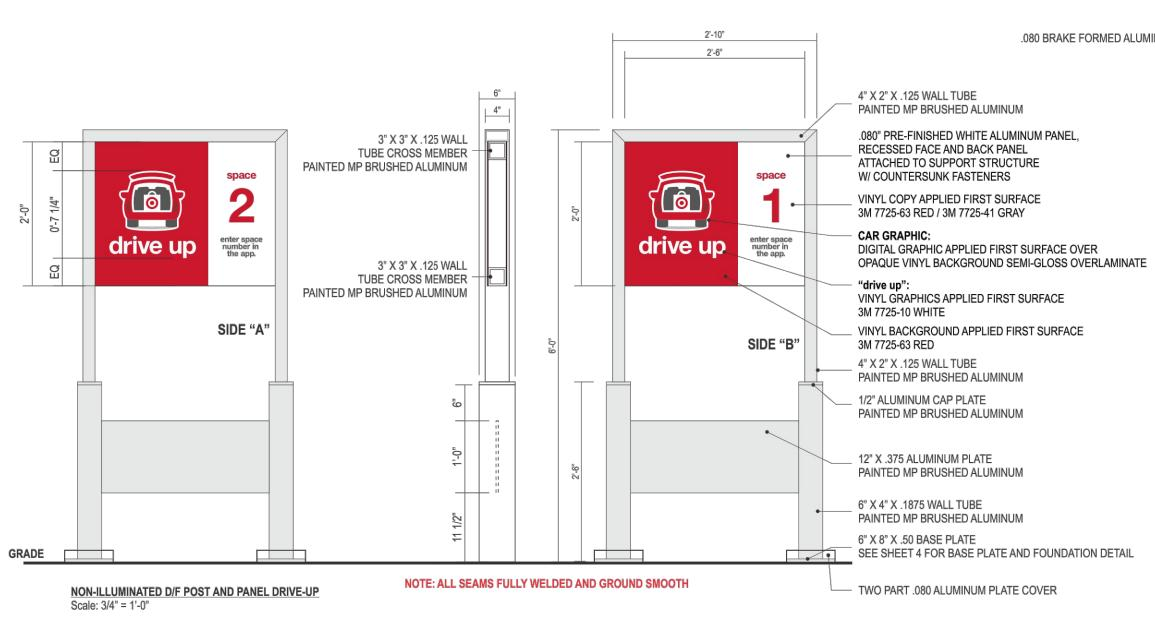


C1.0





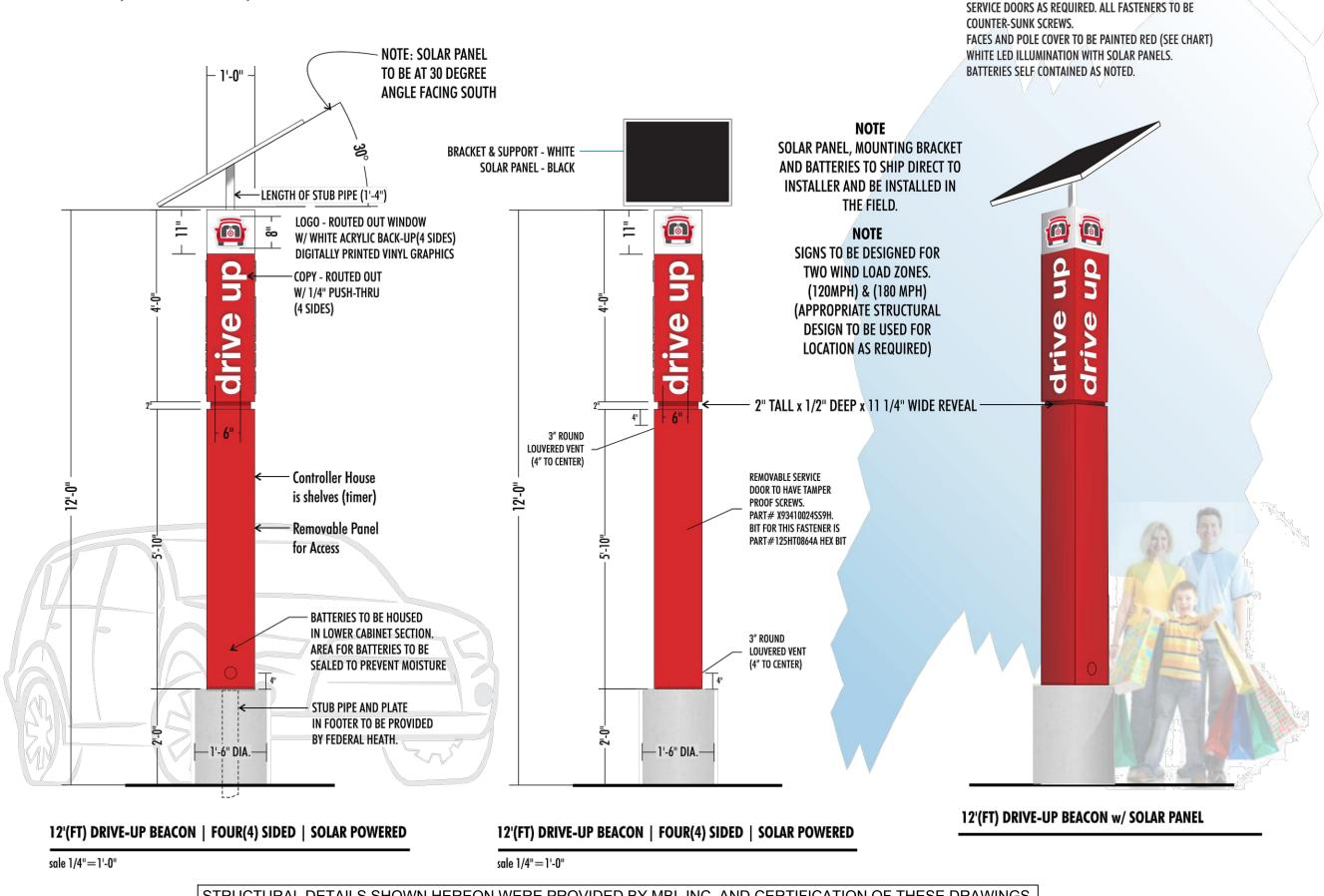
STANCHION SIGN POST AND BASE - DOUBLE SIDE REV. DATE: 08.28.2015



8" 4" 2"

N.T.S.





MATERIAL FINISH COLORS

Target Red II R139422 AKZO (FULL GLOSS)

Cabinets

 AKZO
 7328 WHITE
 CLEAR

 100% WHITE
 Acrylic
 Acrylic

 (FULL GLOSS)
 W/ DIFFUSER

 Header/Supports
 Logo Face
 Push-Thru Copy

DESCRIPTION OF WORK

WHITE VINYL AND DIFFUSER 2ND SURFACE.

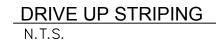
MANUFACTURE AND INSTALL BEACON SIGN AS SHOWN AND NOTED

.125" ALUM SKIN & FRAME . COPY TO BE ROUT-OUT WITH 1/4" PUSH THRU.

PUSH THRU IS 1/2" SHOULDER-CUT CLEAR ACRYLIC W/ FIRST SURFACE

TOP (LOGO) IS 7328 WHITE ACRYLIC VINYL GRAPHICS FIRST SURFACE.

NOTE: -FOR SOUTHERN SOLAR ZONES SIGNS TO HAVE 70 WATT SOLAR PANEL (DIMENSIONS 2'3" X 2'6"). -FOR NORTHERN SOLAR ZONES SIGNS TO HAVE 100 WATT SOLAR PANEL (DIMENSIONS 2'3" X 3'6").



JOINING TABS

.080 BRAKE FORMED ALUMINUM —

TWO PART PLATE COVER Scale: Not to Scale

CAR LOGO COLORS

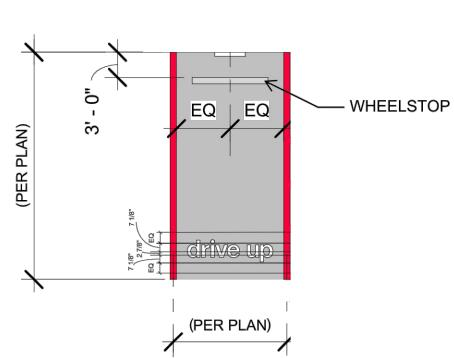
 Target Red
 DARK RED
 DARK GRAY

 PMS 186
 PMS 188
 PMS 425

REV. DATE: 08.28.2015

NOTES:

- PARKING" TEMPLATES SEE PLAN VIEW DIMENSIONS FOR EXACT LAYOUT OF SITE REFER TO C1.0 FOR EXACT DIMENSIONS 4.
- ALL RED STRIPING IS 6" WIDE TARGET TO PROVIDE GC WITH "drive up" AND "NO
- (PER PLAN) ______



STRUCTURAL DETAILS SHOWN HEREON WERE PROVIDED BY MBI, INC, AND CERTIFICATION OF THESE DRAWINGS MAKES NO IMPLICATION TO THEIR ACCURACY, NOR DOES IT INFER PROFESSIONAL SUPERVISION THEREOF.

SOLAR DRIVE UP BEACON

REV. DATE: 08.28.2015

