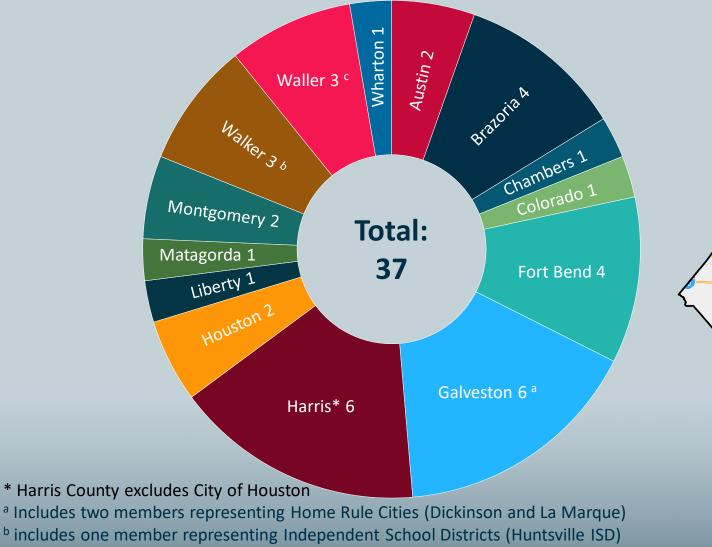
## **H-GAC Service To The Region**

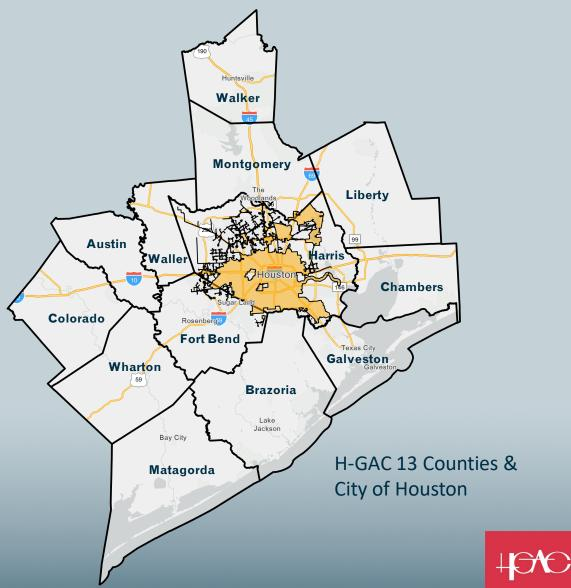
Chuck Wemple – August 2023



### **H-GAC Board Members**



<sup>c</sup> Includes two members representing General Law Cities (Pattison and Waller)



## **H-GAC Advisory Committee Representation**

- City of Houston is eligible to appoint up to 38 appointees to Board advisory Committees including:
  - Criminal Justice Advisory Committee
  - National Resources Advisory Committee
  - Regional Air Quality Planning Advisory Committee
  - Regional Homeland Security Coordinating Council
  - Regional Flood Management Council
  - Solid Waste Management Committee



### H-GAC – Funding to Communities

- Direct Services
  - individuals based on eligibility
- Competitive Grants
  - submit applications for scoring, committee work
- Allocations
  - disaster recovery methods of distribution
- Regional Work studies and plans, 9-1-1





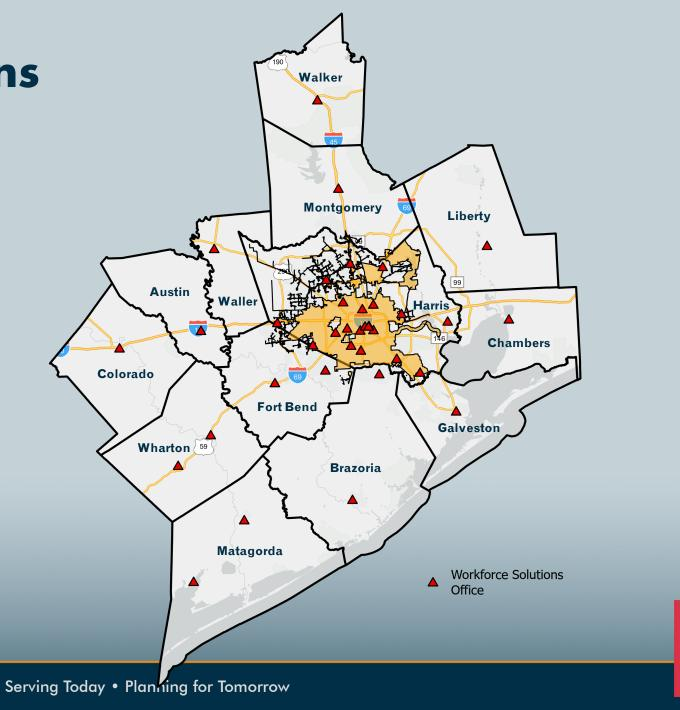
## **Direct Services**



h-gac.com

### Workforce Solutions Offices (2022)

Out of 37 Workforce Solutions Offices, 18 are located inside Houston City limits



### Workforce Services (2018-2022)

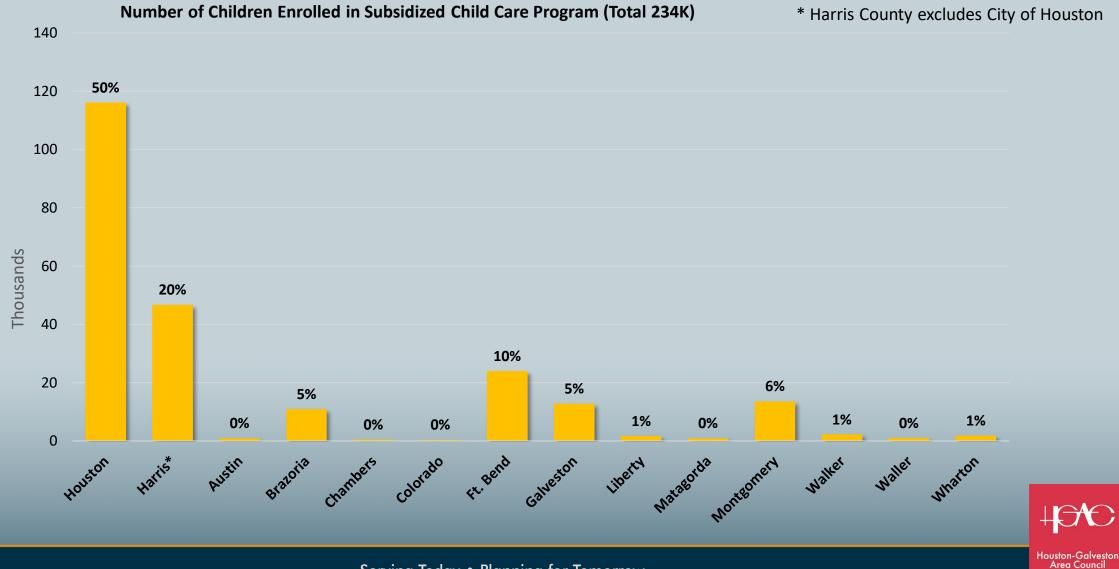
Number of People Enrolled in Employment Services and Adult Education (total: 1.9M)



h-gac.com

Serving Today • Planning for Tomorrow

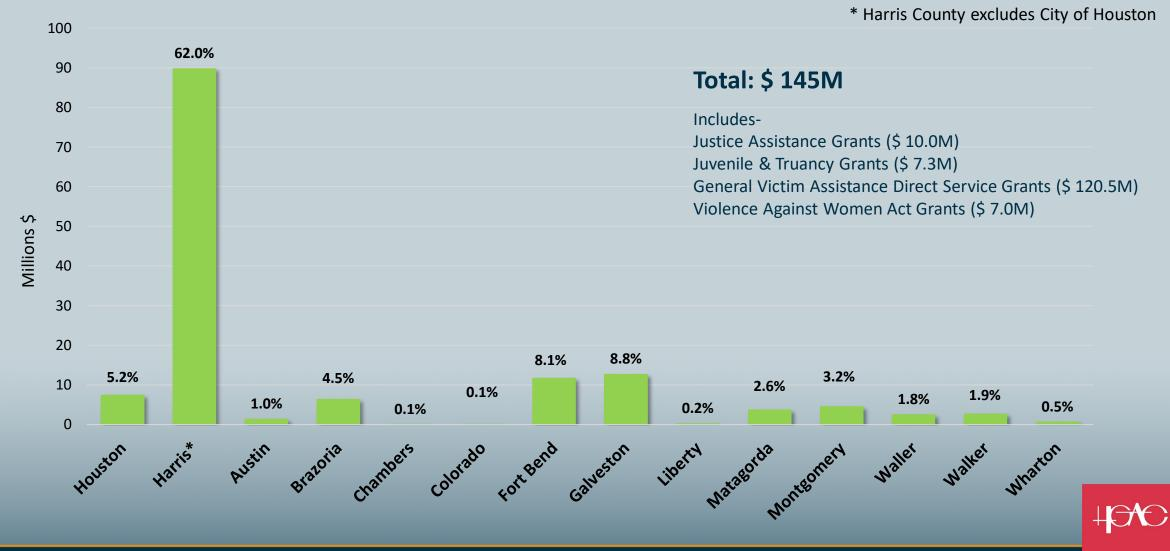
### Subsidized Child Care Services (2018-2022)



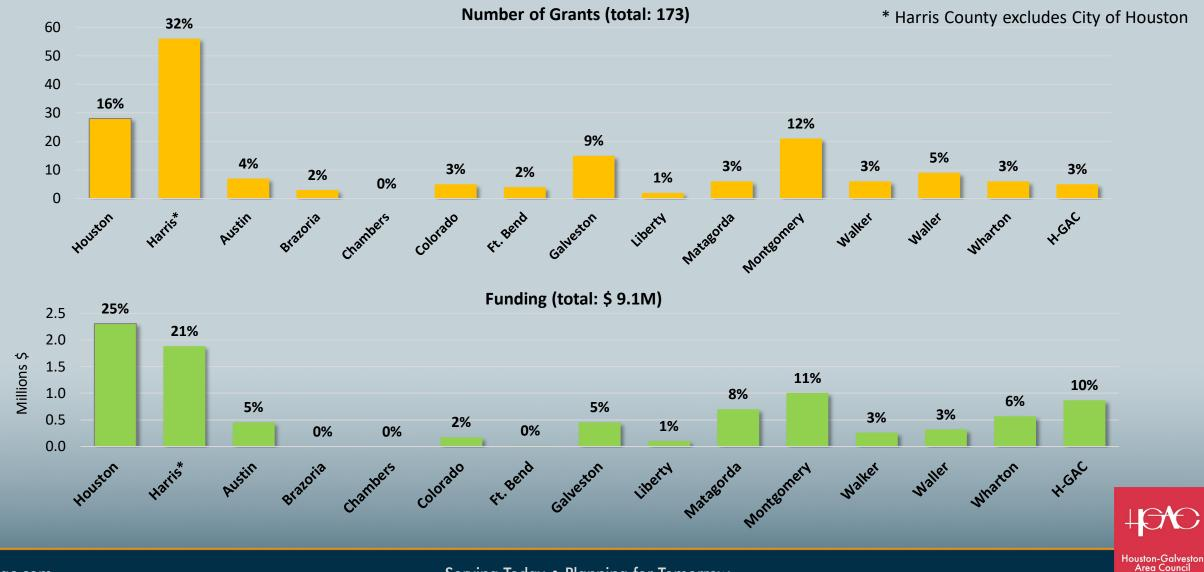
## **Competitive Awards**



### Criminal Justice Planning Grants (2018-2021)

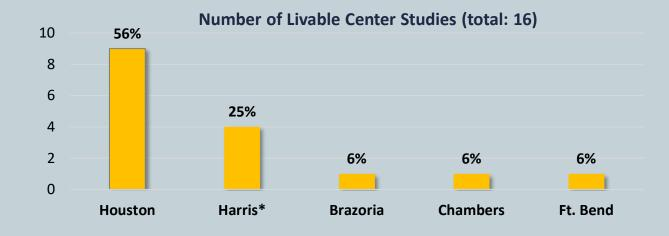


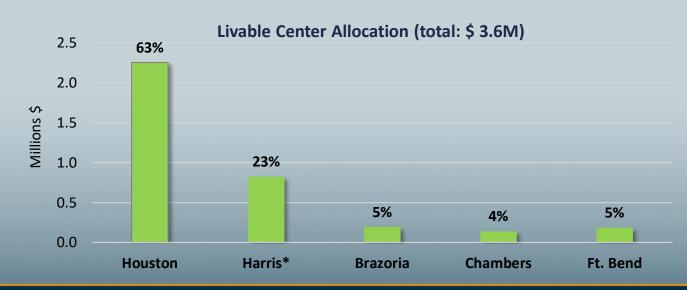
### Homeland Security Grants (2018-2022)



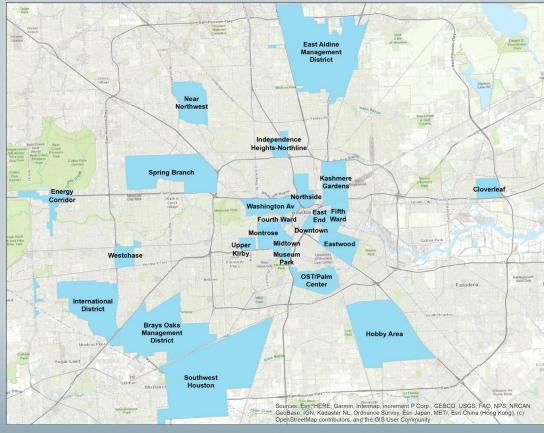
### Livable Center Studies (2018-2023)

\* Harris County excludes City of Houston





#### **Livable Center Studies in Houston**





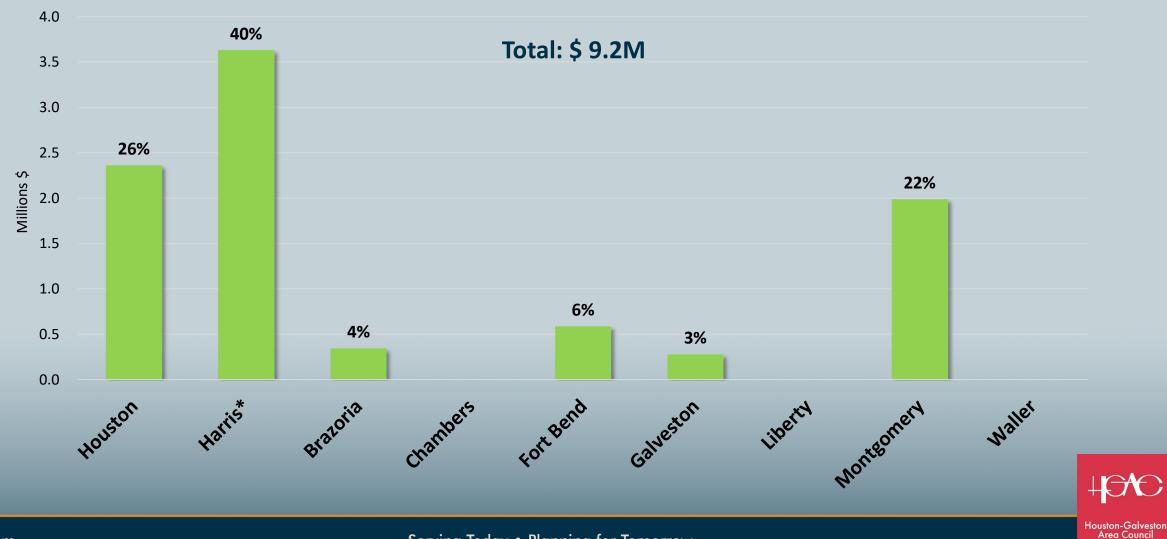
h-gac.com

### Solid Waste Grants (2019-2023)

\* Harris County excludes City of Houston Number of Solid Waste Grants (total: 57) 10 14% 14% 8 12% 11% 6 9% 9% 7% 7% 4 5% 5% 4% 4% 2 0% 0% 0 Bratoria Ft. Bend Matagorda whaton Houston Harris\* Chambers colorado Montgomery Walker Austin Liberty Waller Galveston Solid Waste Grant Funding (total: \$2.6M) 600 19% 500 16% 16% ŝ 400 Thousands 9% 300 8% 7% 6% 200 5% 4% 4% 3% 2% 100 0% 0% 0 Ft. Bend Houston colorado Matagorda Nontsomery Harris Harris Austin Bratoria Chambers Liberty Walker Walter whaton Galveston

### Clean Vehicles Program Grant Funds (2018-2022)

\* Harris County excludes City of Houston



## Allocations

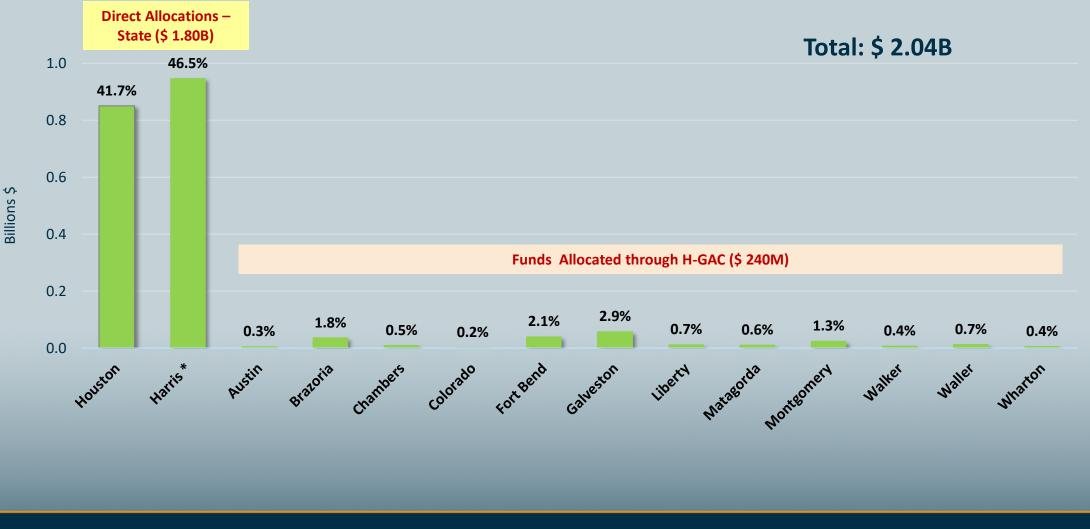


### Harvey Allocation Round One (GLO)

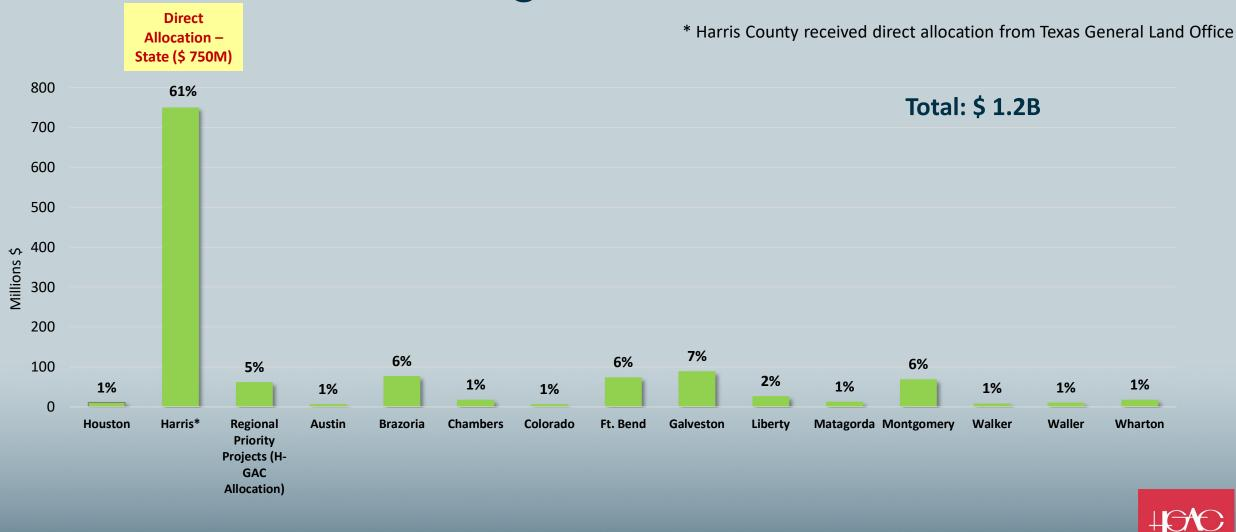
(includes Housing Buyouts & Infrastructure Programs)

\* Harris County excludes City of Houston

**HGM** 



### 2020 Community Development Block Grant Mitigation Funds



## Transportation



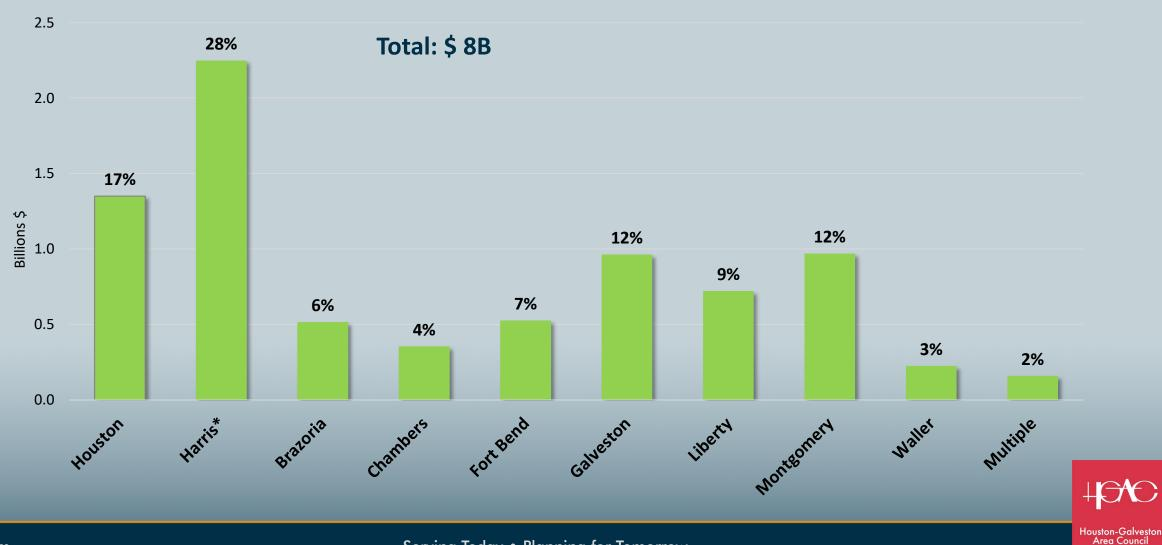
### **Transportation Policy Council**

- Total Seats 28
  - Houston 3
  - Harris County (excluding Houston) 4



# Transportation Improvement Program (2017-2022)

\* Harris County excludes City of Houston



## **Transportation Activities**

#### 13-County COG Region

• Regionally Coordinated Transportation Plan, 2022

#### 8-County MPO Region

- 2045 Active Transportation Plan, 2019
- Resilience and Durability to Extreme Weather Pilot Program, 2021
- Regional Goods Movement Plan, 2021-ongoing
- Foresight Panel on Environmental Effects Report Update, 2021
- Congestion Management Process, 2022
- Regional Transit Onboard Origin/Destination Survey, 2022
- 2045 Regional Transportation Plan Update
- High-Capacity Transit Task Force Report, 2019



## **Transportation Activities**

#### City of Houston

- Spring Branch Trail Study, 2020
- Southeast Houston Mobility Plan, 2019
- Southeast Harris County Mobility Plan, 2022
- Washington Avenue Corridor Study (2023 kickoff)
- TIRZ 13/Old 6<sup>th</sup> Ward Mobility Study (2023 kickoff)

#### Harris County (excluding Houston)

- Southeast Harris County Mobility Plan, 2022
- 4 Intersection Safety Audits
  - Barker Cypress @ US 290
  - Fry Rd @ US 290
  - Springwoods Village Pkwy @ IH 45
  - Aldine Mail Route Rd @ Hardy Toll Road



## **Transportation Activities**

#### Tow and Go Program

- Over the 5-year period from May 2018 through April 2023, Tow and Go has performed 163,000 "No Cost" tows. This is an average of 87 tows per day.
  - City of Houston
     151,276 Tows, \$9.5M (Started on May 1, 2018)

     Harris County
     11,644 Tows, \$0.7M (Started on August 1, 2020)



## **Additional Slides**



Houston-Galveston Area Council

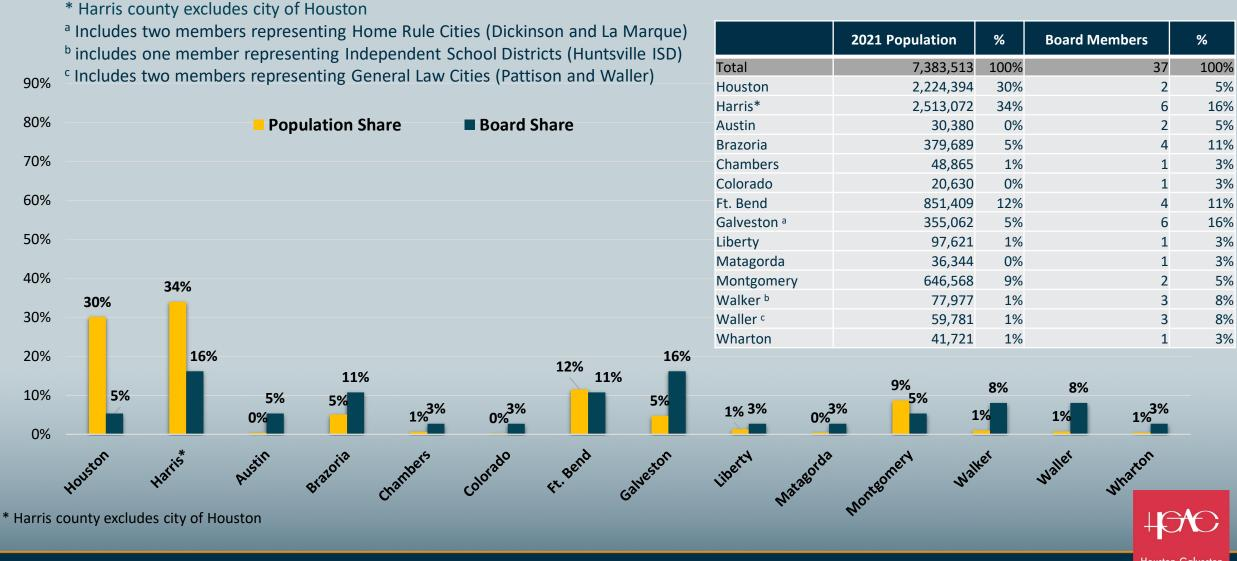
h-gac.com

### **H-GAC Advisory Committee Representation**



4**5**1

### **Population vs. Board Member Share**



### H-GACBuy Cooperative Purchasing Program (2018-2022)

