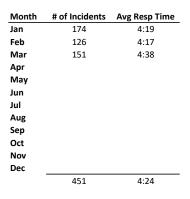
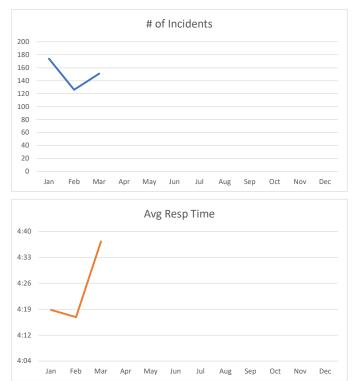


February 2024 Summary - All Cities

Call/Incident Type/Detail	Jan L 250	Feb 181	Mar 208	Total YTD 639
Abdominal Pain	0	1	1	2
Allergic Reaction	2	1	2	5
Animal Bite	0	0	1	1
Assult	0	1	1	2
Automatic Aid	3	2	3	8
Automatic Aid- Apartment Fire	13	6	13	32
Automatic Aid- Building Fire	4	2	2	8
Automatic Aid- Elevator Rescue	3	1	1	5
Automatic Aid- Entrapment MVC	1	3	1	5
Automatic Aid- Gas Leak	1	1	2	4
Automatic Aid- High Rise Fire	0	2	1	3
Back Pain	0	0	2	2
Carbon Monoxide Detector With Symptoms	0	1	0	1
Carbon Monoxide Detector No Symptoms	2	3	3	8
Cardiac/Respiratory Arrest	1	1	0	2
Check a Noxious Odor	2	1	0	3
Check for Fire	0	0	1	1
Check for the Smell of Natural Gas	2	3	6	11
Check for the Smell of Smoke	2	2	1	5
Chest Pain	3	1	4	8
Child Locked in a Vehicle Engine Not Running	0	1	0	1
Choking	1	1	2	4
Diabetic Emergency	1	2	2	5
Difficulty Breathing	9	5	8	22
Electrical Fire	0	0	1	1
Elevator Rescue	1	0	0	1
Entrapment- Non MVC	0	0	1	1
Fall Victim	10	8	13	31
Fire Alarm Business	8	6	3	17
Fire Alarm Church or School	10	6	3	19
Fire Alarm Residence	36	28	23	87
Gas Leak	30	20	5	87
Heart Problems	8	6	4	18
Heat/Cold Exposure	1	0	4	10
Hemorrhage/Laceration	1	2	1	4
House Fire	2	0	1	3
Injured Party	4	4	4	12
	6	4 5	4	
Medical Alarm		5 15		15
Motor Vehicle Collision	23	15	21	59
Motor Vehicle Collision with Entrapment				1
Object Down in Roadway	6	1	5	12
Oven/Appliance Fire	1	0	0	1
Overdose/Poisoning		1	2	4
Possible D.O.S.	1	0	1	2
Powerlines Down Arcing/Burning	3	0	3	6
Pregnancy/ Childbirth	1	0	0	1
Psychiatric Emergency	3	6	2	11
Seizures	4	2	8	14
Service Call Non-emergency	14	16	12	42
Shooting/Stabbing	1	0	0	1
Sick Call	21	15	15	51
Smoke in Business	1	0	0	1
Smoke in Residence	1	0	1	2
Stroke	5	1	3	9
Transformer Fire	3	0	2	5
Traumatic Injury	1	3	0	4
Unconscious Party/Syncope	14	9	7	30
Unknown Medical Emergency	1	2	3	6
Vehicle Fire Wash Down	4	3	1	8



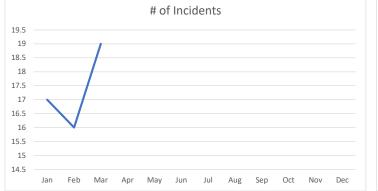
Note: Nat'l Std Fire Response Time: 6:50 Note: Nat'l Std Fire EMS Time: 6:30





February 2024 Summary - Bunker Hill

Call/Incident Type/Detail	Jan	Feb	Mar	Total YTD	Month	# of Incidents	Avg Resp Time
TOTAL	26	25	27	78	Jan	17	5:15
Assult	0	1	0	1	Feb	16	5:21
Carbon Monoxide Detector No Symptoms	0	0	1	1	Mar	19	5:30
Check for Noxious Odor	1	0	0	1	Apr		
Check for the Smell of Natural Gas	2	0	2	4	May		
Check for the Smell of Smoke	0	1	1	2	Jun		
Diabetic Emergency	0	1	0	1	Jul		
Difficulty Breathing	0	0	2	2	Aug		
Fall Victim	0	1	4	5	Sep		
Fire Alarm Business	0	1	0	1	Oct		
Fire Alarm Church or School	3	0	1	4	Nov		
Fire Alarm Residence	7	7	4	18	Dec		
Gas Leak	0	0	1	1		52	5:22
Heart Problems	1	0	0	1			
Hemorrhage/Laceration	0	1	1	2			
Injured Party	1	0	1	2			
Medical Alarm	0	0	1	1			
Motor Vehicle Collision	2	1	1	4			
Object Down in Roadway	1	0	1	2			
Psychiatric Emergency	0	1	0	1			
Seizures	1	0	0	1			
Service Call Non-emergency	2	5	3	10			
Sick Call	2	2	3	7			
Smoke in Residence	1	0	0	1			
Stroke	0	1	0	1			
Unconscious Party/Syncope	1	2	0	3			
Vehicle Fire	1	0	0	1			

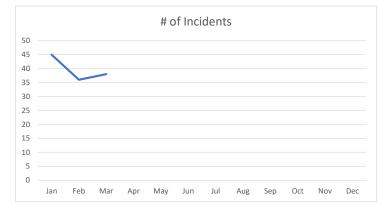


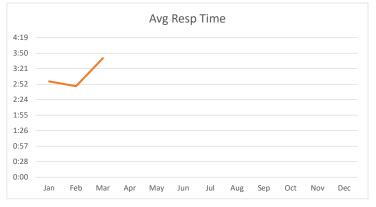




February 2024 Summary - Hedwig

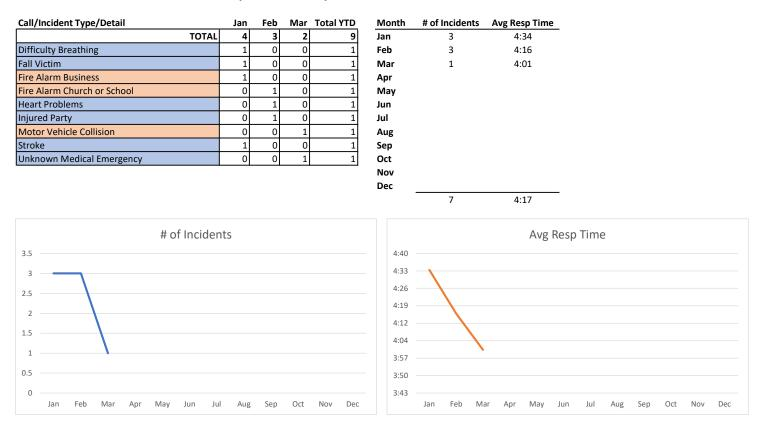
Call/Incident Type/Detail	Jan	Feb		Total YTD	Month		Avg Resp Time
TOTAL	47	39	47	133	Jan	45	2:58
Allergic Reaction	1	0	1	2	Feb	36	2:49
Animal Bite	0	0	1	1	Mar	38	3:41
Assult	0	0	1	1	Apr		
Back Pain	0	0	1	1	May		
Check for the Smell of Natural Gas	0	2	0	2	Jun		
Check for the Smell of Smoke	1	1	0	2	Jul		
Chest Pain	2	1	0	3	Aug		
Choking	0	0	2	2	Sep		
Diabetic Emergency	0	1	2	3	Oct		
Difficulty Breathing	3	0	2	5	Nov		
Elevator Rescue	1	0	0	1	Dec		
Fall Victim	2	3	1	6		119	3:09
Fire Alarm Business	4	5	3	12			
Fire Alarm Church or School	1	3	0	4			
Fire Alarm Residence	1	0	4	5			
Gas Leak	0	0	2	2			
Heart Problems	2	1	0	3			
Heat/Cold Exposure	1	0	0	1			
House Fire	0	0	1	1			
Injured Party	2	0	2	4			
Medical Alarm	1	0	2	3			
Motor Vehicle Collision	7	5	4	16			
Object Down in Roadway	0	1	1	2			
Oven/Appliance Fire	1	0	0	1			
Overdose/Poisoning	0	1	0	1			
Powerlines Down Arcing/Burning	1	0	0	1			
Psychiatric Emergency	2	5	0	7			
Seizures	0	0	2	2			
Service Call Non-emergency	0	1	3	4			
Shooting/Stabbing	1	0	0	1			
Sick Call	4	4	6	14			
Smoke in Business	1	0	0	1			
Smoke in Residence	0	0	1	1			
Transformer Fire	0	0	2	2			
Traumatic Injury	0	1	0	1			
Unconscious Party/Syncope	6	1	1	8			
Unknown Medical Emergency	0	1	0	1			
Vehicle Fire	1	2	1	4			
Wash Down	1	0	1	2			







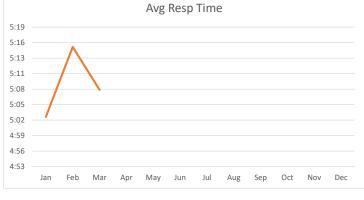
February 2024 Summary - Hilshire

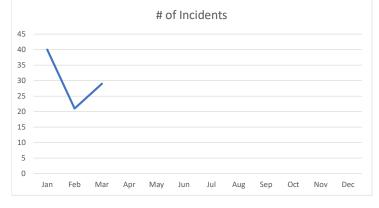




February 2024 Summary - Hunters Creek

Call/Incident Type/Detail	Jan			Total YTD	Month	# of Incidents	Avg Resp Time
тот	-		34	119	Jan	40	5:03
Carbon Monoxide Detector No Symptoms	0	1	0	1	Feb	21	5:16
Check a Noxious Odor	1	1	0	2	Mar	29	5:08
Check for Fire	0	0	1	1	Apr		
Check for the Smell of Natural Gas	0	-	1	1	May		
Check for the Smell of Smoke	1	0	0	1	Jun		
Chest Pain	1	0	1	2	Jul		
Choking	1	0	0	1	Aug		
Diabetic Emergency	1	0	0	1	Sep		
Difficulty Breathing	0	2	1	3	Oct		
Electrical Fire	0	0	1	1	Nov		
Entrapment- Non MVC	0	0	1	1	Dec		
Fall Victim	5	2	3	10		90	5:09
Fire Alarm Business	2	0	0	2			
Fire Alarm Church or School	0	1	0	1			
Fire Alarm Residence	13	13	5	31			
Heart Problems	1	2	2	5			
Injured Party	1	2	0	3			
Medical Alarm	3	1	0	4			
Motor Vehicle Collision	3	0	2	5			
Motor Vehicle Collision with Entrapment	0	0	1	1			
Object Down in Roadway	1	0	0	1			
Overdose/Poisoning	1	0	1	2			
Powerlines Down Arcing/Burning	0	0	1	1			
Psychiatric Emergency	0	0	2	2			
Seizures	1	0	1	2			
Service Call Non-emergency	5	5	3	13			
Sick Call	5	0	2	7			
Stroke	1	0	1	2			
Transformer Fire	1	0	0	1			
Traumatic Injury	0	1	0	1			
Unconscious Party/Syncope	4	1	2	7			
Unknown Medical Emergency		0	2	2			
Wash Down	0	1	0	1			






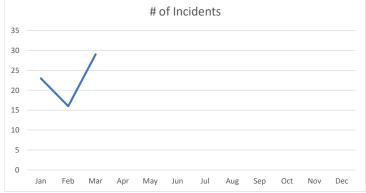


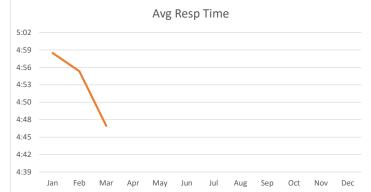


February 2024 Summary - Piney Point

Call/Incident Type/Detail	Jan	Feb	Mar	Total YTD	Month	# of Incidents	Avg Res
TOTAL	44	25	36	105	Jan	23	4:
Abdominal Pain	0	0	1	1	Feb	16	4:
Allergic Reaction	0	1	0	1	Mar	29	4:
Back Pain	0	0	1	1	Apr		
Carbon Monoxide Detector No Symptoms	0	0	1	1	May		
Cardiac/Respiratory Arrest	0	1	0	1	Jun		
Check for the Smell of Natural Gas	0	1	2	3	Jul		
Chest Pain	0	0	2	2	Aug		
Choking	0	1	0	1	Sep		
Difficulty Breathing	2	2	3	7	Oct		
Fall Victim	1	1	4	6	Nov		
Fire Alarm Church or School	5	0	1	6	Dec		
Fire Alarm Residence	13	7	7	27		68	4:
Gas Leak	3	0	0	3			
Heart Problems	0	1	1	2			
Hemorrhage/Laceration	1	0	0	1			
Medical Alarm	2	1	1	4			
Motor Vehicle Collision	1	1	2	4			
Object Down in Roadway	3	0	2	5			
Possible D.O.S.	1	0	1	2			
Powerlines Down Arcing/Burning	2	0	1	3			
Service Call Non-emergency	4	4	3	11			
Sick Call	2	1	1	4			
Stroke	2	0	2	4			
Transformer Fire	1	0	0	1			
Traumatic Injury	1	0	0	1			
Unconscious Party/Syncope	0	2	0	2			
Unknown Medical Emergency	0	1	0	1			









February 2024 Summary - Spring Valley

Call/Incident Type/Detail		Jan	Feb		Total YTD	Month		Avg Resp Time
	DTAL	49	37	36	122	Jan	46	4:17
Abdominal Pain		0	1	0	1	Feb	34	4:24
Allergic Reaction		1	0	1	2	Mar	35	4:41
Carbon Monoxide Alarm with Symptoms		0	1	0	1	Apr		
Carbon Monoxide Detector No Symptoms		2	1	1	4	May		
Cardiac/Respiratory Arrest		1	0	0	1	Jun		
Check for the Smell of Natural Gas		0	0	1	1	Jul		
Chest Pain		0	0	1	1	Aug		
Difficulty Breathing		3	1	0	4	Sep		
Fall Victim		1	1	1	3	Oct		
Fire Alarm Business		1	0	0	1	Nov		
Fire Alarm Church or School		0	1	1	2	Dec		
Fire Alarm Residence		2	1	2	5		115	4:27
Gas Leak		0	0	1	1			
Heart Problems		4	1	1	6			
Hemorrhage/Laceration		0	1	0	1			
House Fire		2	0	0	2			
Injured Party		0	1	1	2			
Medical Alarm		0	3	0	3			
Motor Vehicle Collision		10	8	11	29			
Object Down in Roadway		1	0	1	2			
Overdose/Poisoning		0	0	1	1			
Powerlines Down Arcing/Burning		0	0	1	1			
Pregnancy/ Childbirth		1	0	0	1			
Psychiatric Emergency		1	0	0	1			
Seizures		2	2	5	9			
Service Call Non-emergency		1	1	0	2			
Sick Call		8	8	3	19			
Stroke		1	0	0	1			
Transformer Fire		1	0	0	1			
Traumatic Injury		0	1	0	1			
Unconscious Party/Syncope		3	3	3	9			
Unknown Medical Emergency		1	0	0	1			
Vehicle Fire		2	1	0	3			

