Senior Center Millage Grosse Pointe Woods City Council

December 18, 2023

SEMCOG Senior Population Forecast

Data from SEMCOG 2050 Regional Forecast

SEMCOG Senior Population Forecast

1,531

2030

-7%

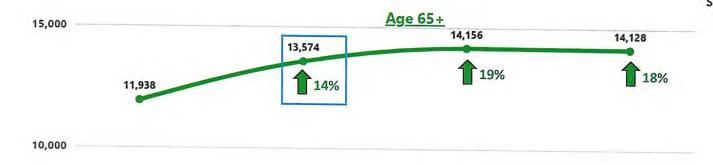
All Six Communities

1,646

2020

5,000

0



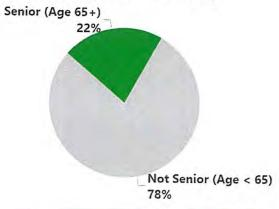
Age 85+

2,145

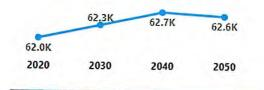
2040

30%





Total Population Forecast



Notes:

2,689

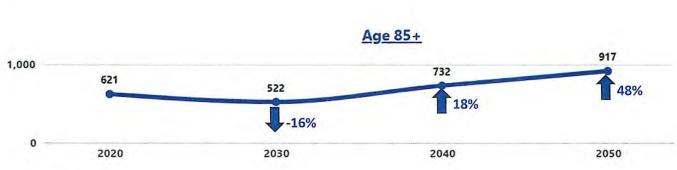
2050

63%

- Age 65+ includes Age 85+
- All percentages compared to 2020
- Data: SEMCOG 2050 Regional Forecast

SEMCOG Senior Population Forecast







Notes:

- Age 65+ includes Age 85+
- All percentages compared to 2020
- Data: SEMCOG 2050 Regional Forecast

12/12/2023

1

Perception of City Services

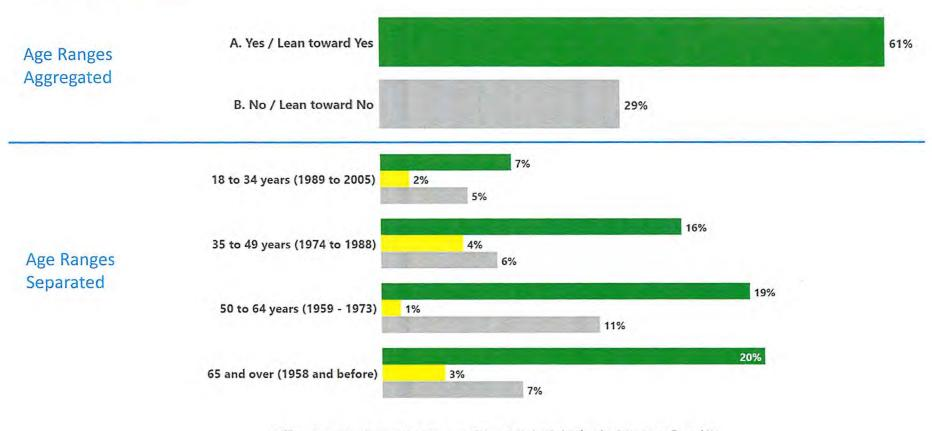
City Services Grosse Pointe Woods



Millage Vote Intention

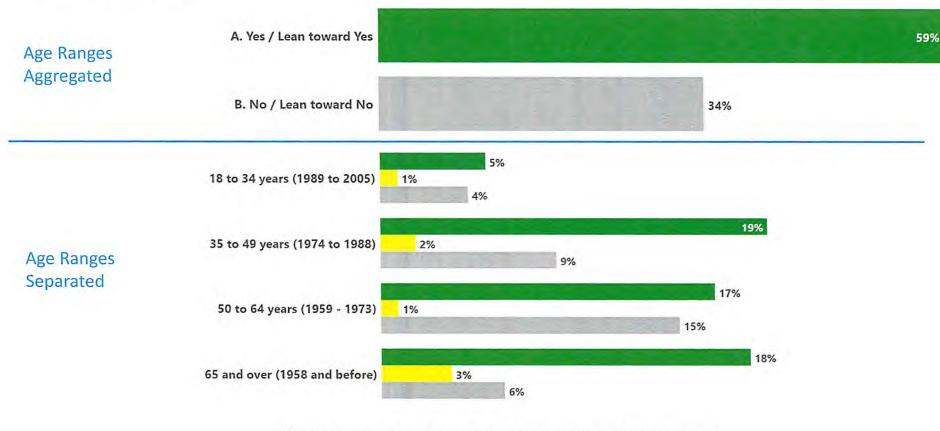
Millage Vote Intention

All Six Communities



Millage Vote Intention

Grosse Pointe Woods



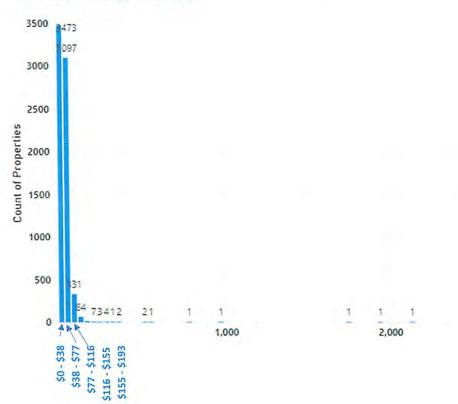
Senior Center Millage Impact

Source

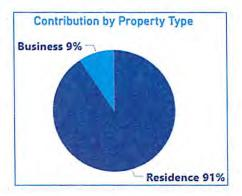
- Wayne County 2022 Apportionment
- Macomb County 2022 Apportionment
- Wayne County 2023 Property Assessment (SEV) records

Estimated Senior Millage Tax Impact

Grosse Pointe Woods



Tax	Properties	Avg
Revenue	Qty	Property Tax
324,056	7,007	46



3,000 4,000

5,000

Y C