## Garden City Police Department

Monthly CAD Incidents / Calls For Service 11 / 2024

# **Total Overall Incidents** (By Method Received)

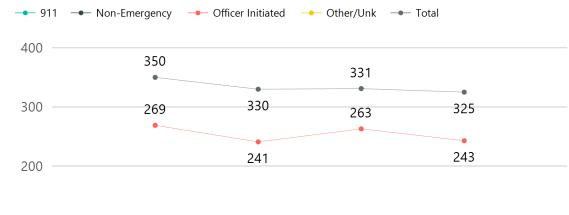
| <b>Total Overall</b> | Incidents |
|----------------------|-----------|
| (By Priority)        |           |
|                      |           |

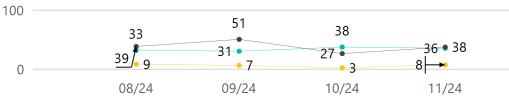
| Total             | <u>325</u> |
|-------------------|------------|
| 911               | 36         |
| Non-Emergency     | 38         |
| Officer Initiated | 243        |
| Teletype          | 1          |
| Unknown           | 7          |
|                   |            |

| Total                | <u>325</u> |
|----------------------|------------|
| 1 - Critical         | 3          |
| 2 - High             | 9          |
| 3 - Medium           | 33         |
| 4 - Low              | 15         |
| 5 - General Services | 171        |
| 9 - Traffic / CC     | 94         |

The Incidents counted and considered in this report are any Incidents in which any "Unit" belonging to the listed Agency was attached to - regardless of physical jurisdiction, regardless of disposition, and regardless of whether or not that "Unit" or the listed Agency was considered "Primary". The primary scope of this report inculdes incidents which occurred within the prior month from the time of publishing - although some report objects may include historical data for comparison.

#### Incident counts over Last 4 Months (By Category of Method Received)





#### **Top 10 Incident Locations**

| 2608 9TH AVE                              | 5 |
|---|---|
| 2750 8TH AVE (WHITE HORSE)                | 5 |
| 2502 8TH AVE (STARBUDS)                   | 4 |
| 2647 8TH AVE (LIVWELL)                    | 4 |
| 510 25TH ST (EL RODEO NIGHTCLUB)          | 3 |
| 620 27TH STREET RD                        | 3 |
| 2506 6TH AVE (HIGH PLAINZ STRAINS)        | 3 |
| 8TH AVE / 27TH ST                         | 2 |
| 2733 8TH AVE (AMERICAN STEEL - 8TH AVE)   | 2 |
| 2440 8TH AVE (MCDONALDS - 8TH AVE)        | 2 |
| TI: !:: 1 1 1 1 1 1 1 1 1 1 1 1 1 1 1 1 1 |   |

This list includes the top 10 locations by incident occurrence during the last month. This list does not include officer-initiated incidents, or any incidents located at the address of the Police Department.

| Count of In                           | <u>ciden</u> | ts (Ov | <u>rerall</u> | ) by E | ay o     | f Wee | <u>k and</u> | <u>Hou</u> | r of D | <u> ay -</u> | 11/2  | <u>024</u> |      |               |    |    |          |    |    |          |           |           |           |            |
|---------------------------------------|--------------|--------|---------------|--------|----------|-------|--------------|------------|--------|--------------|-------|------------|------|---------------|----|----|----------|----|----|----------|-----------|-----------|-----------|------------|
|                                       | 0            | 1      | 2             | 3      | 4        | 6     | 7            | 8          | 9      | 10           | 11    | 12         | 13   | 14            | 15 | 16 | 17       | 18 | 19 | 20       | 21        | 22        | 23        | Tota       |
| Sunday                                | 1            | 5      | 2             | 2      | 1        |       | 3            |            |        | 2            | 2     | 3          | 2    | 5             | 1  | 6  | 1        | 1  | 3  | 1        |           | 4         | 2         | 47         |
| Monday                                | 1            |        |               | 1      |          |       |              |            | 2      |              | 1     |            | 1    | 2             | 1  |    |          | 3  | 1  | 3        | 3         | 4         | 1         | 24         |
| Tuesday                               | 1            |        | 2             | 1      |          |       | 1            | 1          | 1      | 2            |       | 1          | 2    | 1             |    |    | 2        | 2  | 1  | 4        | 3         | 5         | 3         | 33         |
| Wednesday                             | 3            |        | 1             |        |          |       | 1            |            |        |              |       |            |      |               | 1  | 1  |          | 2  | 3  | 3        | 2         | 2         | 3         | 22         |
| Thursday                              | 2            |        |               | 1      |          | 1     | 9            | 3          | 4      | 2            |       | 4          | 1    | 1             | 3  |    | 1        | 3  | 1  | 3        | 3         | 5         | 2         | 49         |
| Friday                                | 4            | 2      |               | 2      |          | 1     | 1            | 3          |        | 4            | 2     | 1          | 2    | 1             | 4  |    |          | 1  | 5  |          | 3         | 1         | 3         | 40         |
| Saturday                              | 6            | 3      | 1             | 2      |          | 1     | 2            | 5          | 4      | 7            | 9     | 2          | 3    |               | 7  | 8  | 3        | 5  | 9  | 5        | <u>11</u> | 6         | <u>11</u> | <u>110</u> |
| Total                                 | 18           | 10     | 6             | 9      | 1        | 3     | 17           | 12         | 11     | 17           | 14    | 11         | 11   | 10            | 17 | 15 | 7        | 17 | 23 | 19       | 25        | <u>27</u> | 25        | 325        |
| Count of In                           | ciden        | ts (Re | cieve         | d Cal  | ls) bv   | Dav   | of W         | eek ai     | nd Ho  | our of       | Dav   | - 11 /     | 2024 | !             |    |    |          |    |    |          |           |           |           |            |
| -                                     | 0            | 1      | 2             | 3      | 7        | 8     | 9            | 10         | 11     | 12           | 13    | 14         | 15   | 16            | 17 | 18 | 19       | 20 | 21 | 22       | 23        | Tota      | ıl        |            |
| Sunday                                |              | 1      | 1             |        | 1        |       |              | 1          |        | 2            |       | 1          |      | 2             |    |    | 1        | 1  |    |          | 1         | 12        |           |            |
| Monday                                |              |        |               | 1      |          |       | 2            |            |        |              | 1     | 2          | 1    |               |    | 1  |          | 1  |    |          |           | 9         |           |            |
| Tuesday                               |              |        |               |        | 1        | 1     | 1            | 2          |        | 1            | 2     | 1          |      |               | 1  | 1  | 1        | 2  | 1  |          |           | 15        |           |            |
| Wednesday                             | 1            |        |               |        | 1        |       |              |            |        |              |       |            | 1    | 1             |    |    | 1        |    | 1  |          |           | 6         |           |            |
| Thursday                              | 1            |        |               |        | 1        |       |              |            |        | 2            |       | 1          | 1    |               |    | 2  |          |    | 1  | <u>3</u> | 1         | 13        |           |            |
| Friday                                | 1            |        |               |        | 1        |       |              | 1          |        |              | 1     |            |      |               |    | 1  | 1        |    | 1  |          |           | 7         |           |            |
| Saturday                              |              | 1      |               |        | 1        | 1     | 2            | 1          | 2      |              | 1     |            | 2    | 2             | 2  |    | <u>3</u> |    | 1  |          | 1         | <u>20</u> |           |            |
| Total                                 | 3            | 2      | 1             | 1      | 6        | 2     | 5            | 5          | 2      | 5            | 5     | 5          | 5    | 5             | 3  | 5  | <u>7</u> | 4  | 5  | 3        | 3         | <u>82</u> |           |            |
| Count of In                           | ciden        | ts (Of | ficer         | Initia | ted) l   | hy Da | v of l       | Neek       | and F  | Hour (       | of Da | v - 11     | / 20 | 24            |    |    |          |    |    |          |           |           |           |            |
| <u>count of m</u>                     | 0            | 1      | 2             | 3      | 4        | 6     | 7 7          | 8          | 9      | 10           | 11    | 12         | 13   | <u></u><br>14 | 15 | 16 | 17       | 18 | 19 | 20       | 21        | 22        | 23        | Tota       |
| Sunday                                | 1            | 4      | 1             | 2      | 1        | -     | 2            | _          |        | 1            | 2     | 1          | 2    | 4             | 1  | 4  | 1        | 1  | 2  | •        |           | 4         | 1         | 35         |
| Monday                                | 1            |        |               | _      | <u> </u> |       | _            |            |        |              | 1     |            | _    |               |    |    |          | 2  | 1  | 2        | 3         | 4         | 1         | 15         |
| Tuesday                               | 1            |        | 2             | 1      |          |       |              |            |        |              | ·     |            |      |               |    |    | 1        | 1  | ·  | 2        | 2         | 5         | 3         | 18         |
| Wednesday                             | 2            |        | 1             | ·      |          |       |              |            |        |              |       |            |      |               |    |    | ·        | 2  | 2  | 3        | 1         | 2         | 3         | 16         |
| Thursday                              | 1            |        | ·             | 1      |          | 1     | 8            | 3          | 4      | 2            |       | 2          | 1    |               | 2  |    | 1        | 1  | 1  | 3        | 2         | 2         | 1         | 36         |
| Friday                                | 3            | 2      |               | 2      |          | 1     |              | 3          | •      | 3            | 2     | 1          | 1    | 1             | 4  |    | ·        |    | 4  |          | 2         | 1         | 3         | 33         |
| Saturday                              | 6            | 2      | 1             | 2      |          | 1     | 1            | 4          | 2      | 6            | 7     | 2          | 2    | ·             | 5  | 6  | 1        | 5  | 6  | 5        | <u>10</u> | 6         | <u>10</u> | 90         |
| · · · · · · · · · · · · · · · · · · · |              | _      |               |        |          |       |              |            |        |              |       | _          | _    |               |    |    |          |    |    |          |           |           |           |            |

## Traffic Data - 11 / 2024

## Traffic Accidents

| Nature                       | Total    | Report | Serviced call |
|------------------------------|----------|--------|---------------|
| Total                        | <u>4</u> | 1      | 3             |
| Traffic Accident             | 2        | 0      | 2             |
| Traffic Accident Hit and Run | 1        | 0      | 1             |
| Traffic Accident with Inj.   | 1        | 1      | 0             |

## **Top 5 Traffic Accident Locations**

| 2647 8TH AVE (LIVWELL)                    | 1 |
|---|---|
| 711 26TH ST (ATOMIC CARWASH)              | 1 |
| 2600 8TH AVE (KINGS PAWN)                 | 1 |
| CONNECTING RD NB / HIGHWAY 85 BUSINESS SB | 1 |

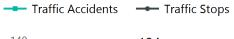
## Traffic Stops

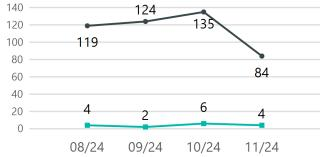
|              | Total     | Report | Serviced call | Ticket Issued | Warning |
|--------------|-----------|--------|---------------|---------------|---------|
| Total        | <u>84</u> | 5      | 6             | 47            | 26      |
| Traffic Stop | 84        | 5      | 6             | 47            | 26      |

## **Top 5 Traffic Stop Locations**

| <u> </u>                           |   |
|------------------------------------|---|
| 2600 8TH AVE                       | 3 |
| 2506 6TH AVE (HIGH PLAINZ STRAINS) | 3 |
| 17TH AVE / HIGHWAY 34 BYP EB       | 3 |
| 900 HIGHWAY 34 BYP EB              | 3 |
| 600 26TH ST                        | 2 |

Traffic Incident Counts - Last 4 months





| Problem                      | Total | False Alarm | Report | Serviced call | Ticket Issued | Warning |
|------------------------------|-------|-------------|--------|---------------|---------------|---------|
| Total                        | 325   | 1           | 43     | 206           | 47            | 28      |
| Area Watch                   | 21    | 0           | 0      | 21            | 0             | 0       |
| Assault                      | 1     | 0           | 1      | 0             | 0             | 0       |
| Assist Other Agency          | 3     | 0           | 1      | 2             | 0             | 0       |
| Bar Check                    | 22    | 0           | 0      | 21            | 0             | 1       |
| Burglary Alarm               | 2     | 1           | 0      | 1             | 0             | 0       |
| Business Check               | 16    | 0           | 0      | 16            | 0             | 0       |
| Check Wellbeing              | 5     | 0           | 1      | 4             | 0             | 0       |
| Citizen Assist               | 1     | 0           | 0      | 1             | 0             | 0       |
| Citizen Contact              | 10    | 0           | 1      | 9             | 0             | 0       |
| Disturbance                  | 7     | 0           | 3      | 4             | 0             | 0       |
| Disturbance With Weapons     | 2     | 0           | 2      | 0             | 0             | 0       |
| Follow Up                    | 56    | 0           | 21     | 35            | 0             | 0       |
| Foot Patrol                  | 28    | 0           | 0      | 28            | 0             | 0       |
| Harass                       | 4     | 0           | 0      | 4             | 0             | 0       |
| Medical                      | 1     | 0           | 0      | 1             | 0             | 0       |
| Meet                         | 19    | 0           | 1      | 18            | 0             | 0       |
| Parking Complaint            | 1     | 0           | 0      | 1             | 0             | 0       |
| Request for Supervisor       | 3     | 0           | 0      | 3             | 0             | 0       |
| Sex Offense                  | 1     | 0           | 1      | 0             | 0             | 0       |
| Small Vegetation Fire        | 1     | 0           | 0      | 1             | 0             | 0       |
| Stolen Vehicle               | 1     | 0           | 1      | 0             | 0             | 0       |
| Suspicious                   | 16    | 0           | 0      | 15            | 0             | 1       |
| Theft                        | 1     | 0           | 1      | 0             | 0             | 0       |
| Traffic Accident             | 2     | 0           | 0      | 2             | 0             | 0       |
| Traffic Accident Hit and Run | 1     | 0           | 0      | 1             | 0             | 0       |
| Traffic Accident with Inj.   | 1     | 0           | 1      | 0             | 0             | 0       |
| Traffic Complaint            | 3     | 0           | 0      | 3             | 0             | 0       |
| Traffic Hazard               | 1     | 0           | 0      | 1             | 0             | 0       |
| Traffic Stop                 | 84    | 0           | 5      | 6             | 47            | 26      |

| Problem               | Total | False Alarm | Report | Serviced call | Ticket Issued | Warning |
|-----------------------|-------|-------------|--------|---------------|---------------|---------|
| Trespass              | 2     | 0           | 1      | 1             | 0             | 0       |
| Trespass In-Progress  | 1     | 0           | 0      | 1             | 0             | 0       |
| Unwant                | 5     | 0           | 1      | 4             | 0             | 0       |
| Vandalism             | 2     | 0           | 1      | 1             | 0             | 0       |
| Vandalism In-Progress | 1     | 0           | 0      | 1             | 0             | 0       |