

February 21, 2023

Contracted Residential
Trash, Recycling and
Compost Collection

City Council Regular Session

Caroline Mitchell Lindsay Ex

Additional project team members: Kira Beckham Ted Hewitt Gerry Paul





Staff recommends adoption:

- Ordinance No. 027, 2023 Code Changes
- Ordinance No. 028, 2023 Contract
- Ordinance No. 029, 2023 Appropriation

 Council may also consider whether to select weekly or every other week recycling in the proposed contract





Council Priority

Council Priority:
Explore Districted
System for Garbage,
Recycling and
Compost

Aligned:
Accelerate Composting
Improved Air Quality
Enhanced Recycling Education



Our Climate Future

Critical Path to Achieving Climate Goals (composting)

> Big Move 2: Zero Waste Neighborhoods



City Plan

Principle ENV 5: Create a Zero Waste system.



Strategic Plan

Environmental Health 4.3 Zero Waste







Municipal Hauling Utility

A municipality owns and operates their own hauling utility using city staff, resources and equipment.



Contracted System

A municipality contracts with one or more companies to provide residential trash and recycling collection. *This is the system under consideration.*



Open Market with Licensing

Each household chooses their own licensed hauler for trash and recycling collection. City license can support safety requirements and/or policy goals like including recycling. *This is Fort Collins' current system.*



Pure Open Market

Each household chooses their own hauler for trash and recycling collection. No role of local government.





Contract WOULD apply to

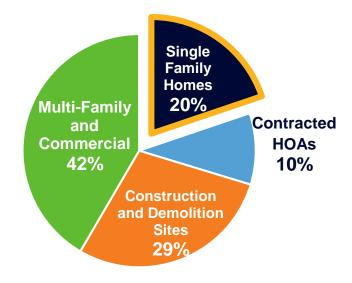
- Single family homes
- Multi-family complexes of 7 units or fewer that use carts



Contract would **NOT** apply to

- Multi-family complexes of 8 units or more
- Businesses
- Construction sites, industrial recycling
- Single- or multi-unit homes that use dumpsters







Contract MAY apply to

- Homeowner's associations (HOAs) that contract for trash & recycling service now
 - If contract in place by 3/17/23 and contract meets Code requirements, can continue with existing contract or opt into City contract







Contract compared with Council and community goals

Council and Community Priorities		Goal	Details		
~	õ	Cost-effective pricing	 More services for a price similar to what residents paid in 2022 XS service available 		
~	õ	Equity	 All community members have access to consistent, predictable pricing Households can have 2 bulky items / year collected for no additional charge 		
~	ŭ	Additional recycling and composting	 Yard Trimmings included for a price similar to what households pay for trash + recyc. only now Option of weekly recycling 		
~		Increased safety, reduced emissions, street maintenance savings of having fewer trash trucks in neighborhoods	Single hauler identified		
✓	Ö	Reduce greenhouse gas emissions	 Fewer trucks able to provide same service, increased yard trimmings composted 		
✓		High level of customer service	 Dedicated local customer service representatives Clear penalties for poor customer service 		

= Direction from City Council

Q = Highest priorities from community engagement in 2022



Element	How addressed			
Trash	Consistent volume-based pricing; included XS cart service			
Recycling	 Pricing: Bundled w trash service for no extra charge Service frequency: Every-other-week service; Council can select weekly for \$1.25 more / mo 			
Yard Trimmings	 Weekly collection from April – Nov Included in service; can decline service and receive discount on bill 			
Bulky Waste (Items too large to fit in cart)	2 items / year included			
Food Scraps	Not included in this contractCan be amended when service becomes available			
Carts	 New City logo'd carts; will remain at homes at end of contract 			
Variances	 Large volume producers (more than 2 large carts per week) Shared service (must share XS service) 			
Contract length	5 years from service start date			



Unlike in the open market system, the contract includes enforcement ability, including:

- Performance standards: If an issue is happening repeatedly, the City can end the contract
- Liquidated damages: Hauler must pay when certain issues happen
- These apply to
 - Customer service wait times (< 3 minutes), resolution times (< 1 day)



- Missed pickups for regular service or bulky item pickup
 - Customer receives 1 free month of service
- Not delivering carts within 5 business days
 - Customer receives 1 free month of service



City will have staff specifically focused on contract monitoring and enforcement



Trash Cart	% of	Trash + Recycling Only			Trash + Recycling + Yard Trimmings			Trash + Recycling + Yard Trimmings + Bulky Items					
Size	Homes	Current	Contract	\$	%	Current	Contract	•	%		Contract	\$	%
		Avg.	Price	Change	Change	Avg.	Price	Change	Change	Avg.	Price	Change	Change
XS	0.5%	\$15.93	\$11.10	\$ (4.83)	-30%	\$33.10	\$11.10	\$(22.00)	-66%	\$39.35	\$11.10	\$ (28.25)	-72%
Small	43%	\$18.18	\$12.85	\$ (5.33)	-29%	\$35.35	\$17.85	\$(17.50)	-50%	\$41.18	\$17.85	\$ (23.33)	-57%
Med	41%	\$32.09	\$29.60	\$ (2.49)	-8%	\$49.26	\$34.60	\$(14.66)	-30%	\$55.10	\$34.60	\$ (20.50)	-37%
Large	15%	\$42.32	\$46.35	\$ 4.03	10%	\$59.49	\$51.35	\$(8.14)	-14%	\$65.33	\$51.35	\$ (13.98)	-21%
XL	n/a	n/a	\$96.60			n/a	\$101.60			n/a	\$101.60		

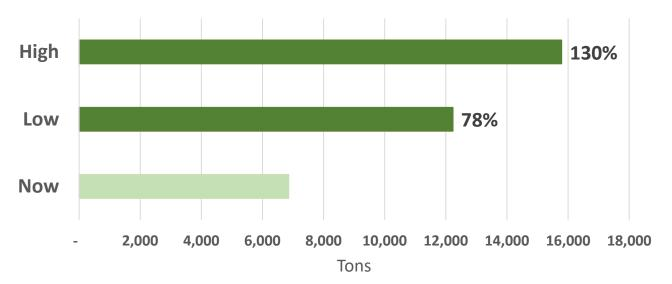
Prices above include City administrative fee

Opt-out fee is equivalent to the cost of the XS trash cart size (\$11.10 / mo)

When comparing the same services, the contracted price offers significant price savings for almost all households



Anticipated Additional Composting from Contracted Program

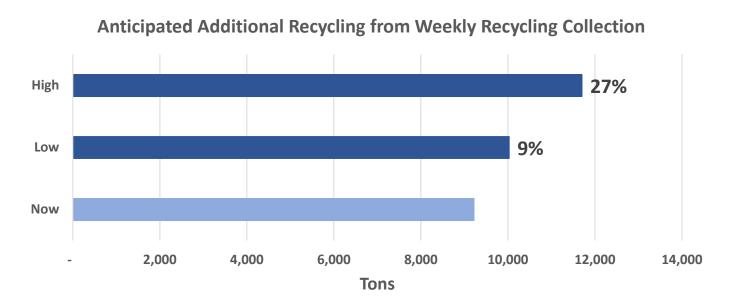


Impacts of the 78%-130% increase in yard trimmings composted:

- Residential diversion rate from 28% to 31% 40%
- Community wide diversion rate from 51% to 53% 54%
- Greenhouse gas emissions by 12-20% of waste-related emissions (0.2-0.4% progress to goal)

	Current: Licensed Open Market Approach	Proposed: Contract Approach		
Price	\$18 / month	\$5 / month		
How to get service	Have to call to request	 Automatically included in service Can decline service to reduce bill \$5 / month 		
Participation rate	17%	75-85%		
Tons diverted	6800 (incl. drop-off) 2500 (curbside only)	~ 9,700 – 13,300		
Service details	Weekly collection April - November	Weekly collection April - November		

Policy Option: Every Other Week or Weekly Recycling Context



Benefits

- Additional recycling
- Additional convenience
 - Supports more recycling at homes from online shopping, working from home
- Slight greenhouse gas emissions benefit from weekly recycling

Tradeoffs

- Additional cost
- Additional truck impacts
 - Slightly more emissions

Trash Cart Size	Option 1: Every Other Week Recycling	Option 2: Weekly Recycling		
XS	\$11.10	\$11.10		
S	\$17.85	\$19.10		
M	\$34.60	\$37.10		
L	\$51.35	\$55.10		
XL	\$101.60	\$109.10		

Impacts of the 9% - 27% increase in materials recycled:

Residential diversion rate from 28% to 30% - 32%

Community wide diversion rate from 51% to 52%

Greenhouse gas emissions by 2.5% - 8% of waste-related emissions (0.05% - 0.15% progress to goal)



Placeholder slide

(Will be updated upon First Reading with feedback received in February 2023)



- Collected by hauler, remitted to City quarterly
- Up to \$1.35 / mo / household (included in pricing on prior slides)
- Supports 2 4 FTE and program costs for City role in:
 - Program roll out and management
 - Customer Service
 - Education and Outreach
 - Compliance
 - HOAs
 - Contract and related code compliance
- Supported by Finance Committee on 2/2/23



	2023 Appropriation	2024 Planning
Expenses		
Personnel	\$43,726	\$206,180
Programmatic expenses	\$63,525	\$87,465
Appropriation 2023	\$107,251	\$293,645

Supported by Finance Committee on 2/2/23



- Enable the contracted service and administrative fee
- Homeowner's Associations (HOAs)
 - Continue to meet Pay-As-You-Throw requirements
 - Match contract yard trimmings service by the time the City's service starts



Staff recommends adoption:

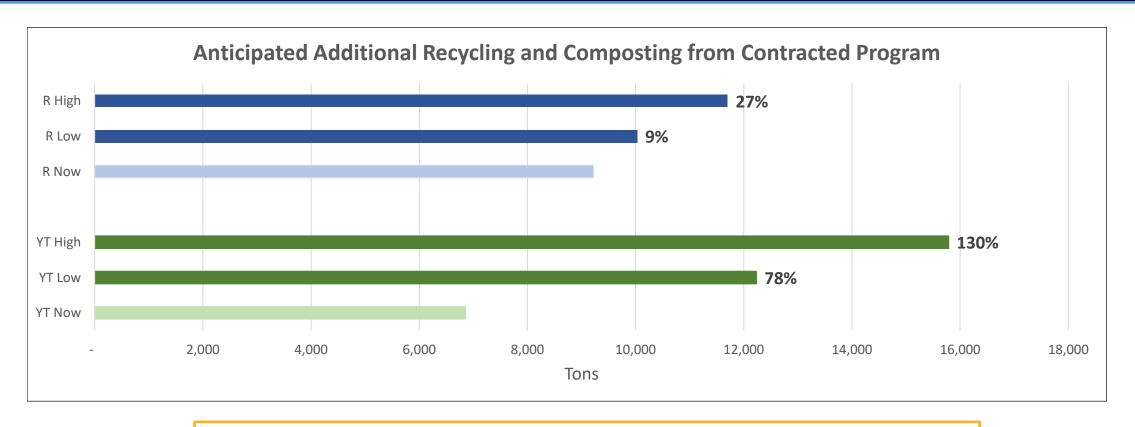
- Ordinance No. 027, 2023 Code Changes
- Ordinance No. 028, 2023 Contract
- Ordinance No. 029, 2023 Appropriation

 Council may also consider whether to select weekly or every other week recycling in the proposed contract



Backup slides





Impacts of the increase in yard trimmings composted and material recycled:

- Residential diversion rate from 28% to 36% 42%
- Community wide diversion rate from 51% to 53% 55%
- Percent progress toward zero waste goal
 - Yard trims only: 3.1% 5.2%
 - Recycling only: 0.46% 1.4%
 - Yard trims + recycling: 3.7% 6.7%