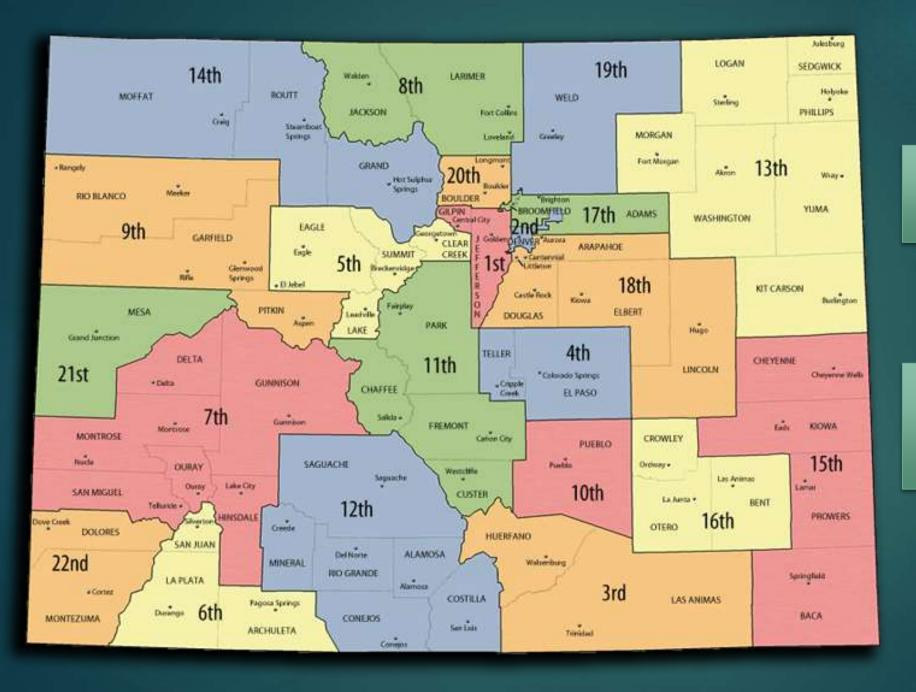


8th Judicial District Attorney 2023 FORT COLLINS CITY COUNCIL



8th Judicial District Larimer & Jackson Counties (pop. ~370,000)

www.larimer.gov/da

@DA8Colorado on Facebook & Twitter

Mission

The District Attorney's office serves to seek justice and ensure the safety of our community in an equitable manner. Every day we work to thoughtfully prosecute crime, protect victims of crime, address systemic bias, rectify injustice, and provide transparency about our work. We are zealous advocates for the truth and fair practitioners of justice.

Vision

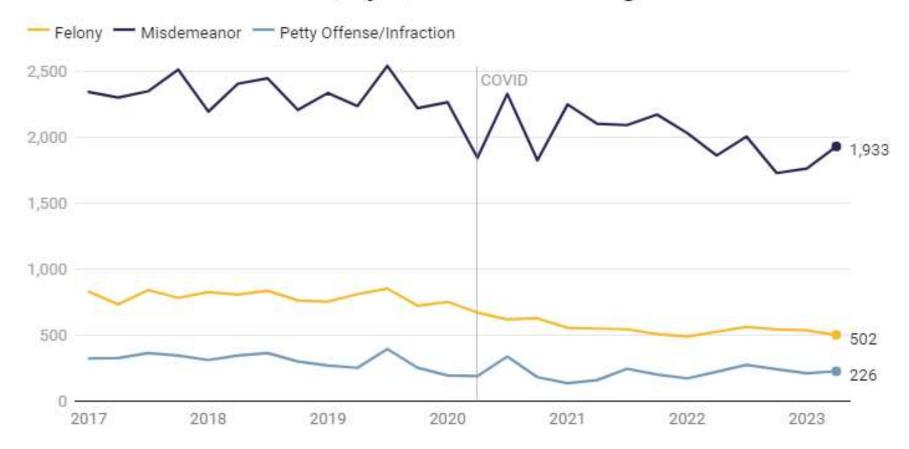
To protect and serve Larimer and Jackson counties, while creating a stronger community where the application of criminal justice is more equitable and no longer at odds with social justice.



Case Roadmap



Number of Cases Filed, by Quarter and Charge Level



The charge level represents the most serious charge filed in a case. Cases grouped by filing date. Get the data • Created with Datawrapper

Programs & Projects

Adult Diversion

- New Grant funded program
- Restorative Justice
- •2023 (August)
- •Standard: 134 (5)
- Behavioral Health: 32 (3)

Specialty Courts

- Wellness, Drug, DUI, Juvenile Recovery
- Competency Docket
- Veterans Court (coming soon)

Transparency

- 1st ever Annual Report
- National leading data dashboard
- Community presentations & engagement

Economic & Complex Crimes

- •\$100,000 in restitution in taxpayer funds for Poudre Library
- Charged 3 distribution causing death cases

CIRT Protocol Update

- Ensuring independent investigations of more uses of force
- 10 full CIRT Investigations in 2022 & dozens of consultations
- New in 2023: Public forums

Victim Services

- Victim & witness support
- Courtroom Facility Dog
- Restitution & Crime Victims Compensation
- Crime Victims Rights Week

Public Data Dashboard

Larimer.gov/da

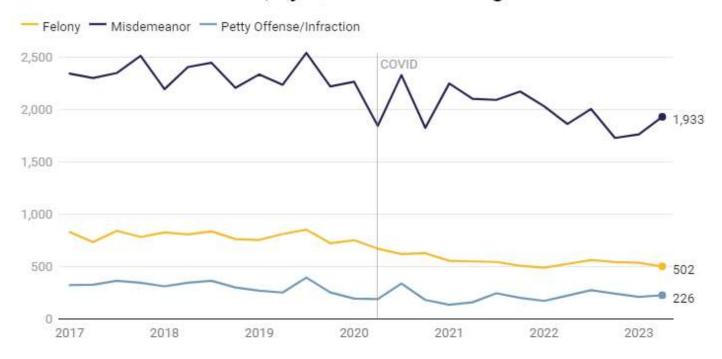
Transparency

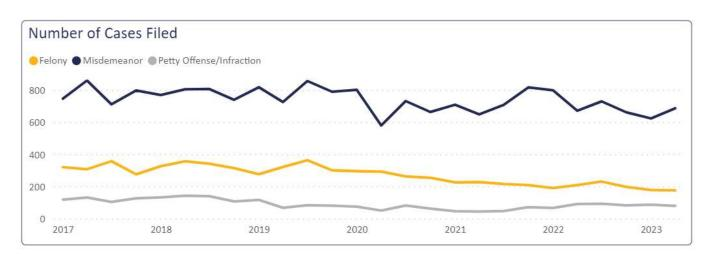
- Largest data transparency project in the country
- Accountability & Trust w/ community, victims, & jurors

Data-Driven Decision Making

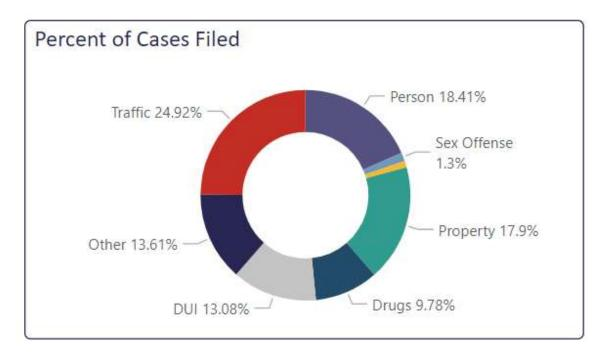
- Comprehensive insight into what we do & if we're effective
- Leverage success & identify areas for improvement
- Starting point to inform deeper assessment & action steps

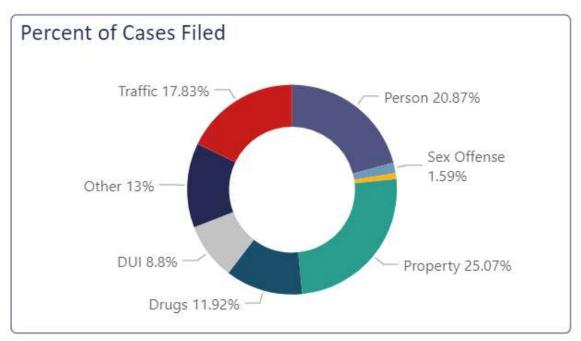
Number of Cases Filed, by Quarter and Charge Level





8th JD



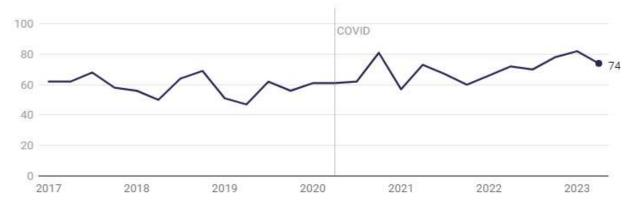


8th JD

Violent Crimes Filed, by Quarter

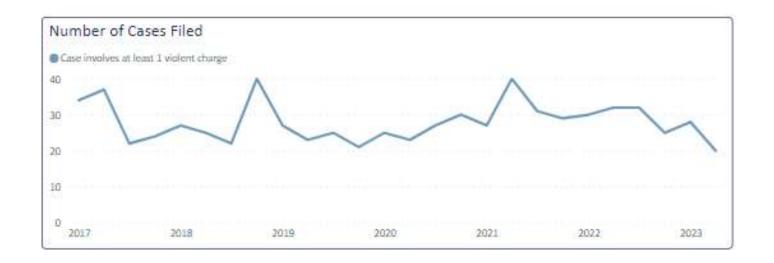
This chart shows the number of felony cases filed for prosecution that involved a violent crime charge. Understanding trends in the number of cases involving a violent crime charge can help to develop more effective and efficient responses to crime.

- Number of violent cases filed per quarter

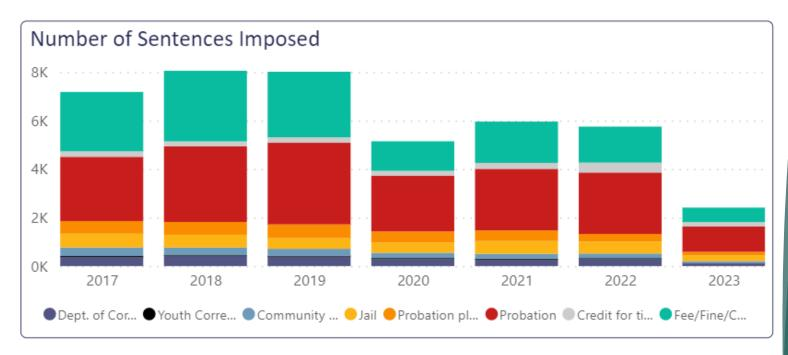


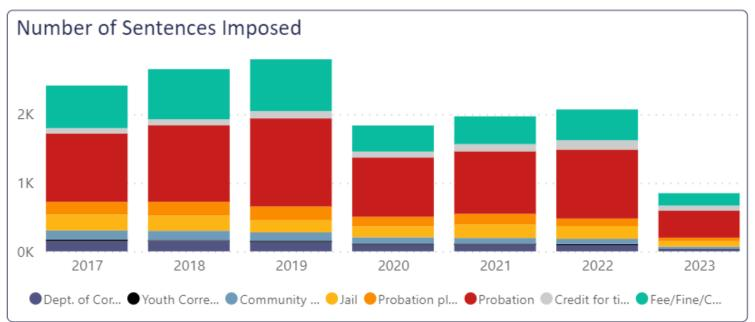
For a complete list of crimes included in Violent Crime see Definitions under Technical Notes. Cases grouped by filing date.

Source: Prosecutorial Performance Indicators PPI 4.1 • Get the data • Created with Datawrapper

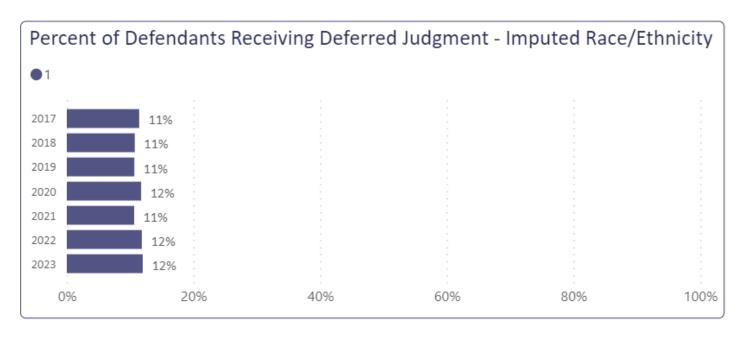


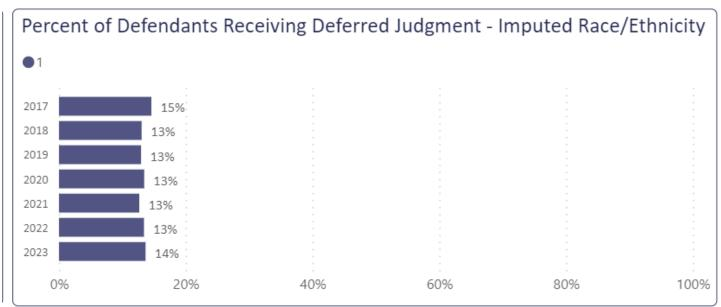
8th JD





8th JD





8th JD

Thank You!

Please Reach Out In Person: Larimer County Justice Center (201 LaPorte Ave)

Online: Larimer.gov/da

(Data Dashboard, CIRT Findings, Victim Services, etc.)

Email: 8thdist-da@co.larimer.co.us

Phone: (970) 498-7200

Facebook: DA8Colorado

Twitter: @DA8Colorado