

## We protect our neighbors by providing essential water - the fuel of life.



FY 2021-22 Public Forum

November 9, 2021

Agenda

Review of 2021

**Rate Drivers** 

Recommended 2022 Rates

**Customer Assistance Options** 





## 2020-2021 Key Accomplishments

- GAWP Distribution System of the Year
- GAWP Collection System of the Year
- GAWP Plant of the Year Certificate of Merit (Fort Benning Water Treat Plant)
- GAWP Plant of the Year Certificate of Merit (North Columbus Water Resources Facility)
- GAWP Platinum Compliance Awards- 11 wells
- GAWP Laboratory QA/QC Wastewater
- GAWP Laboratory QA/QC Water

## 2021 Rate Impact

- 3.75% rate increase
  - > Effective date deferred to April 1, 2021
  - > Approx. revenue impact of \$500,000







## Rate Drivers

Delivering safe/clean water to customers and returning clean water to the river

Infrastructure maintenance and improvements

**Regulatory Compliance** 





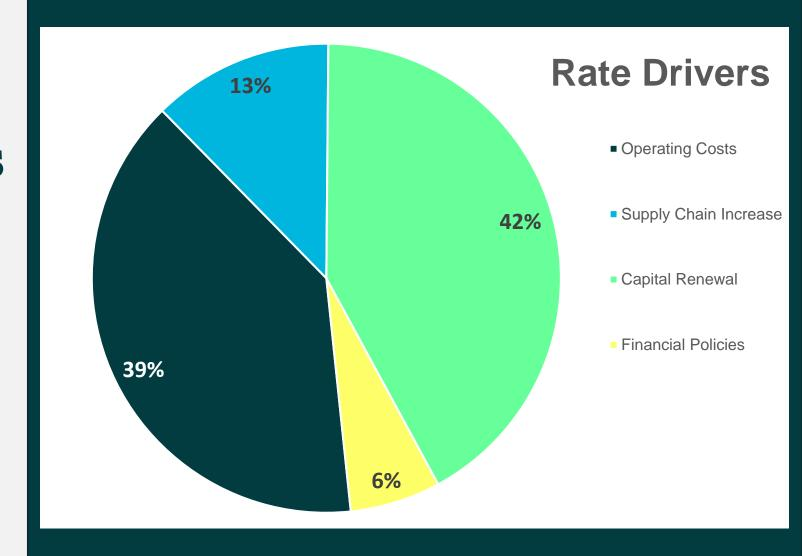






#### Rate increases required to maintain safe, reliable services

- Rate Drivers
  - Materials, supplies, and other operating costs
  - Capital renewal
  - Financial policies



## **Rising Operating Costs**

- Operating cost increases due to higher supplier prices resulting from supply chain
  - > Chlorine +\$200,000
  - Ductile Iron Pipe +20%
  - > Polymers to improve water treatment +26%
  - > Energy, other supplies, and transportation

# Capital spending focused on renewal of aging infrastructure and regulatory compliance







#### Ways that CWW drives cost efficiency

- Drive cost efficiency throughout CWW culture
  - Obtains competitive pricing
  - > Utilizes qualified consultants
- Proactive 5 year cycles of Facilities Master Planning and prioritized infrastructure projects
  - Ensure financial performance
- Seek most cost-effective debt financing
  - > Example 0.13% interest on current program

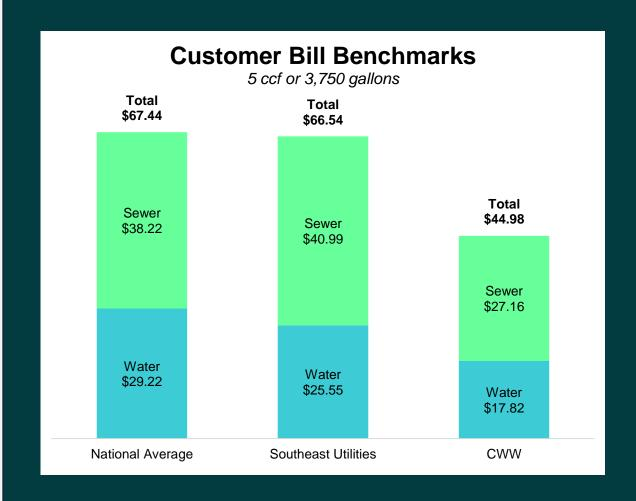
## Recommended 2022 Rates

Joe Crea Raftelis



# Historic Rates & Benchmarks

- Currently, CWW customers pay over \$20 per month less compared with regional and national averages
- Industry benchmarks for annual rate increases since 2000 is over 5.0%
  - CWW has historically been closer to 4%



CWW service is approximately one penny per gallon of service

<sup>\*</sup> Based on 2021 data from approx. 600 utilities collected by Raftelis.

## **Proposed Rate Changes**

 Proposed 3.75% rate increase needed to provide safe and reliable drinking water

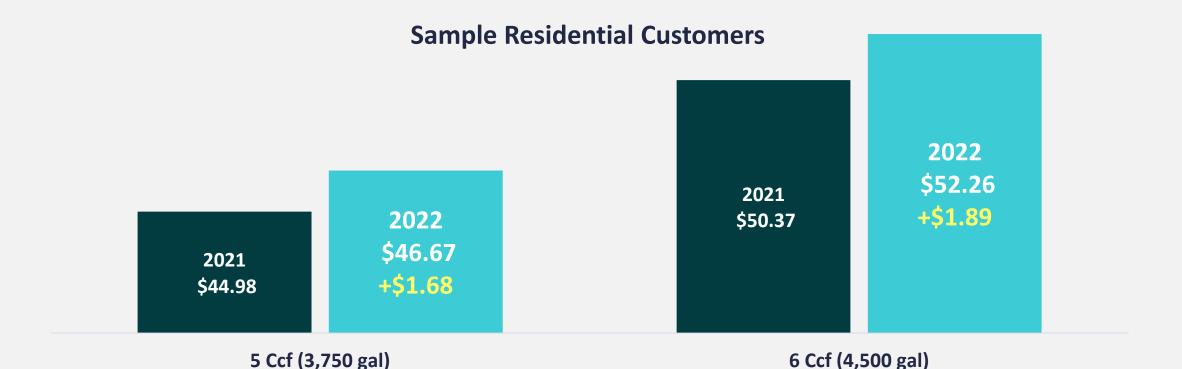
 Less than \$1.90 per month increase to nearly 70% of customers

# Nearly 70% of Residential Customers will receive less than \$1.90 increase monthly

Water, Sewer, and CSO excludes garbage fee

Over 50% of residential bills are

for 5 Ccf or less



Nearly 70% of residential bills are for 6 Ccf or less

## **Key Bill Comparison**

Water and Sewer

5 Ccf or 3,750 gallons residential bill – Proposed CWW Rates



Note: Rates for comparison communities are current as of September 2021, but do not include increases they may implement in 2022.

<sup>\*</sup> The Low Income Credit Program provides a monthly \$8.50 credit for qualifying residential customers

# Customer Assistance Options

**Alex Hinton** 



#### **Customer Assistance Options**

 Existing Low Income Credit program provides \$8.50 monthly credit

Payment plans available

 Low-Income Household Water Assistance Program (LIHWAP) under review by staff

#### **LIHWAP Information**

- Low Income Household Water Assistance Program (LIHWAP) provides funds to assist low-income households with water and wastewater
- \$200-\$300 per year based on eligibility

FY 2022 Low Income Household Water Assistance Program (LIHWAP)

Eligibility Guidelines

**ESTIMATED ANNUAL INCOME** 

Household Size	Level I Income		Level II Income	
	(\$300 benefit)		(\$200 benefit)	
1	\$0	\$17,207	\$17,208	\$26,474
2	\$0	\$22,502	\$22,503	\$34,619
3	\$0	\$27,796	\$27,797	\$42,765
4	\$0	\$33,091	\$33,092	\$50,911
5	\$0	\$38,386	\$38,387	\$59,057
6	\$0	\$43,681	\$43,682	\$67,203

## **Proposed Changes Ahead for Your Water Bill**

- Proposed 3.75% rate increase needed to provide safe and reliable drinking water
- Less than \$1.90 per month increase to nearly 70% of customers
- Low Income Household Water Assistance Program (LIHWAP) under review and will provide funds to assist low-income households with water and wastewater in funding of \$200-\$300 per year based on need for next two years

