

STAFF REPORT 1/19/2022

To: Planning Commission

FROM: Gabriel Perez, Development Services Director

SUBJECT: Coachella Sunline Transportation Hub (Architectural Review No 21-13)

SPECIFICS: The Sunline Transit Hub will serve as a transit center for Sunline Transit Agency

services (Line 111, Line 91, Line 92, Line 95) and will include a 540 sq. ft. breakroom/office building for the use of Sunline Transit Agency staff, five bus shelters, landscape improvements, and a corner focal point for a future public art installation located at the Southeast corner of Cesar Chavez Street and 4th Street.

EXECUTIVE SUMMARY:

Sunline Transit Agency (Sunline) requests Planning Commission approval of the Coachella Sunline Transportation Hub (Transit Hub) for bus service that includes a 540 sq. ft. Sunline Transit Agency breakroom/office building, 5 bus shelters, landscape improvements and a corner focal point for a future public art installation located at the Southeast corner of Cesar Chavez Street and 4th Street (APN 778-080-021).

BACKGROUND:

The subject site is a .86 vacant property, part of the Pueblo Viejo Villas Transit-Oriented Development. The site is proposed as a transit center and associated with the construction of the 105-unit Pueblo Viejo Villas multi-family apartment project. The Pueblo Viejo Villas project is currently under construction and planned to be complete in 2022. The City Engineer authorized a Lot Line Adjustment (LLA 2018-02) that created the alignment for a one-way loop street that would provide the main entrance from Cesar Chavez Street and exit 4th Street and provide access to both the Transit Hub and the Pueblo Viejo Villas development. The loop street



also provides access to angled parking in from of the multifamily residential building.

The transit hub is funded through the Affordable Housing and Sustainable Communities (AHSC) Grant from the California Department of Housing and Community Development for \$14.8 million, of which \$1,813,500 is designated for transit hub design and construction. The grant also provides funding for 4 Sunline buses, 40 vans, \$696,500 in street improvements, and an \$8,395,407 housing loan for the Pueblo Viejo Villas project.

DISCUSSION/ANALYSIS

The surrounding land uses and zoning designations are as follows:

North: Fourth Street and Chevron gas station and convenience store (C-G, General

Commercial).

South: Pueblo Viejo Villas apartment development. (C-G PUD, General Commercial –

Planned Unit Development).

East: Apartment complex and Department of Public Social Services (C-G, General

Commercial).

West: Cesar Chavez Street and Rite Aid Pharmacy (C-G, General Commercial).

Site Plan

The transit hub is accessed by vehicles entering the Mario Lazcano Drive loop road from Cesar Chavez Street to pick up and drop off bus riders at the bus shelter locations and exit back onto Mario Lazcano Drive onto Fourth Street. A bus shelter island includes two bus shelters with seating and overhead canopy. Three bus shelters are located near the Cesar Chavez Street sidewalk, which can be serviced by buses in the planned bus turnout on Cesar Chavez or the driveway within the transit hub. Sidewalks throughout the transit center are largely 6 feet in width (natural gray concrete) and provide pedestrians access to the transit hub. Sidewalks are wider at about 8 feet in width near the proposed lounge building.

A 540 sq. ft. Sunline Transit Agency lounge and breakroom building is proposed at the south portion of the transit hub. The building is not available for public use and will be used exclusively by Sunline Transit Agency staff. The floor plan for the building includes a mechanical room, unisex bathroom, breakroom, janitor room, and office. Bike racks are located adjacent to two sides of the building.

On-site storm water retention is provided by an above ground retention basin of approximately 12,300 sq. ft. in area that also provides storm water retention for the Department of Public Services building. The retention basin construction is complete with an existing chain link fence. A wrought iron fence upon completion of the transit hub project will replace the chain link fence.

Figure 1: Rendering of the transit hub at a perspective view to the South



Architectural Design

The visible transit hub design features includes five (5) bus shelters consisting of two (2) hypar sail panels per bus shelter to provide shade for waiting bus riders. Hypar architecture is described as using infinite planar, linear elements, which form a smooth, continuous surface. The shade structure shown are yellow in color with brown colored (bronze powdercoat) metal supports. Two 96" long benches with a wood seat will be located beneath each bus shelter with a bronze powdercoat color. Three (3) litter receptacles are proposed with a bronze powder coat color. Decorative street lighting consistent with 6th Street lighting standards is incorporated.

Figure 2: Example of Trash Container and Bus Hypar Shade Sail





The proposed Sunline building is a pre-fabricated building. Staff expressed concern about the original building design with a pre-fabricated exterior look that is incompatible with the Pueblo Viejo design guidelines. Sunline designers developed modified exterior elevations with a red tile roof, stucco exterior, exposed rafters tail and beams, wood doors, window iron work and a tile sign more in the character of Spanish Colonial Revival architecture.



Figure 3: Rendering of the Sunline Breakroom Building

Signage

Signage for the transit hub is proposed on the north elevation of the Sunline breakroom building consisting of a tile design identifying the "Coachella Transit Center."

Landscape Design

The plant palette originally included 12 date palm trees would be planted at a 16 foot brown trunk height. The date palm trees were removed on a revised landscape plan and replaced with shade trees consisting of "Desert Willow" and "Texas Ebony." The Pueblo Viejo landscape design guidelines suggests California Fan Palm, Hong Kong Orchid, or Chinese Elm for ornamental trees on Cesar Chavez Street. Proposed shrubs include trailing indigo bush, grey desert spoon, California Encelia, and Mexican Bush Sage. These shrubs or plants are not identified as recommended plant types in the Pueblo Viejo landscape design guidelines. Staff recommends that a combination of date palms and shade trees be incorporated into the landscape design to reduce heat island effects and that plants be substituted with the succulents, shrubs, and perennials recommended in the Pueblo Viejo design guidelines. Landscape surfaces will utilize decomposed granite, Baja Cresta Rubble (6"-12") and Palm Springs Gold Boulders (3'-5').

CONSISTENCY WITH THE GENERAL PLAN

The proposed project is within the Downtown Center land use designation of the General Plan 2035 Land Use and Community Character Element. The Downtown Center is intended to bring the entire community together in a one-of-a-kind Coachella Center. The Coachella Sunline Transit Hub would accomplished the General Plan goals of brining the community together by created a transit center that bring visitors to the City's Pueblo Viejo district from the City and throughout the Coachella Valley.

CONSISTENCY WITH ZONING

The subject site is zoned C-G PUD (General Commercial Planned Unit Development) zone. The project complies with the development standards of the Zoning Ordinance.

CONSISTENCY WITH PUEBLO VIEJO DISTRICT DESIGN GUIDELINES

The subject site is located within the Cesar Chavez Street Subarea of the Pueblo Viejo District Design Guidelines. The Guidelines provide for guidance in the design of the architecture, signs, streetscape, street furniture and landscaping and its application is explained throughout this report. The design guidelines have been identified below, along with recommendation on how the project may be modified to improve its consistency with each design guideline.

Spanish Colonial revival Architecture

3.3.1.2 Walls

- Smooth or sand-float finish concrete with tastefully placed adornments
- Recommendation 1: Use a smooth trowel finish for stucco for Sunline building.

3.3.1.4 Articulation and Decorative Elements

- Patterned Cutouts in smooth stucco used to decorate walls, chimneys, and vents.
- Terra-cotta or case concrete ornaments
- ☐ Recommendation 2: Use terra-cotta tile ornaments

3.3.1.5 Windows and Doors

- The window, grilles, and doors are typically earth tones such as dark brown, terra-cotta reds, and light greens.
- ☐ Recommendation 3: Utilize decorative window grilles and incorporate light green window color.





3.3.1.9 Lighting

Spanish Colonial Revival-style outdoor lighting fixtures with the features listed below include:


- Wrought iron lighting fixtures, including lanterns of many different shapes
- Clear glass shades to accent candle-shaped bulbs or amber shaded glass
- Grandly ornamented fixtures with scrolled metal accents
- Fixtures are either mounted to the wall or hung using chains
- □ Recommendation 4: Include outdoor lighting features on the building consisting with 3.3.19.

3.5.7 Perimeter Fences and Walls

- While security fences are allowed, chain link, barbed wire and razor wire, fences should not be used.
- The design of fences, walls, and other structural landscape features should be compatible with and complementary to the architecture of the building and the surrounding setting.
- All fences, walls, and other related features should be accompanied by landscaping to better integrate the structure within the site and reduce its visual impact.
- ☐ Recommendation 5: Incorporate decorative wrought iron fencing at the retention basin consisting with Pueblo Viejo Design Guidelines



Perimeter Fence Examples. SOURCES:
Top-Thomas 1313: Bottom- C&CGabrielle





Pedestrian and Bicycle Crossings (page 4-173)

- Decorative crosswalks typically made with bricks or other specialty paving are encouraged. "exampled of acceptable treatments include brick lattice patterns, paving bricks, paving stones, setts, cobbles, or other resources designed to simulate such paving. Acceptable colors for these materials would be red, rust, brown, burgundy, clay, tan or similar earth tone equivalents...."
- Proposed design provides one crosswalk with interlocking pavers (Sandstone color)

Benches (page 4-178)

- Benches in commercial areas should follow the palette established by the Sixth Street streetscape design: 96-inch Classic series bench, model c-196, bronze powder coat color with IPE wood seat.
- □ Proposed design is consistent with Guidelines.



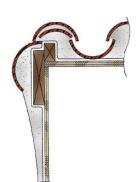
ENVIRONMENTAL IMPACT CONSIDERATION

The City of Coachella has determined that the proposed project qualifies for a CEQA exemption under Section 15332. Class 32 consists of projects characterized as in-fill development meeting the conditions described in this section; (a) The project is consistent with the applicable general plan designation and all applicable general plan policies as well as with applicable zoning designation and regulations; (b) The proposed development occurs within city limits on a project site where no more than five acres are to be developed and substantially surrounded by urban uses; (c) The project site has no value as habitat for endangered, rare or threatened species; (d) Approval of the project would not result in any significant effects relating to traffic, noise, air quality, or water quality; (e) The site can be adequately served by all required utilities and public services. Therefore, the City has acknowledged that the project is exempt from CEQA.

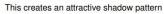
RECOMMENDATIONS


Staff can support the project as proposed incorporating the following recommendations, in addition to those noted above to improve the overall appearance of the project. Staff believes it is important that the transit hub make a welcoming entry statement to the Pueblo Viejo District and be demonstrate compatibility with the Pueblo Viejo Villas as contemplated as a transit-oriented development. Some design recommendations may result in additional costs beyond those budgeted for the project and require further appropriation from the City Council. Staff seeks the Planning Commission's comments and welcomes additional comments and recommendations.

6. Slake the stucco at the edge of the gable roof on the Sunline building to encapsulate the tile.





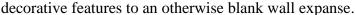




Source: San Clemente Architectural Design Guidelines

7. Add a decorative feature along the expanse of the Sunline building wall to avoid appearance of a long blank wall. Features such as cornice trim with terra-cotta or

decorative tile accents similar to the Veteran's Park restroom serves as an example of added





- 8. Setback the sidewalk along Cesar Chavez Street along landscape areas to create a landscape parkway to separate pedestrian traffic from street and allow for shade from afternoon sun and reduce heat island effect. Alternatively, place tree grates in proposed sidewalk area consistent with Pueblo Viejo Design Guidelines (page 4-180) that reduce heat island effect and provide shade from afternoon sun.
- 9. Widen 6 foot sidewalk areas to 8 feet to enhance pedestrian access.
- 10. Incorporate date palm tree with the landscape design and substitute trees and plants with the types recommended in the Pueblo Viejo design guidelines.
- 11. Add trees and plants at the retention basin between fencing and curb where landscaping is currently sparse.
- 12. Utilize a larger caliper groundcover material similar to that used at Veteran's Park.
- 13. Modify bus shelter overhead structures to a design that is consistent with the Pueblo Viejo design theme.

ALTERNATIVES:

- 1) Adopt Resolution No. PC 2022-01 approving Architectural Review No. No. 21-13;
- 2) Adopt Resolution No. PC 2022-01 approving Architectural Review No. No. 21-13 adding recommendations 1-12 as conditions of approval;
- 3) Deny the proposed project;
- 4) Continue this item and provide staff and the applicant with direction.

RECOMMENDED ALTERNATIVE(S):

Staff recommends alternative #2 or 4.

Attachments:

- PC Resolution No. 2022-01 for AR No. 21-13 Exhibit A Conditions of Approval for AR No. 21-13 Vicinity Map
- 3. Site Plan and Civil Plan

Landscape Plan
 Architectural Renderings – (AR No. 20-13)
 Proposed Building Design
 Original Sunline Building Design with Floor Plan
 Bush Shelter Examples
 Veteran's Park Building Photo Examples
 Pueblo Viejo Design Guidelines