





June Event Highlights:

June 7, 14, 21, 28, and 29: Hot Sounds of Summer Concerts

(Estimated 1,500-2,000 per night)

June 15, 2024 - Father's Day Fishing Trip - (Estimated 175 participants)

June 15, 2024 - Juneteenth Art, Food, and Music Festival - (Estimated 250 participants)

July Events:

Red, White, and BTX - July 4

The BRiCk Boatnanza-July 20, 2024

July is Parks and Recreation Month Activities - July 2024





JUNETEENTH CELEBRATION




2024 HOT SOUNDS OF SUMMER CONCERT SERIES

FATHER'S DAY FISHING TOURNAMENT


July is Parks and Recreation Month

Where You Belong: includes a variety of activities, staff highlights, and more!











BTX Honey Tour Carnival-Wrap Up

Thursday, 5/23/2024

• Ticket Estimate: 1,644

Carnival Arm Band Count: 562

• Estimated Attendance: 2,206

Friday, 5/24/2024

• Ticket Estimate: 2,549

Carnival Arm Band Count: 1,201

• Estimated Attendance: 3,750

Saturday, 5/25/2024

• Ticket Estimate: 3,869

Carnival Arm Band Count: 1,630

• Estimated Attendance: 5,499

Sunday, 5/26/2024

• Ticket Estimate: 3,571

Carnival Arm Band Count: 1,484

• Estimated Attendance: 5,055





Athletic News:

Current Athletics:

Adult Summer Softball, Basketball, Volleyball and Youth Summer Track

Athletics Highlight:

Youth Summer Track (Highest program partipation to date: 114)

Program News:

June Programming Recap:

Gymnastics and Cheer (48); Summer Camp (150 campers per week)

Program Highlight: Upcoming Teen Camp (Minds in Motion)

This camp is designed to help teens learn and apply the skills of successful entrepreneurs to turn their ideas into profitable business ventures.

REC PROGRAMS





Program News:

June Programming Recap:

Adult Art (11); Watercolor (20); Canning (18); Storytime (70); Field Trips (179); Fun on the Farm Camp (39); Horse Camp (22)

Additional News: Service Projects at the Farm

A big shout out to the Johnson County Master Gardeners for their weekly service projects. In June, they planted 27 blackberry bushes and installed a drip system.







Summer Camps at Russell Farm Art Center

Marketing and Community Engagement

Quick Stats as of 7/2:

Facebook Followers:

18,512

(311 follower increase)

Instagram Followers:


1,745

(29 follower increase)

Constant Contact Subscribers: 5.118



Facebook Highlight: Reach 229k (collective reach of all Splash Pad postings)



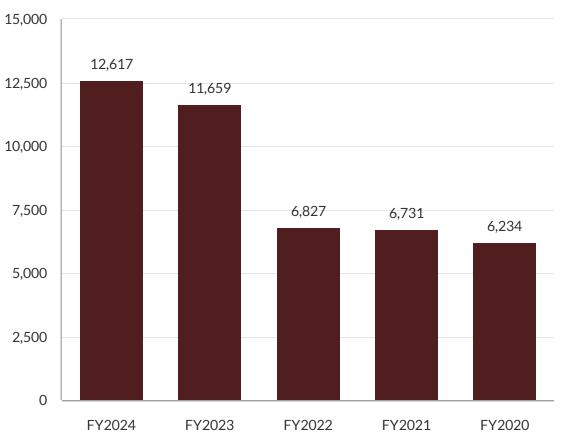
BRiCk - Projects

- C1S Group (selected vendor to serve as Construction Manager at Risk for all projects listed below)
 - Lobby Remodel
 - Desert Aire Replacement
 - HVAC Replacement
 - Indoor Pool Replaster
 - Indoor Pool Sand Filter Replacement
 - Project status:
 - Current- Prepping first equipment package with C1S (Construction Manager at Risk)
 - August 8-Present first equipment package to Park Board

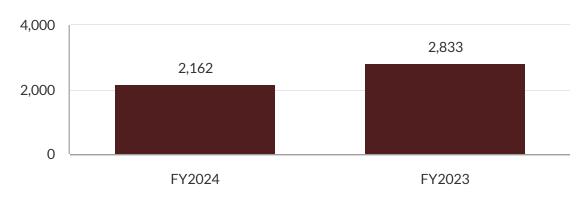
August 19-Present first equipment package to City Council

BRiCk- Memberships and Programs

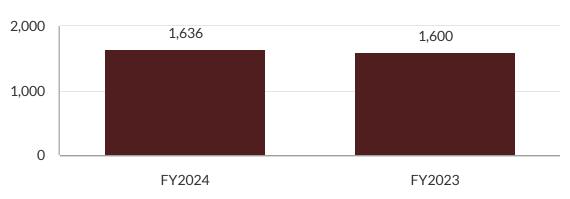
June Memberships



June - Fitness



June - Programs (includes Russell Farm Art Center)

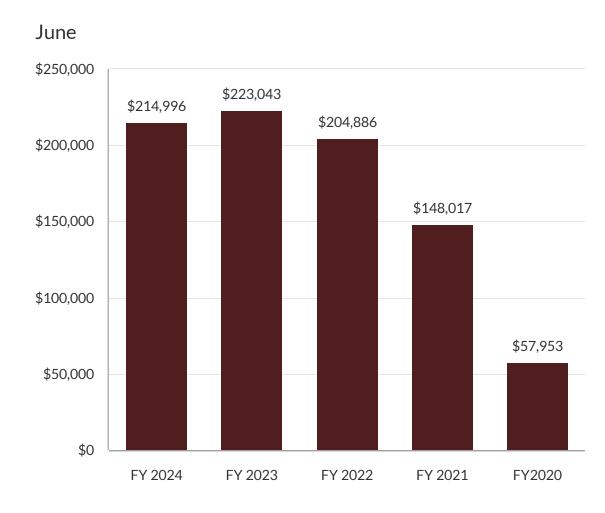




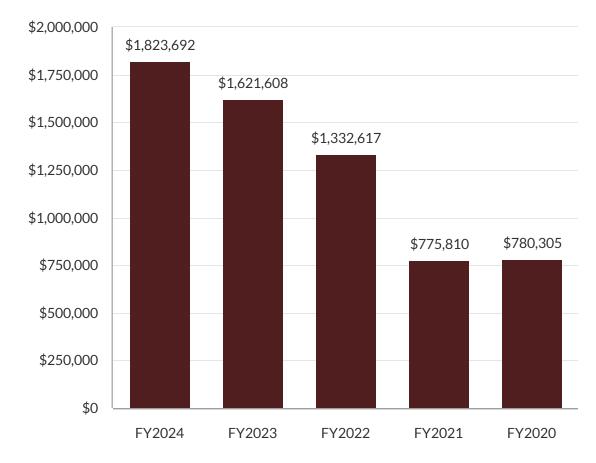
Membership numbers from June 2023 onward now include all individual members of a family membership.

FY 2019-2021 had limited data due to software conversion and accurate reporting data available.

BRiCk-Revenue



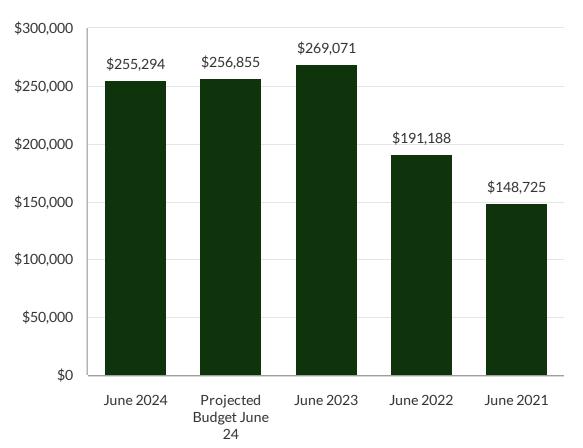
Year to Date (Accruals not included for current FY)





Golf- June Comparisons

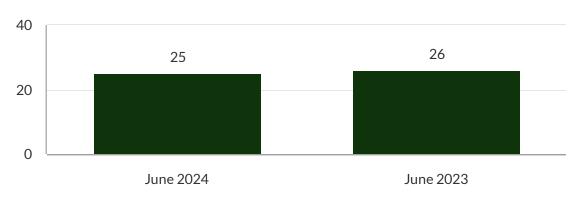
June Revenue



Rounds Played in June

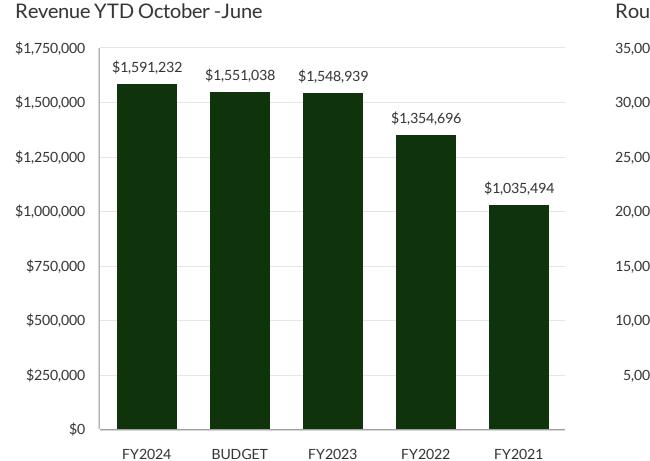


Playable Days * updated criteria with partial days

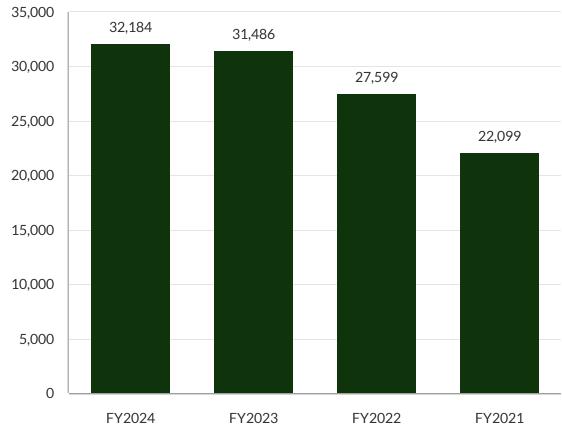




Golf- Year to Date



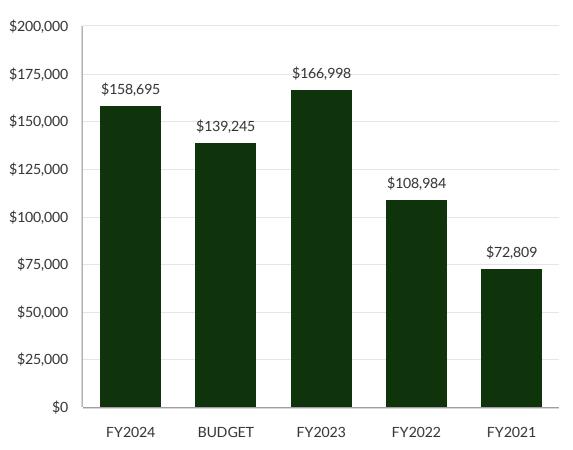
Rounds Played YTD October- June



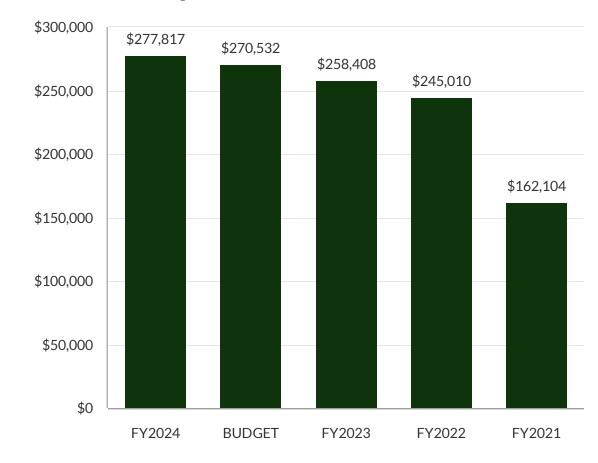


Golf- Pro Shop and FB Revenue Year to Date





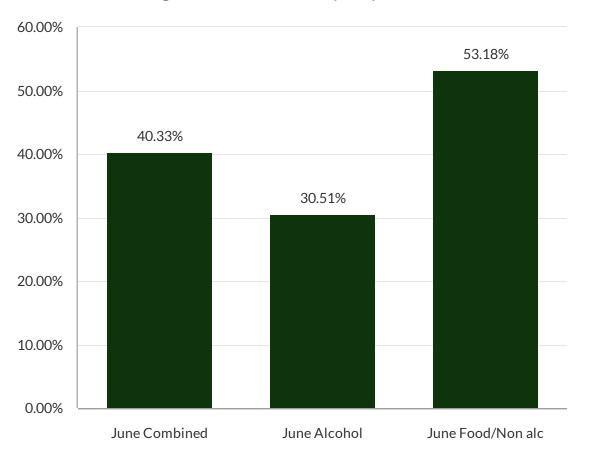
Food and Beverage Revenue YTD October- June



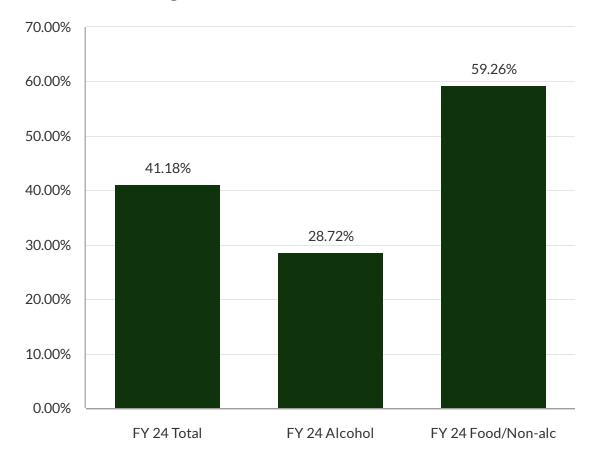


Golf- Food and Beverage Cost of Sales Percentages

Food and Beverage Cost of Sales % by Department



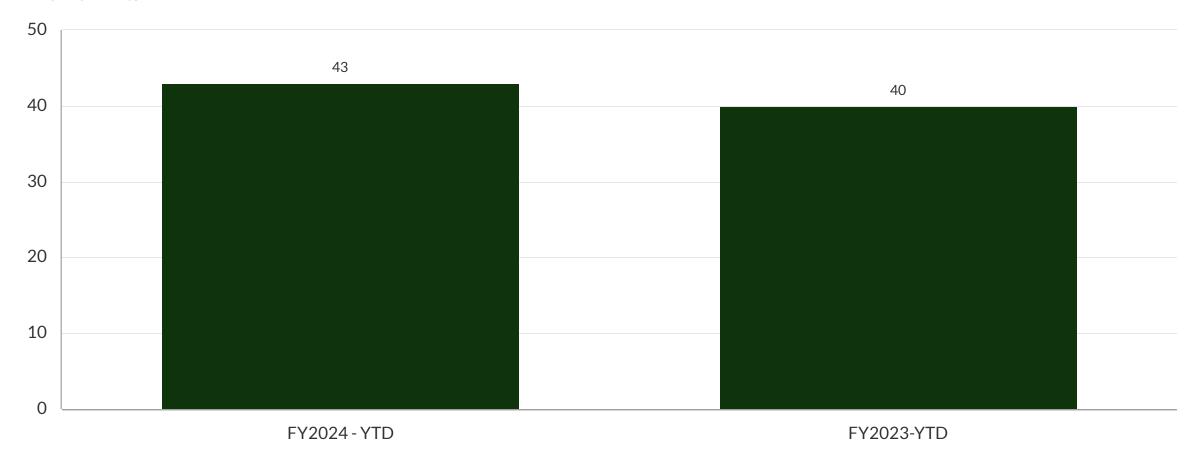
Food and Beverage Cost of Sales % Combined YTD





Golf

Tournaments YTD

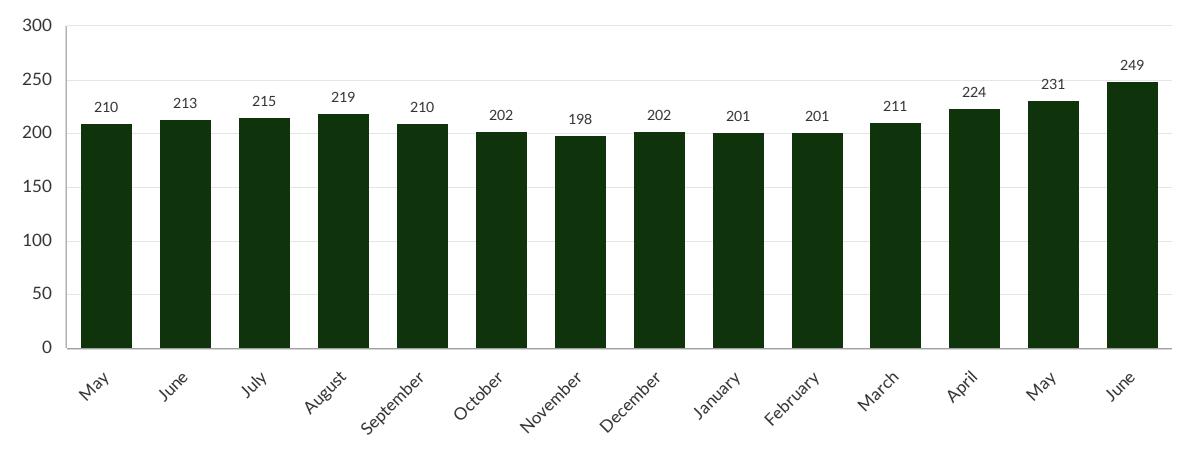




Golf-Memberships

249 Current Members

Players Club







Parks - Capital Project Updates

- Park Monument Signs: Installed sign at Cindy; next phase of sign installations coming within the coming months
- Village Creek Trail: revised 90% plans underway.
 Environmental evaluation for TXDOT in process, estimated to begin construction Spring 2025
- Oak Valley South Trail Connector: Substantially complete (95%) pending final inspection on July 10.
- Cedar Ridge Park: Construction began June 3, 2024 with the completion goal of August 2024. Tentative ribbon cutting date: August 6, 2024



Parks - Capital Project Updates

- Meadowcrest Park: Approved by Park board; Set for Council review and approval July 22
- Chisenhall Synthetic Turf Phase 2: Construction began
 May 28 with the completion goal of late September 2024
- Oak Valley North Restroom: Awarded in January;
 Currently in production; Installation slated for August 2024
- Scott St Trailhead: Design complete; Project currently in bidding process; Park board and Council review and approval slated for August 2024

Parks by the Numbers - June 2024



PLAYGROUND SAFETY

32

INSPECTIONS PERFORMED

MINOR REPAIRS: 4

LITTER ABATEMENT: Parks, Athletic Fields, and ROWs



26,695

Pounds of Litter Removed

Does not include contract litter numbers

IRRIGATION SERVICES

7

Irrigation Systems
Inspected

5

Irrigation repairs made

INTEGRATED PEST MANAGEMENT

36

- Pest control treatments
- Pre-emergent weed applications
- Post-emergent weed applications

GRAFFITI ABATEMENT



2 graffiti incidents: 100% abated within 24 hours of reporting



Parks by the Numbers - June 2024

- WAKEFIELD
- OAK VALLEY NORTH
- ELK RIDGE PARK



Upcoming Temporary Park Closures

Wakefield Park, Oak Valley North Park, and Elk Ridge Park will be temporarily closed for 24 hours for the annual rebinding of the poured-in-place surfacing.

Wakefield Park: July 11
Oak Valley North Park: July 18
Elk Ridge Park: July 25



Acres Mowed in Parks and ROWs

1,467.19

Acres



No Mow Areas: Mowing

☆ Park Maintenance staff will be mowing the cities No Mow Areas the week of July 8. Mowing wildflower areas is an essential part of maintaining a healthy and sustainable wildflower habitat. This practice helps to control invasive species, promote new growth, and ensure a vibrant and diverse wildflower population in the coming seasons.



Feedback?