1 of 5





GUARDIAN® SERIES

Residential & Commercial Standby Generators Air-Cooled Gas Engine

Standby Power Rating

G007077-1 (Aluminum - Bisque) - 20 kW 60 Hz

INCLUDES:

- True Power™ Electrical Technology
- Two-line multilingual digital LCD Evolution™ controller (English/Spanish/French/Portuguese)
- Electronic governor
- System status & maintenance interval LED indicators
- Standard Wi-Fi™ connectivity available on -1 models
- Sound attenuated enclosure
- Flexible fuel line connector
- Natural gas or LP gas operation
- 5 Year limited warranty
- Listed and labeled for installation as close as 18 in (457 mm) to a structure.* *Must be located away from doors, windows, and fresh air intakes and in accordance with local codes.











FEATURES

- INNOVATIVE ENGINE DESIGN & RIGOROUS TESTING are at the heart of Generac's success in providing the most reliable generators possible. Generac's G-Force engine lineup offers added peace of mind and reliability for when it's needed the most. The G-Force series engines are purpose built and designed to handle the rigors of extended run times in high temperatures and extreme operating conditions.
- TRUE POWER™ ELECTRICAL TECHNOLOGY: Superior harmonics and sine wave form produce less than 5% Total Harmonic Distortion for utility quality power. This allows confident operation of sensitive electronic equipment and micro-chip based appliances, such as variable speed HVAC systems.
- **TEST CRITERIA:**
 - PROTOTYPE TESTED SYSTEM TORSIONAL TESTED
- **NEMA MG1-22 EVALUATION** MOTOR STARTING ABILITY
- MOBILE LINK™ CONNECTIVITY: FREE with select Guardian Series Home standby generators, Mobile Link Wi-Fi allows users to monitor the status of the generator from anywhere in the world using a smartphone, tablet, or PC. Easily access information such as the current operating status and maintenance alerts. Users can connect an account to an authorized service dealer for fast, friendly, and proactive service. With Mobile Link, users are taken care of before the next power outage.

- SOLID-STATE, FREQUENCY COMPENSATED VOLTAGE REGULATION: This state-of-the-art power maximizing regulation system is standard on all Generac models. It provides optimized FAST RESPONSE to changing load conditions and MAXI-MUM MOTOR STARTING CAPABILITY by electronically torque-matching the surge loads to the engine. Digital voltage regulation at $\pm 1\%$.
- SINGLE SOURCE SERVICE RESPONSE from Generac's extensive dealer network provides parts and service know-how for the entire unit, from the engine to the smallest electronic component.
- GENERAC TRANSFER SWITCHES: Long life and reliability are synonymous with GENERAC POWER SYSTEMS. One reason for this confidence is that the GENERAC product line is offered with its own transfer systems and controls for total system compatibility.



20 kW

GENERA **Features and Benefits**

Engine

Generac G-Force design Maximizes engine "breathing" for increased fuel efficiency. Plateau honed cylinder walls and plasma moly rings help the engine run cooler, reducing oil consumption and resulting in longer engine life.

Quiet-Test™ Greatly reduces sound output and fuel consumption during bi-weekly exercise.

"Spiny-lok" cast iron cylinder walls Rigid construction and added durability provide long engine life.

Electronic ignition/spark advance These features combine to assure smooth, quick starting every time.

Full pressure lubrication system Pressurized lubrication to all vital bearings means better performance, less maintenance, and longer

engine life. Now featuring up to a 2 year/200 hour oil change interval.

Low oil pressure shutdown system Shutdown protection prevents catastrophic engine damage due to low oil.

High temperature shutdown Prevents damage due to overheating.

Generator

Revolving field Allows for a smaller, light weight unit that operates 25% more efficiently than a revolving armature

Skewed stator Produces a smooth output waveform for compatibility with electronic equipment.

Displaced phase excitation Maximizes motor starting capability.

Automatic voltage regulation Regulating output voltage to $\pm 1\%$ prevents damaging voltage spikes.

UL 2200 listed For your safety.

Evolution™ Controls

AUTO/MANUAL/OFF illuminated buttons Selects the operating mode and provides easy, at-a-glance status indication in any condition.

Two-line multilingual LCD Provides homeowners easily visible logs of history, maintenance, and events up to 50 occurrences.

Sealed, raised buttons Smooth, weather-resistant user interface for programming and operations.

Utility voltage sensing Constantly monitors utility voltage, defaults 132 V dropout, 175 V pick up.

Generator voltage sensing Constantly monitors generator voltage to ensure the cleanest power delivered to the home.

Prevents nuisance start-ups of the engine, adjustable 2–1500 seconds from the factory default setting Utility interrupt delay

of 5 seconds by a qualified dealer.

Engine warm-up Verifies engine is ready to assume the load, setpoint approximately 5 seconds.

Engine cool-down Allows engine to cool prior to shutdown, setpoint approximately 1 minute.

Operates engine to prevent oil seal drying and damage between power outages by running the gener-Programmable exercise

ator for 5 minutes every other week. Also offers a selectable setting for weekly or monthly operation

providing flexibility and potentially lower fuel costs to the owner.

Smart battery charger Delivers charge to the battery only when needed at varying rates depending on outdoor air temperature.

Compatible with lead acid and AGM-style batteries.

Maintains constant 60 Hz frequency. Electronic governor

Unit

Sound attenuated enclosures ensure quiet operation and protection against mother nature, withstand-SAE weather protective enclosure ing winds up to 150 mph (241 km/h). Hinged key locking roof panel for security. Lift-out front for easy

access to all routine maintenance items. Electrostatically applied textured epoxy paint for added du-

rability.

Quiet, critical grade muffler is mounted inside the unit to prevent injuries. Enclosed critical grade muffler

Small, compact, attractive Makes for an easy, eye appealing installation, as close as 18 in (457 mm) away from a structure.

2 of 5



20 kW

Features and Benefits

GENERAC

Installation System

• 14 in (35.6 cm) flexible fuel line connector Listed ANSI Z21.75/CSA 6.27 outdoor appliance connector for the required connection to the gas

supply piping.

Integral sediment trap
 Meets IFGC and NFPA 54 installation requirements.

Connectivity (Wi-Fi equipped models only)

Ability to view generator status
 Monitor the generator with a smartphone, tablet, or computer at any time via the Mobile Link application for complete peace of mind.

Ability to view generator Exercise/Run and Total Hours Review the generator's complete protection profile for exercise hours and total hours.

Ability to view generator maintenance information
 Provides maintenance information for the specific model generator when scheduled maintenance is

due

Monthly report with previous month's activity
 Detailed monthly reports provide historical generator information.

Ability to view generator battery information
 Built in battery diagnostics displaying current state of the battery.

Weather information
 Provides detailed local ambient weather conditions for generator location.

3 of 5



Features and Benefits

à	Ì	ľ	٠	é	à	i	ł	ľ	١	i

20 kW

Model		G007077-1
Rated maximum continuous power capacity (LP)		20,000 Watts*
Rated maximum continuous power capacity (NG)		17,000 Watts*
Rated voltage		208
Rated maximum continuous load current – 208 volts (LP / NG)		69.4 / 59.0
Total harmonic distortion		Less than 5%
Main line circuit breaker		80 amp
Phase		3
Number of rotor poles		2
Rated AC frequency		60 Hz
Power factor		0.8
Battery requirement (not included)		12 volts, Group 26R 540 CCA minimum or Group 35AGM 650 CCA minimum
Unit weight (lb / kg)		466 / 211
Dimensions (L x W x H) in / cm		48 x 25 x 29 / 121.8 x 63.8 x 73.2
Sound output in dB(A) at 23 ft (7 m) with generator operating at normal load**		67
Sound output in dB(A) at 23 ft (7 m) with generator in Quiet-Test™ low-speed exercise mode**		58
Exercise duration		5 min
Engine		
Engine type		GENERAC G-Force 1000 Series
Number of cylinders		2
Displacement		999 cc
Cylinder block		Aluminum w/ cast iron sleeve
Valve arrangement		Overhead valve
Ignition system		Solid-state w/ magneto
Governor system		Electronic
Compression ratio		9.5:1
Starter		12 VDC
Oil capacity including filter		Approx. 1.9 qt / 1.8 L
Operating rpm		3,600
Fuel	consumption	
Natural Gas - ft³/hr (m³/hr)		010 (0.00)
	1/2 Load	219 (6.20)
Liquid Propane - ft ³ /hr (gal/hr) [L/hr]	Full Load	307 (8.69)
Eldara Lobano (Chii (Aahii) [Ehii]	1/2 Load	87 (2.39) [9.03]
	Full Load	130 (3.56) [13.48]
Note: Free place and the stand for full lead. Described for large and to be a standard and the large and the standard and the	- d 0.5. 7 ! t-	0.07 d 74 IDs) for NO dO dO is referred (0.40 0.00 IDs) for ID ass

Note: Fuel pipe must be sized for full load. Required fuel pressure to generator fuel inlet at all load ranges - 3.5–7 in water column (0.87–1.74 kPa) for NG, 10–12 in water column (2.49–2.99 kPa) for LP gas. For BTU content, multiply ft³/hr x 2500 (LP) or ft³/hr x 1000 (NG). For Megajoule content, multiply m³/hr x 93.15 (LP) or m³/hr x 37.26 (NG).

Controls

Two-line plain text multilingual LCD	Simple user interface for ease of operation.
Mode buttons: AUTO	Automatic start on utility failure. 7 day exerciser.
MANUAL	Start with starter control, unit stays on. If utility fails, transfer to load takes place.
OFF	Stops unit. Power is removed. Control and charger still operate.
Ready to Run/Maintenance messages	Standard
Engine Run Hours indication	Standard
Programmable start delay between 2–1500 seconds	Standard (programmable by dealer only)
Utility Voltage Loss/Return to Utility adjustable (brownout setting)	From 121-148 V/175-187 V
Future Set Capable Exerciser/Exercise Set Error warning	Standard
Run/Alarm/Maintenance logs	50 events each
Engine start sequence	Cyclic cranking: 16 sec on, 7 rest (90 sec maximum duration).
Starter lock-out	Starter cannot re-engage until 5 sec after engine has stopped.
Smart Battery Charger	Standard
Charger Fault/Missing AC warning	Standard
Low Battery/Battery Problem Protection and Battery Condition indication	Standard
Automatic voltage regulation with over and under voltage protection	Standard
Under-Frequency/Overload/Stepper Overcurrent protection	Standard
Safety Fused/Fuse Problem protection	Standard
Automatic Low Oil Pressure/High Oil Temperature Shutdown	Standard
Overcrank/Overspeed (@ 72 Hz)/rpm Sense Loss Shutdown	Standard
High Engine Temperature Shutdown	Standard
Internal Fault/Incorrect Wiring protection	Standard
Common external fault capability	Standard
Field upgradable firmware	Standard

* Maximum kilovolt amps and current are subject to and limited by such factors as fuel BTU/megajoule content, ambient temperature, altitude, engine power and condition, etc. Maximum power decreases approximately 3.5% for each 1,000 ft (304.8 m) above sea level; and also will decrease approximately 1% for each 10°F (6°C) above 60°F (16°C).

**Sound levels are taken from the front of the generator. Sound levels taken from other sides of the generator may be higher depending on installation parameters.


5 of 5

Available Accessories

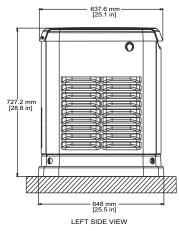
GENERAC®

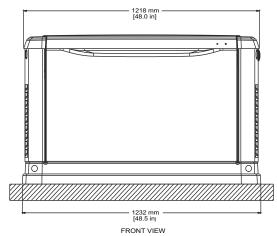
Model #	Product	Description
G005819-0	26R Wet Cell Battery	Every standby generator requires a battery to start the system. Generac offers the recommended 26R wet cell battery for use with all air-cooled standby product.
G007101-0	Battery Pad Warmer	The pad warmer rests under the battery. Recommended for use if the temperature regularly falls below 0 °F (-18 °C). (Not necessary for use with AGM-style batteries).
G007102-0	Oil Warmer	Oil warmer slips directly over the oil filter. Recommended for use if the temperature regularly falls below 0 $^{\circ}$ F (-18 $^{\circ}$ C).
G007103-1	Breather Warmer	The breather warmer is for use in extreme cold weather applications. For use with Evolution controllers only in climates where heavy icing occurs.
G007027-0 - Bisque	Fascia Base Wrap Kit	The fascia base wrap snaps together around the bottom of the new air-cooled generators. This offers a sleek, contoured appearance as well as offering protection from rodents and insects by covering the lifting holes located in the base.
G005703-0 - Bisque	Touch-Up Paint Kit	If the generator enclosure is scratched or damaged, it is important to touch-up the paint to protect from future corrosion. The touch-up paint kit includes the necessary paint to correctly maintain or touch up a generator enclosure.
G006485-0	Scheduled Maintenance Kit	Generac's scheduled maintenance kit provides all the items necessary to perform complete routine maintenance on a Generac automatic standby generator (oil not included).
G007009-0	LTE LP Tank Fuel Level Monitor	The LTE enabled LP tank fuel level monitor provides constant monitoring of the connected LP fuel tank. Monitoring the LP tank's fuel level is an important step in verifying the generator is ready to run during an unexpected power failure. Status alerts are available through a free application to notify users when the LP tank is in need of a refill.
G007169-0	Mobile Link [®] 4G LTE Cellular Accessory	The Mobile Link 4G LTE Cellular Accessory allows users to monitor the status of the generator from anywhere in the world, using a smart phone, tablet, or PC. Easily access information such as the current operating status and maintenance alerts. Users can connect an account with an authorized service dealer for fast, friendly, and proactive service. With Mobile Link, users are taken care of before the next power outage.
G007220-0 - Bisque	Base Plug Kit	Base plugs snap into the lifting holes on the base of air-cooled home standby generators. This offers a sleek, contoured appearance, as well as offers protection from rodents and insects by covering the lifting holes located in the base. Kit contains four plugs, sufficient for use on a single air-cooled home standby generator.

Dimensions & UPCs



20 kW





Dimensions shown are approximate. See installation manual for exact dimensions. DO NOT USE THESE DIMENSIONS FOR INSTALLATION PURPOSES.

