ATTACHMENT 6



FRONT ELEVATION

REMOVE PAINT WHERE SURFACE DETERIORATION, PREPARE FOR REPAINTING


PAINT ALL WOOD IN MATCHING COLOR, WHITE SIDING, BLACK WINDOWS, DOORS TO BE BLACK


PEST MANAGEMENT PLAN HAS BEEN IMPLEMENTED

REPAIR PAMAGED WOOD COMPONENTS IN PLACE WHERE POSSIBLE. REPLACE IN KIND, EXTENSIVELY DETERIORATED OR MISSING BOARDS. MATCH THE OLD IN MATERIAL, DESIGN, SCALE AND FINISH


CLEAN AND REPAIR EXISTING WINDOWS AND CASING. PROTECT AND RETAIN HISTORIC GLASS


REPLACE FRONT STEPS











CHIMNEY

and the second se				The second s		
0	REVISIO	DATE: PARTNE PROJ. M DRAWN CHECKE OFFICE: PROJECT	Renovations for the Outbuildings of:	02252	SEAL	
ool	N: DATI	NGR.: BY: DBY:	Kay Stanley &			ROUPSDESIGN
	6	06.1 RM JAV JAV RM HHI I-110	Curt Seymour			ARCHITECTURE & INTERIORS
	BY:	c c	127 Bridge Street Blufftpu: S.C.			
						1000 Main Succi, minut reau Manu, SC 29920 (843) 689-9060 - Group3Designs.net

C 2016 GROUP

Right Side - Facing 123 Bridge Street

ATTACHMENT 6

AT

ATTACHMENT 6 ATRACHMENT 6

Right Side - Facing 123 Bridge Street

ATTACHMENT 6 ATTACHMENT 6

Front - Facing May River/ Main House

SOLOTIONS 800-682-1023

Left Side - Facing Barn

FACHME T 6

A

Left Side - Facing Barn

FACHMENT 6

A

ATTACHMENT 6

